UNITED STATES SECURITIES AND EXCHANGE COMMISSION Washington, D.C. 20549

FORM 20-F

(Mark One)

REGISTRATION STATEMENT PURSUANT TO SECTION 12(b) OR (g) OF THE SECURITIES EXCHANGE ACT OF 1934 OR ANNUAL REPORT PURSUANT TO SECTION 13 OR 15(d) OF THE SECURITIES EXCHANGE ACT OF 1934 \mathbf{X} For the fiscal year ended March 31, 2021 OR TRANSITION REPORT PURSUANT TO SECTION 13 OR 15(d) OF THE SECURITIES EXCHANGE ACT OF 1934 OR SHELL COMPANY REPORT PURSUANT TO SECTION 13 OR 15(d) OF THE SECURITIES EXCHANGE ACT OF 1934 Date of event requiring this shell company report For the transition period from to Commission file number 001-33098 Kabushiki Kaisha Mizuho Financial Group (Exact name of Registrant as specified in its charter) Mizuho Financial Group, Inc. (Translation of Registrant's name into English) Japan (Jurisdiction of incorporation or organization) 1-5-5 Otemachi Chiyoda-ku, Tokyo 100-8176 Japan (Address of principal executive offices) Tomomichi Fujita, +81-3-5224-1111, +81-3-5224-1059, address is same as above (Name, Telephone, Facsimile number and Address of Company Contact Person) Securities registered or to be registered pursuant to Section12(b) of the Act. Title of each class Trading Symbols Name of each exchange on which registered American depositary shares, each of which MFG The New York Stock Exchange represents two shares of common stock Common Stock, without par value* Securities registered or to be registered pursuant to Section12(g) of the Act. None (Title of Class) Securities for which there is a reporting obligation pursuant to Section15(d) of the Act: None (Title of Class) Indicate the number of outstanding shares of each of the issuer's classes of capital or common stock as of the close of the period covered by the annual report. At March 31, 2021, the following shares of capital stock were issued: 2,539,249,894 shares of common stock (including 552,914 shares of common stock held by the registrant as treasury stock). Indicate by check mark if the registrant is a well-known seasoned issuer, as defined in Rule 405 of the Securities Act. Yes 🖂 No 🗌 If this report is an annual or transition report, indicate by check mark if the registrant is not required to file reports pursuant to Section 13 or 15(d) of the Securities Exchange Act of 1934 Yes 🗌 No 🖂 Note—Checking the box above will not relieve any registrant required to file reports pursuant to Section 13 or 15(d) of the Securities Exchange Act of 1934 from their obligations under those Sections. Indicate by check mark whether the registrant (1) has filed all reports required to be filed by Section 13 or 15(d) of the Securities Exchange Act of 1934 during the preceding 12 months (or for such shorter period that the registrant was required to file such reports), and (2) has been subject to such filing requirements for the past 90 days. Yes 🛛 No 🗌 Indicate by check mark whether the registrant has submitted electronically every Interactive Data File required to be submitted pursuant to Rule 405 of Regulation S-T (\$232.405 of this chapter) during the preceding 12 months (or for such shorter period that the registrant was required to submit such files). Yes 🖂 No 🗌 Indicate by check mark whether the registrant is a large accelerated filer, an accelerated filer, a non-accelerated filer, or an emerging growth company. See definition of "large accelerated filer," and "emerging growth company" in Rule 12b-2 of the Exchange Act.
Large accelerated filer Accelerated filer Non-accelerated filer Emerging growth company Image Accelerated filer Exchange Act. If an energing growth company that prepares its financial statements in accordance with U.S. GAAP, indicate by check mark if the registrant has elected not to use the extended transition period for complying with any new or revised financial accounting standards† provided pursuant to Section13(a) of the Exchange Act. The term "new or revised financial accounting standard" refers to any update issued by the Financial Accounting Standards Board to its Accounting Standards Codification after April 5, 2012 Indicate by check mark whether the registrant has filed a report on and attestation to its management's assessment of the effectiveness of its internal control over financial reporting under Section 404(b) of the Sarbanes-Oxley Act (15 U.S.C. 7262(b)) by the registered public accounting firm that prepared or issued its audit report. Indicate by check mark which basis of accounting the registrant has used to prepare the financial statements included in this filing: International Financial Reporting Standards as issued by the International Accounting Standards Board U.S.GAAP Other If "Other" has been checked in response to the previous question, indicate by check mark which financial statement item the registrant has elected to follow. Item 17 🗌 Item 18 🗌 If this is an annual report, indicate by check mark whether the registrant is a shell company (as defined in Rule 12b-2 of the Exchange Act). Yes 🗌 No 🖂 (APPLICABLE ONLY TO ISSUERS INVOLVED IN BANKRUPTCY PROCEEDINGS DURING THE PAST FIVE YEARS) Indicate by check mark whether the registrant has filed all documents and reports required to be filed by Section 12, 13 or 15(d) of the Securities Exchange Act of 1934 subsequent to the distribution of securities under a plan confirmed by a court. Yes 🗌 No 🗌 Not for trading, but only in connection with the registration and listing of the ADSs.

MIZUHO FINANCIAL GROUP, INC.

ANNUAL REPORT ON FORM 20-F

Table of Contents

			Page
Presentatior	n of Fina	ancial and Other Information	3
Forward-Lo			3
ITEM 1.	Identi	ity of Directors, Senior Management and Advisers	5
ITEM 2.		Statistics and Expected Timetable	5
ITEM 3.		nformation	6
	3.Á.	Selected Financial Data	6
	3.B.	Capitalization and Indebtedness	10
	3.C.	Reasons for the Offer and Use of Proceeds	10
	3.D.	Risk Factors	10
ITEM 4.	Inform	nation on the Company	24
	4.A.	History and Development of the Company	24
	4.B.	Business Overview	26
	4.C.	Organizational Structure	56
	4.D.	Property, Plant and Equipment	58
ITEM 4A.		solved Staff Comments	58
ITEM 5.		ating and Financial Review and Prospects	59
ITEM 6.	-	tors, Senior Management and Employees	108
112010	6.A.	Directors and Senior Management	108
	6.B.	Compensation	112
	6.C.	Board Practices	120
	6.D.	Employees	125
	6.E.	Share Ownership	126
ITEM 7.		r Shareholders and Related Party Transactions	120
112017.	7.A.	Major Shareholders	127
	7.B.	Related Party Transactions	127
	7.C.	Interests of Experts and Counsel	127
ITEM 8.		cial Information	128
IILIVI 0.	8.A.	Consolidated Statements and Other Financial Information	128
	8.B.	Significant Changes	120
ITEM 9.		Offer and Listing	129
11 Eavi 9.	9.A.	Listing Details	129
	9.A. 9.B.	Plan of Distribution	129
	9.D. 9.C.	Markets	129
	9.C. 9.D.	Selling Shareholders	129
	9.D. 9.E.	Dilution	129
	9.E. 9.F.		129
ITEM 10.		Expenses of the Issue	129
11 EWI 10.	10.A.		129
		1	
	10.B.		129
	10.C.		142
	10.D.	e	142
	10.E.		146
	10.F.	Dividends and Paying Agents	152
	10.G.		152
	10.H.	1 2	152
	10.I.	Subsidiary Information	152

T.		Page
ITEM 11.	Quantitative and Qualitative Disclosures about Credit, Market and Other Risk	153
ITEM 12.	Description of Securities Other than Equity Securities	171
	12.A. Debt Securities	171
	12.B. Warrants and Rights	171
	12.C. Other Securities	171
	12.D. American Depositary Shares	172
ITEM 13.	Defaults, Dividend Arrearages and Delinquencies	173
ITEM 14.	Material Modifications to the Rights of Security Holders and Use of Proceeds	173
ITEM 15.	Controls and Procedures	173
ITEM 16A.	Audit Committee Financial Expert	174
ITEM 16B.	Code of Ethics	174
ITEM 16C.	Principal Accountant Fees and Services	174
ITEM 16D.	Exemptions from the Listing Standards for Audit Committees	175
ITEM 16E.	Purchase of Equity Securities by the Issuer and Affiliated Purchasers	175
ITEM 16F.	Change in Registrant's Certifying Accountant	176
ITEM 16G.	Corporate Governance	176
ITEM 16H.	Mine Safety Disclosure	177
ITEM 17.	Financial Statements	178
ITEM 18.	Financial Statements	178
ITEM 19.	Exhibits	178
Selected Stat	istical Data	A-1
Index to Con	solidated Financial Statements	F-1

PRESENTATION OF FINANCIAL AND OTHER INFORMATION

In this annual report, the terms "Mizuho Financial Group," the "Mizuho group," "we," "us" and "our" generally refer to Mizuho Financial Group, Inc. and its consolidated subsidiaries, but from time to time as appropriate to the context, those terms refer to Mizuho Financial Group, Inc. as an individual legal entity. Furthermore, unless the context indicates otherwise, these references are intended to refer to us as if we had been in existence in our current form for all periods referred to herein.

On July 1, 2013, a merger between the former Mizuho Bank, Ltd. and the former Mizuho Corporate Bank, Ltd. came into effect with the former Mizuho Corporate Bank as the surviving entity, which was renamed Mizuho Bank upon the merger. In this annual report, "Mizuho Bank" refers to the post-merger entity, while the "former Mizuho Bank" and the "former Mizuho Corporate Bank" refer to pre-merger Mizuho Bank and pre-merger Mizuho Corporate Bank, respectively.

In this annual report, "our principal banking subsidiaries" refer to Mizuho Bank and Mizuho Trust & Banking Co., Ltd.

In this annual report, references to "U.S. dollars," "dollars" and "\$" refer to the lawful currency of the United States and those to "yen" and "\$" refer to the lawful currency of Japan.

In this annual report, yen figures and percentages have been rounded to the figures shown. However, in some cases, figures presented in tables have been adjusted to match the sum of the figures with the total amount, and such figures may also be referred to in the related text. In addition, yen figures and percentages in "Item 3.A. Key Information—Selected Financial Data—Japanese GAAP Selected Consolidated Financial Information" and others that are specified have been truncated to the figures shown.

Our fiscal year end is March 31. References to years not specified as being fiscal years are to calendar years.

Unless otherwise specified, for purposes of this annual report, we have presented our financial information in accordance with accounting principles generally accepted in the United States, or U.S. GAAP. Unless otherwise stated or the context otherwise requires, all amounts in our financial statements are expressed in yen.

We usually hold the ordinary general meeting of shareholders of Mizuho Financial Group in June of each year in Chiyoda-ku, Tokyo.

FORWARD-LOOKING STATEMENTS

We may from time to time make written or oral forward-looking statements. Written forward-looking statements may appear in documents filed with the Securities and Exchange Commission, including this annual report, and other reports to shareholders and other communications.

The U.S. Private Securities Litigation Reform Act of 1995 provides a "safe harbor" for forward-looking information to encourage companies to provide prospective information about themselves. We rely on this safe harbor in making these forward-looking statements.

This annual report contains forward-looking statements regarding the intent, belief, current expectations and targets of our management with respect to our financial condition and future results of operations. In many cases, but not all, we use such words as "aim," "anticipate," "believe," "endeavor," "estimate," "expect," "intend," "may," "plan," "probability," "project," "risk," "seek," "should," "strive," "target" and similar expressions in relation to us or our management to identify forward-looking statements. You can also identify forward-looking statements by discussions of strategy, plans or intentions. These statements reflect our current views with respect

to future events and are subject to risks, uncertainties and assumptions. Should one or more of these risks or uncertainties materialize, or should underlying assumptions prove incorrect, our actual results may vary materially from those we currently anticipate. Potential risks and uncertainties include, without limitation, the following:

- the development and impact of the novel coronavirus;
- increase in allowance for credit losses on loans and incurrence of significant credit-related costs;
- declines in the value of our securities portfolio, including as a result of the declines in stock markets and the impact of the dislocation in the global financial markets;
- changes in interest rates;
- foreign exchange rate fluctuations;
- decrease in the market liquidity of our assets;
- revised assumptions or other changes related to our pension plans;
- a decline in our deferred tax assets;
- the effect of financial transactions entered into for hedging and other similar purposes;
- failure to maintain required capital adequacy ratio levels;
- downgrades in our credit ratings;
- our ability to avoid reputational harm;
- our ability to implement our Five-Year Business Plan and other strategic initiatives and measures effectively;
- the effectiveness of our operation, legal and other risk management policies;
- the effect of changes in general economic conditions in Japan and elsewhere;
- problems related to our information technology systems and cyber attacks;
- amendments and other changes to the laws and regulations that are applicable to us; and
- the effect of climate change.

Our forward-looking statements are not guarantees of future performance and involve risks and uncertainties. Actual results may differ from those in the forward-looking statements as a result of various factors. We identify in this annual report in "Item 3.D. Key Information—Risk Factors," "Item 4.B. Information on the Company—Business Overview," "Item 5. Operating and Financial Review and Prospects" and elsewhere, some, but not necessarily all, of the important factors that could cause these differences.

We do not intend to update our forward-looking statements. We are under no obligation, and disclaim any obligation, to update or alter our forward-looking statements, whether as a result of new information, future events or otherwise.

PART I

ITEM 1. IDENTITY OF DIRECTORS, SENIOR MANAGEMENT AND ADVISERS Not applicable.

ITEM 2. OFFER STATISTICS AND EXPECTED TIMETABLE

Not applicable.

ITEM 3. KEY INFORMATION

3.A. Selected Financial Data

The following tables set forth our selected consolidated financial data.

The first table below sets forth selected consolidated financial data of Mizuho Financial Group as of and for the fiscal years ended March 31, 2017, 2018, 2019, 2020 and 2021 derived from the audited consolidated financial statements of Mizuho Financial Group prepared in accordance with U.S. GAAP.

The second table below sets forth selected consolidated financial data of Mizuho Financial Group as of and for the fiscal years ended March 31, 2017, 2018, 2019, 2020 and 2021 derived from Mizuho Financial Group's consolidated financial statements prepared in accordance with accounting principles generally accepted in Japan, or Japanese GAAP.

The consolidated financial statements of Mizuho Financial Group as of and for the fiscal years ended March 31, 2017, 2018, 2019, 2020 and 2021 prepared in accordance with U.S. GAAP have been audited in accordance with the standards of the Public Company Accounting Oversight Board (United States) by Ernst & Young ShinNihon LLC, an independent registered public accounting firm.

You should read the U.S. GAAP selected consolidated financial information presented below together with the information included in "Item 5. Operating and Financial Review and Prospects" and the audited consolidated financial statements, including the notes thereto, included in this annual report. The information presented below is qualified in its entirety by reference to that information.

U.S. GAAP Selected Consolidated Financial Information

	As of and for the fiscal years ended March 31,									
		2017		2018		2019		2020		2021
	(in	millions of y	en, e	except per sha	re d	ata, share num	ber	information a	ind j	percentages)
Statement of income data: Interest and dividend income Interest expense	¥	1,509,030 601,712	¥	1,761,886 889,936	¥	2,207,443 1,313,476	¥	2,151,172 1,271,381	¥	1,456,556 467,939
Net interest income Provision (credit) for credit		907,318		871,950		893,967		879,791		988,617
losses		37,668		(126,362)		32,459		156,200		112,776
Net interest income after provision (credit) for credit losses Noninterest income Noninterest expenses		869,650 1,368,032 1,757,307		998,312 1,604,663 1,763,677		861,508 1,222,371 1,998,819		723,591 1,307,740 1,877,841		875,841 2,041,320 1,888,397
Income before income tax		1,757,507		1,705,077		1,770,017		1,077,011		1,000,007
expense		480,375 91,244	_	839,298 237,604		85,060 9,335		153,490 47,175		1,028,764 210,716
Net income Less: Net income (loss) attributable to noncontrolling interests		389,131 26,691		601,694 24,086		(8,746)		106,315 (43,880))	818,048 236,283
Net income attributable to	¥	362,440	¥	577,608	¥	84,471		150,195		581,765
Net income attributable to common shareholders Amounts per share ⁽¹⁾ : Basic earnings per common	¥	362,440	_	577,608	_	84,471	_	150,195	_	581,765
share—net income attributable to common shareholders	¥	143.34	¥	227.71	¥	33.31	¥	59.19	¥	229.27
attributable to common shareholders Number of shares used to calculate basic earnings per	¥	142.80	¥	227.64	¥	33.30	¥	59.19	¥	229.26
common share (in thousands) Number of shares used to calculate diluted earnings per		2,528,590		2,536,635		2,536,238		2,537,368		2,537,513
common share (in thousands) Cash dividends per share ⁽²⁾⁽³⁾ :		2,538,030		2,537,393		2,536,690		2,537,526		2,537,602
Common stock	¥ \$	75.00 0.67		75.00 0.71		75.00 0.68		75.00 0.70		75.00 0.68

	As of and for the fiscal years ended March 31,						
	2017	2018	2019	2020	2021		
	(in millions of y	en, except per shar	re data, share nun	ber information a	nd percentages)		
Balance sheet data:							
Total assets	¥200,456,304	¥204,255,642	¥197,611,195	¥211,218,760	¥221,651,474		
Loans, net of allowance	81,804,233	83,204,742	82,492,742	87,087,233	87,930,018		
Total liabilities	191,684,247	194,751,942	188,109,702	202,043,136	211,963,317		
Deposits	131,184,953	136,884,006	138,296,916	144,948,667	151,010,604		
Long-term debt	14,529,414	12,955,230	11,529,400	10,346,152	11,706,471		
Common stock	5,826,149	5,826,383	5,829,657	5,827,500	5,826,863		
Total MHFG shareholders'							
equity	8,261,357	8,868,421	8,726,519	8,512,365	9,105,238		
Other financial data:							
Return on equity and assets:							
Net income attributable to							
common shareholders as a							
percentage of total average							
assets	0.189	% 0.289	% 0.049	% 0.079	% 0.26%		
Net income attributable to							
common shareholders as a							
percentage of average MHFG							
shareholders' equity	5.259	% 8.269	% 1.119	% 1.959	% 7.50%		
Dividends per common share as							
a percentage of basic earnings							
per common share	52.329	% 32.949	% 225.169	% 126.719	% 32.71%		
Average MHFG shareholders'							
equity as a percentage of total							
average assets	3.389	% 3.359	% 3.719	% 3.819	% 3.43%		
Net interest income as a	5.50		5.71	5.01	0 0.1070		
percentage of total average							
interest-earning assets	0.514	<i>w</i> 0.479	% 0.489	% 0.489	% 0.48%		
	0.51	0.77	0.70	0.70	0.4070		

Notes:

- (1) Mizuho Financial Group adopted the share consolidation of the shares of common stock on the basis of one post-consolidation share per ten pre-consolidation shares effective as of October 1, 2020. For purposes of the amounts per share, we have assumed the effective date of the share consolidation to be April 1, 2016. For more information on the share consolidation, see "Item 10.B. Memorandum and Articles of Association—Common Stock—Share Consolidation." In addition, certain other comparative amounts for the prior period have been reclassified in order to conform to the current period's presentation.
- (2) Yen amounts are expressed in U.S. dollars at the rate of ¥111.41= \$1.00, ¥106.20= \$1.00, ¥110.68= \$1.00, ¥107.53= \$1.00 and ¥110.61= \$1.00 for the fiscal years ended March 31, 2017, 2018, 2019, 2020 and 2021, respectively. These rates are the noon buying rates on the respective fiscal year-end dates in New York City for cable transfers in yen as certified for customs purposes by the Federal Reserve Bank of New York.
- (3) Figures represent cash dividends per share with respect to the applicable fiscal year. Dividends with respect to a fiscal year include year-end dividends and interim dividends. Declaration and payment of dividends are conducted during the immediately following fiscal year, in the case of year-end dividends, or immediately following interim period, in the case of interim dividends.

Japanese GAAP Selected Consolidated Financial Information

	As of and for the fiscal years ended March 31,						
	2017	2021					
	(ir	millions of yen, o	except per share da	ata and percentage	es)		
Statement of income data:	X 1 445 555	V 1 (00 054	N 2.056 207	V 0.014.440	V 1 222 500		
Interest income Interest expense	¥ 1,445,555 577,737	¥ 1,622,354 814,988	¥ 2,056,327 1,293,846	¥ 2,014,440 1,280,897	¥ 1,333,509 427,826		
Net interest income	867,818	807,366	762,480	733,542	905,683		
Fiduciary income	50,627	55,400		58,565	55,160		
income	603,542	614,349	610,427	619,243	687,147		
Net trading income	325,332	275,786		391,299	388,130		
Net other operating income General and administrative	245,419	162,454	87,306	259,567	162,571		
expenses	1,467,221	1,488,973	1,430,850	1,378,398	1,414,608		
Other income	438,042	565,683	447,300	318,438	380,978		
Other expenses	279,368	192,113	712,927	383,542	512,900		
Income before income taxes Income taxes:	784,193	799,953	116,259	618,717	652,163		
Current ⁽¹⁾	196,535	190,158	161,376	150,088	165,688		
Deferred	(58,800)	,			9,099		
Profit	646,457	608,326	118,762	457,221	477,375		
Profit attributable to non-	,	,	- ,	/			
controlling interests	42,913	31,778	22,196	8,652	6,355		
Profit attributable to owners of							
parent	¥ 603,544	¥ 576,547	¥ 96,566	¥ 448,568	¥ 471,020		
Net income per share ⁽²⁾ :							
Basic	¥ 238.68	¥ 227.28	¥ 38.07	¥ 176.87	¥ 185.75		
Diluted	237.80	227.22	38.06	176.86	185.75		
Balance sheet data:							
Total assets	¥200,508,610	¥205,028,300	¥200,792,226	¥214,659,077	¥225,586,211		
Loans and bills discounted ⁽³⁾	78,337,793	79,421,473	78,456,935	83,468,185	83,704,675		
Securities	32,353,158	34,183,033	29,774,489	34,907,234	43,697,262		
Deposits ⁽⁴⁾	130,676,494	136,463,824	137,649,596	144,472,235	150,504,978		
Net assets	9,273,361	9,821,246	9,194,038	8,663,847	9,362,207		
Risk-adjusted capital data							
(Basel III) ⁽⁵⁾ :							
Common Equity Tier 1							
capital		, ,		, ,			
Tier 1 capital	8,211,522	9,192,244	9,232,160	9,024,404	9,701,931		
Total capital	10,050,953	10,860,440		10,722,278	11,385,395		
Risk-weighted assets Common Equity Tier 1 capital	61,717,158	59,528,983	57,899,567	62,141,217	67,481,983		
ratio	11.349						
Tier 1 capital ratioTotal capital ratio	13.30 16.28	15.44 18.24	15.94 18.85	14.52 17.25	14.37 16.87		

Notes:

(1) Includes refund of income taxes.

- (2) Mizuho Financial Group adopted the share consolidation of the shares of common stock on the basis of one post-consolidation share per ten pre-consolidation shares effective as of October 1, 2020. For purposes of the net income per share, we have assumed the effective date of the share consolidation to be April 1, 2016. For more information on the share consolidation, see "Item 10.B. Memorandum and Articles of Association—Common Stock—Share Consolidation."
- (3) Bills discounted refer to a form of financing in Japan under which promissory notes obtained by corporations through their regular business activities are purchased by banks prior to their payment dates at a discount based on prevailing interest rates.
- (4) Includes negotiable certificates of deposit.
- (5) Risk-adjusted capital data are calculated on a Basel III basis. We utilize the advanced internal ratings-based approach (the "AIRB approach") for the calculation of risk-weighted assets associated with credit risk and the advanced measurement approach (the "AMA") for the calculation of operational risk. For more details on capital adequacy requirements set by the Bank for International Settlements ("BIS"), and the guideline implemented by the Financial Services Agency in compliance thereto, see "Item 5. Operating and Financial Review and Prospects—Capital Adequacy."

There are certain differences between U.S. GAAP and Japanese GAAP. The differences between U.S. GAAP and Japanese GAAP applicable to us primarily relate to the accounting for derivative financial instruments and hedging activities, investments, loans, allowances for loan losses and off-balance-sheet instruments, premises and equipment, land revaluation, business combinations, pension liabilities, consolidation of variable interest entities, deferred taxes and foreign currency translation. See "Item 5. Operating and Financial Review and Prospects—Reconciliation with Japanese GAAP."

3.B. Capitalization and Indebtedness

Not applicable.

3.C. Reasons for the Offer and Use of Proceeds

Not applicable.

3.D. Risk Factors

Investing in our securities involves a high degree of risk. You should carefully consider the risks described below as well as the other information in this annual report, including our consolidated financial statements and related notes, "Item 5. Operating and Financial Review and Prospects," "Item 11. Quantitative and Qualitative Disclosures about Credit, Market and Other Risk" and "Selected Statistical Data."

Our business, financial condition and operating results could be materially adversely affected by any of the factors discussed below. The trading price of our securities could decline due to any of these factors. This annual report also contains forward-looking statements that involve risks and uncertainties. Our actual results could differ materially from those anticipated in these forward-looking statements as a result of various factors, including the risks faced by us described below and elsewhere in this annual report. See "Forward-Looking Statements."

Risks Relating to Our Business

The recent outbreak of the novel coronavirus could have a significant negative impact on our business, results of operations and financial condition.

Due to a strain of a virus called SARS-CoV-2 (severe acute respiratory syndrome coronavirus 2), or coronavirus, which causes coronavirus disease, or COVID-19, the global economy, including that of Japan, is

under severe pressure and many business fields have been widely and adversely affected. Financial and monetary easing measures taken by governments and central banks have been preventing severe liquidity crises in the global financial system to date, and financial markets have been gradually returning to stability. However, currently an increasing number of new variants of the coronavirus has led to surges of infections in some regions, with infections from some of these variants being observed in Japan, causing new rounds of restrictions on economic activities. While the some countries have been successful in administering vaccinations to the general public, other countries including Japan are experiencing delays in doing so. With the continued impact from the novel coronavirus, it is expected that it would take time for the global economy to recover. Moreover, high volatility in financial markets is expected to continue. As a result, we may incur significantly increased credit-related costs, increased valuation losses and impairment of our assets, and our liquidity could also decline. As a result of any of the foregoing, our business, financial condition and results of operations may be materially and adversely affected.

We may be required to increase allowance for credit losses on loans and/or incur significant credit-related and other costs in the future due to problem loans.

We are the primary bank lender for a large number of our corporate customers, and the amount of our loans and other claims to each of our major customers is significant. In addition, while we have made efforts to diversify our credit exposure along industry lines, the proportion of credit exposure to customers in the manufacturing and real estate industries as well as banks and other financial institutions is relatively high. We manage our credit portfolio by regularly monitoring the credit profile of each of our customers, the progress made on restructuring plans and credit exposure concentrations in particular industries or corporate groups that are expected to be affected when risk events occur, and we also utilize credit derivatives for hedging and credit risk mitigation purposes. We also periodically assess the value of the relevant collateral or guarantee. However, depending on the status of domestic and global credit cycles, the business environment in particular industries, prices of real estate assets and other factors, the amount of our problem loans and other claims could increase significantly, including as a result of the deterioration in the credit profile of customers for which we are the primary bank lender, other major customers or customers belonging to industries to which we have significant credit exposure, and the value of collateral and guarantees could decline. There can be no assurance that creditrelated and other costs will not increase in the future as a result of the foregoing or otherwise.

Our equity investment portfolio exposes us to market risks that could adversely affect our financial condition and results of operations.

We hold substantial investments in marketable equity securities, mainly common stock of Japanese listed companies. We have established the "Policy Regarding Cross-holding of Shares of Other Listed Companies" and, in light of the potential material adverse impact on our financial position associated with stock market volatility risk, we have decided to hold the shares of other companies as cross-shareholdings only when these holdings are meaningful, and we have accordingly sold a portion of such investments. In addition, in order to lower the risk of stock market volatility, we have been applying partial hedges as we deem necessary. However, significant declines in Japanese stock prices in the future would lead to unrealized losses, losses on impairment and losses from sales of equity securities. In addition, net unrealized gains and losses on such investments, based on Japanese GAAP, are taken into account when calculating the amount of capital for purposes of the calculation of our capital adequacy ratios, and as a result, a decline in the value of such investments would negatively affect such ratios. Accordingly, our financial condition and results of operations could be materially and adversely affected.

Changes in interest rates could adversely affect our financial condition and results of operations.

We hold a significant amount of bonds, consisting mostly of Japanese government bonds, and other instruments primarily for the purpose of investment. As a result of such holdings, an increase in interest rates, primarily yen interest rates, could lead to unrealized losses of bonds or losses from sales of bonds. In addition,

due mainly to differences in maturities between financial assets and liabilities, changes in interest rates could have an adverse effect on our average interest rate spread. We manage interest rate risk under our risk management policies, which provide for adjustments in the composition of our bond portfolio and the utilization of derivatives and other hedging methods to reduce our exposure to interest rate risk. However, in the event of significant changes in interest rates, including as a result of a change in Japanese monetary policy, increased sovereign risk due to deterioration of public finances and market trends, our financial condition and results of operations could be materially and adversely affected.

Our financial condition and results of operations could be adversely affected by foreign exchange rate fluctuations.

A portion of our assets and liabilities is denominated in foreign currencies, mainly the U.S. dollar. The difference between the amount of assets and liabilities denominated in foreign currencies leads to foreign currency translation gains and losses in the event of fluctuations in foreign exchange rates. Although we hedge a portion of our exposure to foreign exchange rate fluctuation risk, our financial condition and results of operations could be materially and adversely affected if future foreign exchange rate fluctuations significantly exceed our expectations.

We may incur further losses relating to decreases in the market liquidity of assets that we hold.

The market liquidity of the various marketable assets that we hold may decrease significantly due to turmoil in financial markets and other factors, and the value of such assets could decline as a result. If factors such as turmoil in global financial markets or the deterioration of economic or financial conditions cause the market liquidity of our assets to decrease significantly, our financial condition and results of operations could be materially and adversely affected.

Our pension-related costs could increase as a result of revised assumptions or changes in our pension plans.

Our pension-related costs and projected benefit obligations are calculated based on assumptions regarding projected returns on pension plan assets and various actuarial assumptions relating to the plans. If actual results differ from our assumptions or we revise our assumptions in the future, due to changes in the stock markets, interest rate environment or otherwise, our pension-related costs and projected benefit obligations could increase. In addition, any future changes to our pension plans could also lead to increases in our pension-related costs and projected benefit obligations. As a result, our financial condition and results of operations could be materially and adversely affected.

A decrease in deferred tax assets, net of valuation allowance, due to a change in our estimation of future taxable income or change in Japanese tax policy could adversely affect our financial condition and results of operations.

We recorded deferred tax assets, net of valuation allowance, based on a reasonable estimation of future taxable income in accordance with applicable accounting standards. Our financial condition and results of operations could be materially and adversely affected if our deferred tax assets decrease due to a change in our estimation of future taxable income, a change in tax rate as a result of tax system revisions or other factors. Because we consider the sale of available-for-sale securities and equity securities to be a qualifying tax-planning strategy, turmoil in financial markets such as significant declines in stock prices could lead to a decrease in our estimated future taxable income.

Financial transactions entered into for hedging and other similar purposes could adversely affect our financial condition and results of operations.

The accounting and valuation methods applied to credit and equity derivatives and other financial transactions that we enter into for hedging and credit risk mitigation purposes are not always consistent with the

accounting and valuation methods applied to the assets that are being hedged. Consequently, in some cases, due to changes in the market or otherwise, losses related to such financial transactions during a given period may adversely affect net income, while the corresponding increases in the value of the hedged assets do not have an effect on net income for such period. As a result, our financial condition and results of operations could be materially and adversely affected during the period.

Impairment of the carrying value of our long-lived assets could materially and adversely affect our financial condition and results of operations.

We periodically review our long-lived assets that are held for use for events or changes in circumstances that indicate possible impairment. Our impairment review is based on an undiscounted cash flow analysis of a group of assets, combined with associated liabilities, at the lowest level for which identifiable cash flows exist. Impairment occurs when the carrying value of the asset group exceeds the future undiscounted cash flows that the asset group is expected to generate. When impairment is identified, the future cash flows are then discounted to determine the estimated fair value of the asset group and an impairment charge is recorded for the difference between the carrying value and the estimated fair value of the asset group. We cannot accurately predict the amount and timing of any impairment of long-lived assets. Should these assets not generate sufficient cash flows to justify their carrying value and we recognize impairment losses thereon, there could be a material adverse effect on our financial condition and results of operations.

Our business will be adversely affected if we encounter difficulties in raising funds.

We rely principally on deposits and bonds as our funding sources. In addition, we also raise funds in the financial markets. In particular, our foreign currency funding structure relies more on capital markets compared to our yen-based funding. Our efforts to maintain stable funding, such as setting maximum limits on financial market funding and monitoring our liquidity position to apply appropriate funding policies, may not be sufficient to prevent significant increases in our funding costs or, in the case mainly of foreign currencies, cash flow problems if we encounter difficulties in attracting deposits or otherwise raising funds. Such difficulties could result, among other things, from any of the following:

- a reduction in the size and liquidity of the debt markets due for example to the decline in the domestic and global economy, concerns regarding the financial system or turmoil in financial markets and other factors;
- adverse developments with respect to our financial condition and results of operations; or
- downgrading of our credit ratings or damage to our reputation.

As a result, our business, financial condition and results of operations could be materially and adversely affected.

Downgrades in our credit ratings could have negative effects on our funding costs and business operations.

Credit ratings are assigned to Mizuho Financial Group, our banking subsidiaries and a number of our other subsidiaries by major domestic and international credit rating agencies. The credit ratings are based on information furnished by us or obtained by the credit rating agencies from independent sources and are also influenced by credit ratings of Japanese government bonds and general views regarding the Japanese financial system as a whole. The credit ratings are subject to revision, suspension or withdrawal by the credit rating agencies at any time. A downgrade in our credit ratings could result in, among other things, the following:

- increased funding costs and other difficulties in raising funds;
- the need to provide additional collateral in connection with financial market transactions; and
- the termination or cancellation of existing agreements.

As a result, our business, financial condition and results of operations could be materially and adversely affected.

For example, assuming a downgrade occurred on March 31, 2021, the additional collateral requirement in connection with our derivative contracts if other conditions remain unchanged, would have been approximately ¥5.9 billion for a one-notch downgrade and approximately ¥13.8 billion for a two-notch downgrade.

Failure to maintain capital adequacy ratios and other regulatory standards above minimum required levels could have material adverse effects.

Capital adequacy regulations

We are subject to capital adequacy regulations as prescribed by the Financial Services Agency based on the Basel III rules text issued by the Basel Committee on Banking Supervision, both on a consolidated basis and with respect to each of our principal banking subsidiaries. The capital adequacy ratio rules was initially scheduled to be applied in stages over several years from January 1, 2022, with full application scheduled to commence in January 1, 2027 under the finalized Basel III reforms published by the Basel Committee on Banking Supervision in December 2017. However, in March 2020, the Basel Committee's oversight body, the Group of Central Bank Governors and Heads of Supervision ("GHOS"), announced a deferral of the implementation date of the finalized Basel III reform by one year to increase operational capacity of banks and supervisors to respond to COVID-19. Following this announcement, the Financial Services Agency announced that the finalized Basel III reform is scheduled to be implemented in Japan from March 2023. In addition, the Financial Services Agency published its draft regulatory policy directions for the implementation of the Basel III finalization framework in Japan on December 24, 2020 and the draft amendments to the regulatory notices regarding operational risk under the Basel III finalization framework on March 31, 2021. Furthermore, we have been named by the Financial Stability Board as a "global systemically important bank" (G-SIB), and a higher level of capital adequacy ratio is applicable to us as a result. In addition, the list of G-SIBs, including their categorization regarding the level of additional required capital, is updated annually, and there is a possibility that we will be required to have a higher level of capital in the future. See "Item 5. Operating and Financial Review and Prospects-Capital Adequacy" and "Item 4.B. Business Overview-Supervision and Regulation-Capital Adequacy."

We endeavor to maintain our capital adequacy ratios at an appropriate and sufficient level in light of our risk-asset management plan that is integrated with our business strategy, capital efficiency needs and the status of the risks enumerated in these "Risk Factors." However, our and our principal banking subsidiaries' capital adequacy ratios could decline in the future, including as a result of the materialization of any of the risks enumerated in these "Risk Factors" and changes to the methods of calculating capital adequacy ratios and other factors. Also, there are regulatory adjustments, such as those related to goodwill and other intangibles, deferred tax assets and investments in the capital of banking, financial and insurance entities, that are deducted from regulatory capital under certain conditions. Our or our principal banking subsidiaries' regulatory capital and capital adequacy ratios could decline due to such regulations.

If the capital adequacy ratios of us or our principal banking subsidiaries fall below specified levels, the Financial Services Agency could require us to take corrective actions, including, depending on the level of deficiency, the submission of a plan to limit the outflow of capital or an improvement plan that would strengthen the capital base, a reduction (or slowing of increase) of total assets, a reduction in the size of business operations, a disposition of subsidiaries and a suspension of all or a portion of business operations. In addition, some of our banking subsidiaries are subject to capital adequacy regulations in foreign jurisdictions such as the United States, and in the event of a breach of these regulations, they could be subject to various restrictions and orders from local authorities. Such events could adversely affect our business, financial condition and results of operations.

Leverage ratio regulations

In December 2017, the Basel Committee on Banking Supervision published the finalized Basel III reforms in which the framework for the leverage ratio requirements was finalized, and the phased application of the requirements, as prescribed by the Financial Services Agency, commenced on March 31, 2019. In March 2020, according to the deferral of the implementation of the finalized Basel III reform announced by GHOS, the Financial Services Agency announced that the implementation of the leverage ratio requirements under the finalized definition of the leverage ratio exposure measure and the leverage ratio buffer requirement for G-SIBs in Japan were deferred for one year, and will take effect from March 31, 2023. In June 2020, under concerns regarding the increasing impact of the coronavirus pandemic, to maintain harmonization with the monetary policy implemented by the Bank of Japan and the prudent regulations for banks and other financial institutions, the Financial Services Agency introduced temporary measures to exclude amounts of deposits to the Bank of Japan from the total exposure, which is the denominator, in calculating leverage ratio when a ratio, which is separately determined by the Commissioner of the Financial Services Agency taking into account an exceptional macroeconomic condition, applies as minimum regulatory requirements for leverage ratio. The temporary measures were at first implemented as effective until March 31, 2021, but were later extended to be effective until March 31, 2022. The regulation requires bank holding companies and banks to maintain their leverage ratio, which is a supplementary indicator of the capital adequacy ratio, at a certain level or above. See "Item 5. Operating and Financial Review and Prospects-Capital Adequacy" and "Item 4.B. Business Overview-Supervision and Regulation—Capital Adequacy." If the leverage ratio falls below a certain ratio, the Financial Services Agency could require us to take corrective actions, including the submission of an improvement plan that would strengthen the capital base, a reduction (or slowing of increase) of total assets, a reduction in the size of some business operations, a disposition of subsidiary shares and a suspension of all or a portion of business operations. Such events could adversely affect our business, financial condition and results of operations.

Total Loss Absorbing Capacity (TLAC) regulations

In November 2015, the Financial Stability Board released a final document requiring G-SIBs to have a certain minimum total loss absorbing capacity (TLAC). The phased application by the Financial Services Agency of TLAC regulations in Japan to Japanese G-SIBs, including us, began on March 31, 2019 with full application, with certain limited exception, to take effect from March 31, 2022. In June 2020, the Financial Services Agency introduced temporary measures to exclude amounts of deposits to the Bank of Japan from the total exposure, which is the denominator, in calculating leverage ratio when a ratio, which is separately determined by the Commissioner of the Financial Services Agency taking into account an exceptional macroeconomic condition, applies as minimum regulatory requirements for such leverage ratio. The temporary measures were at first implemented as effective until March 31, 2021, but were later extended to be effective until March 31, 2022. If excluding such amounts of deposits in calculating leverage ratio, such amounts of deposits are also excluded from the total exposure, which is the denominator, in calculating external TLAC ratio on total exposure basis and minimum internal TLAC. These regulations are applicable to G-SIBs such as us, in addition to capital adequacy regulations. See "Item 5. Operating and Financial Review and Prospects—Capital Adequacy" and "Item 4.B. Business Overview—Supervision and Regulation—Capital Adequacy." If the TLAC of us or our material subsidiaries fall below a certain threshold, the Financial Services Agency could require the submission of a plan to improve TLAC or may issue a business improvement order which could include various restrictions on, or suspension of portions of, our business. Such events could adversely affect our business, financial condition and results of operations.

Capital procurement

The capital raising that we conduct in light of our regulatory capital requirements, including those conducted in response to TLAC requirements but excluding Common Equity Tier 1 capital requirements, consists primarily of the issuance of debt instruments. However, in the event of a deterioration in our financial condition or results of operations, a downgrade in our credit rating, or the spread of negative rumors or other

reputational damage, an economic downturn in Japan or overseas, financial system instability or financial market turmoil, we may become unable to raise capital at commercially reasonable costs, or at all. This could negatively affect our ability to maintain or improve our capital adequacy ratios in accordance with our plans, and our business, financial condition and results of operations could be materially and adversely affected.

Problems relating to our information technology (IT) systems could significantly disrupt our business operations.

We depend significantly on information technology systems with respect to almost all aspects of our business operations. Our information technology systems network, including those relating to bank accounting and cash settlement systems, interconnects our branches and other offices, our customers and various clearing and settlement systems located worldwide. We endeavor to sustain stable daily operations and develop contingency plans for unexpected events, including the implementation of backup and redundancy measures.

However, we may not be able to prevent significant disruptions to our information technology systems caused by, among other things, human error, accidents and development and renewal of computer systems. In the event of any future disruptions in our IT systems, our business, financial condition and results of operations could be materially and adversely affected due to information leaks, malfunctions or disruptions in our business operations, liability to customers and others, regulatory actions or harm to our reputation.

In February and March 2021, there were several system failure incidents at Mizuho Bank that resulted in aborted customer transactions across our network in Japan, including ATM and internet banking transactions and foreign exchange remittances. In order to evaluate the causes for these incidents, our board of directors established an independent investigative committee of external professionals and specialists with no vested interest in us. We also established an independent evaluation committee, comprised of external directors only, to evaluate the effectiveness of our internal measures to prevent future incidents. In June 2021, we received the investigation report from the above independent investigative committee. Based on the assessment and suggestions in the investigation report, we and Mizuho Bank then disclosed our conclusion of the investigative efforts and preventive measures that are to be taken. In 2002 and 2011, we received business improvement orders from the Financial Services Agency for incidents involving systems failures, and there have been recent media reports speculating on the imminent issuance of a business improvement order in connection with the recent incidents. There can be no assurance that such an order or other sanctions will not be issued in connection with these incidents nor, if issued, regarding the timing of such order or sanctions.

Problems relating to cyber attacks could significantly impair our ability to protect our customer's private information and disrupt our business operations.

Our business depends on the secure processing, storage and transmission of confidential and other information within our global IT systems. There have been a number of highly publicized cases involving financial services companies, consumer-based companies, governmental agencies and other organizations reporting the unauthorized disclosure of client, customer or other confidential information in recent years, as well as cyber attacks involving the dissemination, theft and destruction of corporate information or other assets, as a result of failure by employees or contractors to follow procedures or as a result of actions by third parties, including actions by foreign governments.

As we and our outside contractors continue to be the target of unauthorized access attacks, mishandling or misuse of information, computer viruses or malware, cyber attacks designed to obtain confidential information, destroy data, disrupt or degrade service, sabotage systems or cause other damage, denial of service attacks, data breaches and other events, there can be no assurance that we will not suffer any losses or other consequences in the future as a result of significant incidents due to these cyber attacks. Although our Cyber Incident Response Team (CIRT) has led the implementation of, and continuously endeavors to upgrade, our protective measures

using advanced technologies, our IT systems, software and computer networks may be vulnerable to unauthorized access, misuse, computer viruses, ransomware or other malicious code and other events that could have a security impact. Due to the complexity and interconnectedness of our global IT systems, these protective measures may be ineffective, and the process of enhancing our protective measures can itself create a risk of system disruption and security issues, and there can be no assurance that our current or future countermeasures will be sufficient to prevent or mitigate the impact of such incidents.

A cyber attack, information or security breach or a technology failure that involves us or our outside contractors could jeopardize our or our customers', employees', partners', vendors' or counterparties' personal, confidential, proprietary or other information processed and stored in, and transmitted through, our and our outside contractors' IT systems. Furthermore, such events could cause interruptions or malfunctions in our, our customers', employees', partners', vendors' or outside contractor's operations, as well as the unauthorized release, gathering, monitoring, misuse, loss or destruction of confidential, proprietary and other information of ours, our employees, our customers or of other third parties. Any of these events could result in reputational damage with our customers and the market, customer dissatisfaction or financial losses, any of which could adversely affect our financial condition and results of operations.

Our reputation could be harmed and we may be subject to liabilities and regulatory actions if we are unable to protect personal and other confidential information, including as a result of cyber attacks.

We handle various confidential or non-public information, including those of our individual and corporate customers, in the ordinary course of our business. The information management policies we maintain and enforce to prevent information leaks and improper access to such information, including those that we require of our outside contractors and those designed to meet the strict requirements of the Personal Information Protection Act of Japan, may not be effective in preventing all such problems. Leakage of important information in the future, including as a result of cyber attacks, could result in liabilities and regulatory actions and may also lead to significant harm to our reputation. In addition, recent or future regulatory changes, such as the Japan Amended Personal Information Protection Act, the EU General Data Protection Regulation and the UK Competition and Markets Authority's Open Banking standard, increase the risks relating to our ability to comply with rules that impact our ability to protect information. Non-compliance with such regulations could result in regulatory proceedings, litigation, enforcement or the imposition of fines or penalties. As a result, our business, financial condition and results of operations could be materially and adversely affected.

Inadequacies in anti-money laundering and counter-terrorism financing measures could subject us to regulatory actions and harm our reputation.

As financial crimes become more diverse and sophisticated, and incidents of terrorism continue to occur around the world, the importance of anti-money laundering measures and the need to counter the financing of terrorism is rapidly increasing and is a key priority for financial authorities worldwide, including Japan. We have developed a system to comply with applicable laws and regulations in Japan and overseas, and we are continuously implementing measures to further strengthen measures against money laundering. However, there can be no assurance that such measures will be effective in preventing all violations, and failure to comply with regulations and requirements can result in enforcement and/or regulatory proceedings. If we fail to meet the regulatory requirements to which we are subject, or to maintain risk and control procedures and processes that meet the heightened standards established by our regulators and other government agencies, we could be required to enter into settlements, comply with orders, pay additional fines, penalties or judgments, or accept material regulatory restrictions on our businesses. As a result, our business, financial condition and results of operations may be materially and adversely affected.

Transactions with counterparties in Iran and other countries designated by the U.S. Department of State as state sponsors of terrorism may lead some potential customers and investors to avoid doing business with us or investing in our securities or have other adverse effects.

U.S. law generally prohibits U.S. persons from doing business with countries designated by the U.S. Department of State as state sponsors of terrorism (the "Designated Countries"), which currently includes Iran, Syria, North Korea and Cuba (added in January 2021), and we maintain policies and procedures to comply with applicable U.S. laws. Our non-U.S. offices engage in transactions relating to the Designated Countries on a limited basis and in compliance with applicable laws and regulations, including trade financing with respect to our customers' export or import transactions and maintenance of correspondent banking accounts. In addition, we maintain a representative office in Iran. We do not believe our operations relating to the Designated Countries are material to our business, financial condition or results of operations. We maintain policies and procedures to ensure compliance with applicable Japanese and U.S. laws and regulations.

The laws and regulations applicable to dealings involving the Designated Countries are subject to further strengthening or changes. If the U.S. government considers that our compliance measures are inadequate, we may be subject to regulatory action which could materially and adversely affect our business. In addition, we may become unable to retain or acquire customers or investors in our securities, or our reputation may suffer, potentially having adverse effects on our business or the price of our securities.

Violations of laws and regulations related to financial market activities could subject us to adverse consequences such as regulatory actions and reputational harm.

In conducting our market operations in Japan and overseas, we are subject to the application of the laws and regulations of Japan and other countries and stock exchange rules, as well as being under the supervision of various financial authorities.

While we maintain compliance measures and endeavor to manage compliance risks, there can be no assurance that such measures will be effective in preventing all violations. Misconduct by employees, including improper or illegal conduct, can cause significant reputational harm as well as litigation and regulatory action. As a result, our business, financial condition and results of operations could be materially and adversely affected due to such regulatory actions and reputational damage.

Violations of applicable laws and regulations and misconduct by our officers or employees could result in penalties and other regulatory actions as well as harm to our reputation.

Our business and employees in Japan are subject to various laws and regulations, including those applicable to financial institutions as well as general laws applicable to our business activities, and we are under the regulatory oversight of the Financial Services Agency. Our businesses outside of Japan are also subject to the laws and regulations of the jurisdictions in which they operate and are subject to oversight by the regulatory authorities of those jurisdictions. In addition to our compliance with applicable laws and regulations, our officers and employees are expected to meet the expectations of our customers and society regarding compliance with relevant social rules and norms, and the standards relating to such expectations are likely to become higher and the rules and norms are subject to change over time.

Our compliance and legal risk management structures are designed to prevent violations of such laws and regulations and cultivate a risk-sensitive culture among our officers and employees, but they may not be effective in preventing all violations and non-compliance.

Violations of laws and regulations and our officers' or employees' misconduct could result in regulatory action and harm our reputation, and our business, financial condition and results of operations could be materially and adversely affected.

Our Five-Year Business Plan and other strategic initiatives and measures may not result in the anticipated outcome.

We have been implementing strategic initiatives and measures in various areas. In May 2019, we announced our Five-Year Business Plan for the five fiscal years ending March 31, 2023. However, we may not be successful in implementing such initiatives and measures, or even if we are successful in implementing them, the implementation of such initiatives and measures may not have their anticipated effects. In addition, we may not be able to meet the key targets announced due to these or other factors, including, but not limited to, differences in the actual economic environment compared to our assumptions, as well as the risks enumerated in these "Risk Factors."

For further information of our Five-Year Business Plan, see "Item 4. Business Overview—General and structural reforms."

We will be exposed to new or increased risks as we expand the range of our products and services.

As a financial consulting group, we offer a broad range of financial services, including banking, trust banking, securities and other services. As the needs of our customers become more sophisticated and broader in scope, and as the Japanese financial industry continues to be deregulated, we have been entering into various new areas of business, including through various business and equity alliances, which expose us to new risks. While we have developed and intend to maintain risk management policies that we believe are appropriate to address such risks, if a risk materializes in a manner or to a degree outside of our expectations, our business, financial condition and results of operations could be materially and adversely affected.

Employee errors and misconduct could subject us to losses and reputational harm.

Because we process a large number of transactions in a broad range of businesses, we are subject to the risk of various operational errors and misconduct, including those caused by employees. Our measures to reduce employee errors, including establishment of operational procedures, regular reviews regarding compliance with these procedures, employee training and automation of our operations, may not be effective in preventing all employee errors and misconduct. Significant operational errors and misconduct could result in losses, regulatory actions or harm to our reputation. As a result, our business, financial condition and results of operations could be materially and adversely affected.

Our business would be harmed if we are unable to attract and retain skilled employees.

Many of our employees possess skills and expertise that are important to maintain our competitiveness and to operate our business efficiently. We may not be successful in attracting and retaining sufficient skilled employees through our hiring efforts and training programs aimed to maintain and enhance the skills and expertise of our employees, in which event our competitiveness and efficiency could be significantly impaired. As a result, our business, financial condition and results of operations could be materially and adversely affected.

Our failure to establish, maintain and apply adequate internal controls over financial reporting could negatively impact investor confidence in the reliability of our financial statements.

As a New York Stock Exchange-listed company and an SEC registrant, we have developed disclosure controls and procedures and internal control over financial reporting pursuant to the requirements of the Sarbanes-Oxley Act of 2002 and rules and regulations of the SEC promulgated pursuant thereto. Our management reports on, and our independent registered public accounting firm attests to, the effectiveness of our internal controls over financial reporting, as required, in our annual report on Form 20-F. In addition, our management is required to report on our internal control over financial reporting, and our independent registered public accounting firm is required to provide its opinion concerning the report of our management, in accordance with the Financial Instruments and Exchange Act of Japan. To the extent any issues are identified through the

foregoing processes, there can be no assurance that we will be able to address them in a timely manner or at all. Furthermore, even if our management concludes that our internal control over financial reporting are effective, our independent registered public accounting firm may still be unable to issue a report that concludes that our internal control over financial reporting are effective. In either case, we may lose investor confidence in the reliability of our financial statements.

We are subject to risk of litigation and other legal proceedings.

As a financial institution engaging in banking and other financial businesses in and outside of Japan, we are subject to the risk of litigation for damages and other legal proceedings in the ordinary course of our business. Adverse developments related to legal proceedings could have a material adverse effect on our business, financial condition and results of operations.

Our risk management policies and procedures may not adequately address unidentified or unanticipated risks.

We devote significant resources to strengthen our risk management policies and procedures. Despite this, and particularly in light of the rapid evolution of our operations, our policies and procedures designed to identify, monitor and manage risks may not be fully effective. Some of our methods of managing risks are based upon our use of observed historical market behavior. As a result, these methods may not accurately predict future risk exposures, which could be significantly greater than the historical measures indicate. If our risk management policies and procedures do not function effectively, our financial condition and results of operations could be materially and adversely affected.

We may be subject to risks related to dividend distributions.

As a holding company, we rely on dividend payments from our banking and other subsidiaries for almost all of our income. As a result of restrictions, such as those on distributable amounts under Japan's Companies Act, or otherwise, our banking and other subsidiaries may decide not to pay dividends to us. In addition, we may experience difficulty in making, or become unable to make, dividend payments to our shareholders and dividend or interest payments on capital securities issued by our group due to the deterioration of our results of operations and financial condition and/or the restrictions under the Companies Act or due to the strengthening of bank capital regulations. For more information on restrictions to dividend payments under the Companies Act and bank capital regulations, see "Item 10.B. Additional Information—Memorandum and Articles of Association" and "Item 4.B. Business Overview—Supervision and Regulation—Japan."

We may be adversely affected if economic or market conditions in Japan or elsewhere deteriorate.

We conduct a wide variety of business operations in Japan as well as overseas, including in the United States, Europe and Asia. If general economic conditions in Japan or other regions were to deteriorate or if the financial markets become subject to turmoil, we could experience weakness in our business, as well as deterioration in the quality of our assets. As a result, our financial condition and results of operations could be materially and adversely affected.

Amendments and other changes to the laws and regulations that are applicable to us could have an adverse effect on us.

We are subject to general laws, regulations and accounting rules applicable to our business activities in and outside of Japan. We are also subject to various laws and regulations applicable to financial institutions such as the Banking Act, including capital adequacy requirements, in and outside of Japan. If the laws and regulations that are applicable to us are amended or otherwise changed, such as in a way that restricts us from engaging in business activities that we currently conduct or that requires us to incur additional costs related to our IT systems, our business, financial condition and results of operations could be materially and adversely affected.

Uncertainties regarding the future of LIBOR as an interest rate benchmark and any successor thereto subjects us to various risks.

Many of our products and services refer to benchmark interest rates such as the London Interbank Offered Rate ("LIBOR") in many currencies, including the U.S. dollar. We also utilize such benchmark interest rates for our own evaluation of financial instruments and various other internal management purposes.

In light of the LIBOR manipulation scandal that surfaced in 2012, many financial authorities around the world have commented on a transition to the risk-free rate as the benchmark interest rate to improve reliability and transparency. In addition, in July 2017, the Chief Executive of the Financial Conduct Authority of the United Kingdom ("FCA"), which regulates LIBOR, announced that the FCA will no longer persuade or compel banks to present rates for the calculation of the LIBOR benchmark after 2021. Later in March 2021, ICE Benchmark Administration Limited ("IBA"), the administrator of LIBOR, announced that it will cease the publication of JPY, GBP, EUR, CHF LIBOR and certain USD LIBOR settings immediately after the end of 2021 and cease the publication of the remaining USD LIBOR settings immediately after the end of June 2023. FCA thus announced the formal cessation and loss of representativeness of LIBOR.

We have established a special division tasked to prepare us for the cessation of publication of LIBOR and the shift to a successor interest rate benchmark. However, issues such as the transition of a particular benchmark to a replacement rate could result in wide spread dislocation in the financial markets, engender volatility in the pricing of securities, derivatives and other instruments, and suppress capital markets activities. As a result, the transition could, for example, cause hedging accounting items to be derecognized and increase litigation risks regarding our existing products and services, which could adversely impact our profitability. There can be no assurance that a change in the benchmark interest rate and related valuation methods will not have a material adverse effect on our financial condition and results of operations. We may also be adversely affected if the change restricts our ability to provide products and services or if it necessitates the development of additional information technology systems.

Our reputation could be adversely affected if our business operations are perceived as being harmful to the environment and society.

As concerns regarding environmental and social issues such as climate change have heightened in recent years, we believe that our stakeholders as well as the society at large expect that we, as a financial services provider, give increasing consideration to such issues. While we are strengthening our efforts to reduce environmental and social risks, including establishing comprehensive policies for, among others, engaging with specific sectors that are likely to exacerbate negative impacts on the environment and society or engagement across multiple sectors, the expectations placed upon us and companies which we invest in or extend loans to continue to heighten day by day. Our reputation may be harmed and credit-related costs could rise if our or such companies' efforts fall short of such expectations. As a result, our business, financial condition and results of operations could be materially and adversely affected.

Climate change could have an adverse effect on us.

Following the adoption of the Paris Agreement in 2015, measures to reduce greenhouse gases that are seen as the cause of climate change have been accelerating globally, and the importance of addressing climate change risks, among various environmental and social issues, has been increasing.

We believe climate change is a threat to our environment, society, daily lives and the activities of companies, and view it as one of the most important global issues which may affect the stability of financial markets. Climate change risks include transition risks caused by changes in a wide range of policies, laws and regulations, technologies and markets due to moving to a low carbon economy. Typical examples of such transition risks include mid- to long-term credit-related cost increases for business sectors that emit more

greenhouse gases. We may also suffer a deterioration of our reputation due to our financing of businesses that, for example, handle fossil fuels such as coal-fired power generation businesses. Climate change risks may also include physical risks, such as direct damages to assets, or indirect effects, such as the severance of supply chains. Examples of potential risks in the near term include increases in credit-related costs due to deterioration in the businesses or decreases in the value of collateral assets caused by changes in climate and the effects thereof. Examples of potential long-term risks include increases in credit-related costs due to deterioration gased in part by an increase in infectious diseases, heatstroke or other related ailments.

We have implemented a review of our strategy and risk management structure in order to manage the aforementioned risks, while paying attention to global trends. However, if our initiatives do not have their anticipated effects and climate change risks, whether or not contemplated above, materialize, our business operations, results and financial conditions could be materially and adversely affected.

Intensification of competition in the market for financial services in Japan could have an adverse effect on us.

We offer comprehensive financial services globally, centered on banking, trust banking and securities, and are subject to intense competition both domestically and internationally with large financial institutions, non-bank financial institutions and others. In addition, as a result of technological advances called "FinTech," an increasing number of companies have recently been crossing industry lines and entering the field of finance, and it is possible that the competitive environment surrounding us may further intensify. Moreover, due to the reforms to financial regulations made to date, it may become difficult to differentiate strategies between us and our competitors, resulting in the intensification of competition in specific businesses.

If we are unable to respond effectively to current or future competition, our business, financial condition and results of operations could be adversely affected. In addition, intensifying competition and other factors could lead to reorganization within the financial services industry, and this could have an adverse effect on our competitive position or otherwise adversely affect the price of our securities.

Our business could be significantly disrupted due to natural disasters, accidents or other causes.

Our headquarters, branch offices, information technology centers, computer network connections and other facilities are subject to the risk of damage from natural disasters such as earthquakes and typhoons as well as from acts of terrorism and other criminal acts. In addition, our business could be materially disrupted as a result of an epidemic outbreak. Our business, financial condition and results of operations could be adversely affected if our recovery efforts, including our implementation of contingency plans that we have developed such as establishing back-up offices, are not effective in preventing significant disruptions to our business operations caused by such natural disasters and criminal acts. For example, massive natural disasters such as the March 2011 Great East Japan Earthquake may have various adverse effects, including a deterioration in economic conditions, declines in the business performance of many of our corporate customers and declines in stock prices. As a result, our financial condition and results of operations could be materially affected due to an increase in the amount of problem loans and credit-related costs as well as an increase in unrealized losses on, or losses from sales of, equity securities and financial products.

Negative rumors about us could have an adverse effect on us.

Our business depends on maintaining the trust of depositors and other customers and market participants. Negative rumors about us, spread through media coverage, communications between market participants, Internet postings or otherwise, could lead to our customers and market participants believing factually incorrect information about us and harm our reputation. In the event we are unable to dispel such rumors or otherwise restore our reputation, our business, financial condition, results of operations and the price of our securities could be materially and adversely affected.

Risks Related to Owning Our Shares

Rights of shareholders under Japanese law may be more limited than under the law of other jurisdictions.

Our articles of incorporation, our regulations of the board of directors and Japan's Companies Act govern our corporate affairs. Legal principles relating to such matters as the validity of corporate procedures, directors' and officers' fiduciary duties and shareholders' rights may be different from or less clearly defined than those that would apply if we were incorporated in another jurisdiction. For example, under the Companies Act, only holders of 3% or more of the total voting rights or total outstanding shares are entitled to examine our accounting books and records. Shareholders' rights under Japanese law may not be as extensive as shareholders' rights under the law of jurisdictions within the United States or other countries. For more information on the rights of shareholders under Japanese law, see "Item 10.B. Additional Information—Memorandum and Articles of Association."

It may not be possible for investors to effect service of process within the United States upon us or our directors, executive officers or senior management, or to enforce against us or those persons judgments obtained in U.S. courts predicated upon the civil liability provisions of the federal securities laws of the United States.

We are a joint stock corporation incorporated under the laws of Japan. Almost all of our directors, executive officers and senior management reside outside the United States. Many of the assets of us and these persons are located in Japan and elsewhere outside the United States. It may not be possible, therefore, for U.S. investors to effect service of process within the United States upon us or these persons or to enforce, against us or these persons, judgments obtained in the U.S. courts predicated upon the civil liability provisions of the federal securities laws of the United States. We believe that there is doubt as to the enforceability in Japan, in original actions or in actions to enforce judgments of U.S. courts, of claims predicated solely upon the federal securities laws of the United States.

Risks Related to Owning Our ADSs

As a holder of ADSs, you have fewer rights than a shareholder and you must act through the depositary to exercise these rights.

The rights of our shareholders under Japanese law to take actions such as voting their shares, receiving dividends and distributions, bringing derivative actions, examining our accounting books and records and exercising appraisal rights are available only to shareholders of record. Because the depositary, through its custodian, is the record holder of the shares underlying the ADSs, a holder of ADSs may not be entitled to the same rights as a shareholder. In your capacity as an ADS holder, you are not able to bring a derivative action, examine our accounting books and records or exercise appraisal rights, except through the depositary.

Foreign exchange rate fluctuations may affect the U.S. dollar value of our ADSs and dividends payable to holders of our ADSs.

Market prices for our ADSs may fall if the value of the yen declines against the U.S. dollar. In addition, the U.S. dollar amount of cash dividends and other cash payments made to holders of our ADSs would be reduced if the value of the yen declines against the U.S. dollar.

ITEM 4. INFORMATION ON THE COMPANY

4.A. History and Development of the Company

The Mizuho Group

The Mizuho group was created on September 29, 2000 through the establishment of Mizuho Holdings, Inc. as a holding company of our three predecessor banks, The Dai-Ichi Kangyo Bank, The Fuji Bank and The Industrial Bank of Japan. On October 1, 2000, the respective securities subsidiaries of the predecessor banks merged to form Mizuho Securities Co., Ltd., and the respective trust bank subsidiaries merged on the same date to form Mizuho Trust & Banking.

A further major step in the Mizuho group's development occurred in April 2002 when the operations of our three predecessor banks were realigned through a corporate split and merger process under Japanese law into a wholesale banking subsidiary, the former Mizuho Corporate Bank, and a banking subsidiary serving primarily retail and small and medium-sized enterprise customers, the former Mizuho Bank. As an additional step for realigning the group structure, Mizuho Financial Group was established on January 8, 2003 as a corporation organized under the laws of Japan, and on March 12, 2003, it became the holding company for the Mizuho group through a stock-for-stock exchange with Mizuho Holdings, which became an intermediate holding company focused on management of the Mizuho group's banking and securities businesses. The legal and commercial name of the company is Mizuho Financial Group, Inc.

In May 2003, we initiated a project to promote early corporate revitalization of customers in need of revitalization or restructuring and to separate the oversight of restructuring borrowers from the normal credit origination function. In July 2003, our three principal banking subsidiaries, the former Mizuho Corporate Bank, the former Mizuho Bank and Mizuho Trust & Banking each transferred loans, equity securities and other claims outstanding relating to approximately 950 companies to new subsidiaries that they formed. In October 2005, based on the significant reduction in the balance of nonaccrual loans held by these new subsidiaries, which we call the "revitalization subsidiaries," we deemed the corporate revitalization project to be complete, and each of the revitalization subsidiaries was merged into its respective banking subsidiary parent.

In the fiscal year ended March 31, 2006, we realigned our entire business operations into a Global Corporate Group, Global Retail Group and Global Asset and Wealth Management Group. In October 2005, in connection with this realignment, we established Mizuho Private Wealth Management Co., Ltd., a private banking subsidiary, and converted Mizuho Holdings on October 1, 2005 from an intermediate holding company into Mizuho Financial Strategy Co., Ltd., an advisory company that provides advisory services to financial institutions.

In May 2009, Mizuho Securities and Shinko Securities Co., Ltd. conducted their merger, with the aim of improving our service-providing capabilities to our clients and to offer competitive cutting-edge financial services on a global basis.

In September 2011, Mizuho Trust & Banking became a wholly-owned subsidiary of Mizuho Financial Group, Mizuho Securities became an unlisted subsidiary of the former Mizuho Corporate Bank, and Mizuho Investors Securities became a wholly-owned subsidiary of the former Mizuho Bank, through their respective stock-for-stock exchanges. The purpose of these stock-for-stock exchanges is to further enhance the "group collective capabilities" by integrating group-wide business operations and optimizing management resources such as workforce and branch network.

In January 2013, Mizuho Securities and Mizuho Investors Securities merged in order to provide integrated securities services as the full-line securities company of the Mizuho group. Mizuho Securities aims to further strengthen collaboration among banking, trust banking and securities businesses of the group, expand the company's customer base to enhance the domestic retail business, and rationalize and streamline management infrastructure.

In April 2013, we turned Mizuho Securities, a consolidated subsidiary of Mizuho Financial Group, into a directly-held subsidiary of Mizuho Financial Group, whereby we moved to a new group capital structure, placing banking, trust banking, securities and other major group companies under the direct control of the holding company.

In July 2013, the former Mizuho Bank and the former Mizuho Corporate Bank merged, and the former Mizuho Corporate Bank, the surviving entity, changed its trade name to Mizuho Bank, Ltd. The purpose of the merger was to become able to provide directly and promptly diverse and functional financial services to both the former Mizuho Bank and the former Mizuho Corporate Bank customers, utilizing the current "strengths" and "advantages" of the former Mizuho Bank and the former Mizuho Corporate Bank customers group collaboration among the banking, trust banking and securities functions and, at the same time, to realize further enhancement of the consolidation of group-wide business operations and optimization of management resources, such as workforce and branch network, by strengthening group governance and improving group management efficiency.

In July 2016, with consideration of the rule of the Board of Governors of the Federal Reserve System (the "Federal Reserve Board") regarding the operations of foreign banking organizations with U.S. operations, we established a bank holding company, Mizuho Americas LLC, which holds our primary U.S.-based banking, securities and institutional custody services (trust banking) entities together under it, with the aim to proactively strengthen corporate governance and expand our profit base through the consistent implementation of our collaborative corporate and investment banking, securities and institutional custody services the United States in line with the global operation of our new in-house company system.

In December 2017, two subsidiaries of Mizuho Americas LLC, the former Mizuho Bank (USA) and the Mizuho Trust & Banking Co. (USA), merged. The merged entity, Mizuho Bank (USA), provides both banking services and trust services.

In October 2016, with a view to strengthening our respective asset management businesses, we and The Dai-ichi Life Insurance Company, Limited integrated the asset management functions of both groups, namely, DIAM Co., Ltd., the asset management function of Mizuho Trust & Banking, Mizuho Asset Management Co., Ltd. and Shinko Asset Management Co., Ltd., and formed a new company named Asset Management One Co., Ltd., a consolidated subsidiary of Mizuho Financial Group.

In March 2017, we, Sumitomo Mitsui Trust Holdings, Inc., Resona Bank, Limited as a subsidiary of Resona Holdings, Inc. and The Dai-ichi Life Insurance Company, Limited as a subsidiary of Dai-ichi Life Holdings, Inc. executed a memorandum of understanding to commence detailed analysis and negotiations in preparation for the management integration of Japan Trustee Services Bank, Ltd. ("JTSB") and Trust & Custody Services Bank, Ltd. ("TCSB"), which was a consolidated subsidiary of Mizuho Financial Group. In October 2018, TCSB and JTSB incorporated JTC Holdings, Ltd. ("JTC Holdings") by joint share transfer. After the joint share transfer, TCSB and JTSB became wholly-owned subsidiaries of JTC Holdings, and JTC Holdings and TCSB merged with JTSB as the surviving entity, which changed its trade name to Custody Bank of Japan, Ltd. The purpose of the integration is to contribute to further growth in the domestic securities settlement market and domestic investment chain by realizing more stable and higher quality operations and strengthening its system development capabilities by seeking the benefits of scale.

In May 2020, we decided to integrate three consolidated subsidiaries of Mizuho Financial Group, Mizuho Information & Research Institute, Inc. ("MHIR"), Mizuho Research Institute Ltd. ("MHRI") and Mizuho Trust Systems Company, Limited ("MHTS") with MHIR as the surviving entity. Based on this decision, MHIR and MHTS executed a merger agreement with MHIR as the surviving entity in November 2020, and the two entities merged in January 2021. In February 2021, MHIR and MHRI executed a merger agreement, and the two entities were integrated and became a new company, Mizuho Research & Technologies Corporation ("MHRT"), in April

2021. The purpose of the integration is to significantly improve the ability of the Mizuho group to provide "New value beyond the conventional boundaries of finance" by organically combining and amalgamating each company's research, consulting, and IT development capabilities.

Other Information

Our registered address is 1-5-5, Otemachi, Chiyoda-ku, Tokyo 100-8176, Japan, and our telephone number is 81-3-5224-1111.

The SEC maintains an Internet site that contains reports, proxy and information statements, and other information regarding issuers that file electronically with the SEC at www.sec.gov. As a foreign private issuer, we are exempt from the rules under the Exchange Act that prescribe the furnishing and content of proxy statements to shareholders. Our corporate website is www.mizuho-fg.co.jp/index.html.

4.B. Business Overview

General

We engage in banking, trust banking, securities and other businesses related to financial services.

We are working to fulfill objectives set in our medium-term business plan spanning a five-year period starting from the fiscal year ended March 31, 2020, which is titled "5-Year Business Plan: Transitioning to the Next Generation of Financial Services." During the fiscal year ended March 31, 2021, the global spread of COVID-19 has led to significant and rapid changes in people's lifestyles as well as in the state of the economy and society as a whole. The business environment of our group has also changed significantly. In light of the foregoing, we have been fortifying our preparations for the potential risks related to adverse changes to our business environment so that we may continue to fulfill our role of providing funding and other financial services. Moreover, we have worked to further strengthen our relationships with customers. Through such measures and the strengthening of our business foundations with a view to the post-COVID-19 world and further pursuit of structural reforms, we have strived to accelerate our "Transitioning to the Next Generation of Financial Services."

With respect to our business structure reforms, we have worked to fully draw on our strengths that we have cultivated thus far and go beyond the conventional boundaries of finance in order to provide optimal services and solutions. For more information on initiatives that we have taken in the fiscal year ended March 31, 2021, see "—Group Operations—Group Management Structure."

With respect to our finance structure reforms, we have worked to reallocate corporate resources and strengthen our stable revenue base to enable us to pursue the transformation of our business portfolio to further enhance efficiency and our ability to capture stable revenue streams. While allowing for a temporary increase in risk assets due to our provision of financing to customers negatively affected by COVID-19, we have strived to conduct our business from the viewpoint of maintaining capital resilience through measures such as the dedicated pursuit of credit risk management. In addition, through the further promotion of structural reforms that takes into account the changing business environment and workstyles due to COVID-19, we have endeavored to improve our cost structure and strengthen our revenue base.

In terms of corporate foundations reforms, by restructuring our subsidiaries and integrating their business functions of research, consulting and IT system development, we established Mizuho Research & Technologies, Ltd. on April 1, 2021 as a core group company that supports non-financing business areas. Meanwhile, we have also been implementing various measures in connection with new human resources strategies and promoting new workstyles for our employees.

In addition to the above-mentioned initiatives, we have proceeded with initiatives such as the creation of new business opportunities and the expansion of solution domains through the use of digital technology and open collaboration with third parties, including those in other industries.

We actively promote sustainability throughout the group, under the concept: "Mizuho's sustainable and steady growth, the conservation of the environment and the sustainable development and prosperity of the economy, industry, and society both in Japan and around the world." Sustainability has become one of the key issues on our management agenda that is discussed at the Executive Management Committee, Risk Committee and by the Board of Directors, and we have been striving to strengthen our engagement in these issues. Specifically, we have improved measures to promote sustainable business for the group as a whole and set long-term objectives, including for sustainable finance, to capture business opportunities. From the perspective of risk management, we have strengthened our risk management framework to better monitor and manage environmental and social risks stemming from issues such as climate change.

Moreover, we have been working to improve communications with various stakeholders and enhance information disclosure. New disclosures include the TCFD Report, ESG Databook, SASB Index and our responses to the Principles for Responsible Banking.

Investigations into Incidents of System Failure and Measures to Prevent Further Incidents

In response to the system failures at our subsidiary, Mizuho Bank, that occurred several times from February to March 2021, and in consideration of the suggestions made by our System Failure Special Investigative Committee in June 2021, we will make a concerted effort to enhance the Multi-layered Capabilities for Failure Response through strengthening the functions of "System" and "Customer Response and Crisis Management" as well as promoting cross-departmental coordination in a flexible manner. By aiming to realize the Multi-layered Capabilities for Failure Response and by resolving the fundamental issues for the Mizuho group as a whole that underlie the issues relating to functions of "System" and "Customer Response and Crisis Management," we will strive to achieve sustainable growth for both the organization and its individual constituents.

To ensure effective implementation of the above measures, we will establish a System Failure Improvement Promotion Committee at Mizuho Financial Group and Mizuho Bank, chaired by the President & Group CEO and the President & CEO of Mizuho Bank, respectively. In addition, our System Failure Response Evaluation Committee, comprised of external directors only, will supervise the implementation of preventive measures and monitor the issue going forward. Moreover, we will establish another evaluation committee at Mizuho Bank. Such committee will be composed of both external and internal directors and will oversee implementation status of the preventive measures.

We aim to heighten our awareness regarding the social role and public responsibility inherent in a financial group. We also strive to conduct our business with a customer-focused mindset and stable business operations in order to support our customers and society. We are determined to prevent similar incidents from occurring in the future and take this incident as an opportunity to further enhance the resilience of our organization.

Implementing the 5-Year Business Plan

In the 5-Year Business Plan, we are aiming to transition to the next generation of financial services by building new forms of partnerships with our customers so that we can respond to their needs as the times change. Our objective is to build a stronger and more resilient financial group on which our customers can depend in the coming era. In addition to megatrends such as digitalization, an aging society with a low birthrate in Japan and globalization, and the global spread of COVID-19 has challenged people's lifestyles, the state of the economy and societies to change greatly and at a rapid speed. In order to be a company that provides new value that goes beyond the conventional boundaries of finance in the coming era, we aim to steadily implement three forward-looking structural reforms.

Priority business domains

Business structural reforms

We intend to implement business structural reforms focused on the following initiatives to better enable us to respond to structural shifts occurring in the economy, industry and society while drawing on our strengths:

- Be a partner that helps customers design their lives in a changing society.
 - Assist customers with asset building to support their life design in an era of lengthening lifespans, and develop professionals capable of providing this assistance.
 - Provide sophisticated solutions for business succession needs and assist clients with needs regarding identifying candidates for senior management roles.
 - Create next-generation branches focused on consulting that combine physical locations and digital channels.
 - Appeal to new customer demographics and create new demand through the application of technology and open collaboration.
- Be a strategic partner for business development under a changing industrial structure.
 - Open collaboration for growth acceleration, including financing the growth of startups and forming industry-government-academia partnerships.
 - Utilize our industry knowledge and other insights to build new forms of partnerships that share business risks.
 - Leveraging our Asian client base and networks in order to support the business development of global clients.
- Be a partner with expert knowledge of market mechanisms and the ability to draw on a range of intermediary functions.
 - By strengthening our global network and products framework, draw on a broad range of intermediary functions to connect investors with other investors and connect issuers with investors.
 - Enhance the sophistication of our ALM and portfolio management through flexible asset allocation while maintaining a focus on achieving a balance between realized gains and unrealized gains/ losses.

Financial structure reforms

We intend to implement financial structure reforms focused on the following initiatives to transition to a flexible business/earnings structure that can better respond to changes in the business and competitive environments:

- Identify business/earnings structure issues in each business domain, focusing on the following four perspectives:
 - Risk and return (gross profits ROE)
 - Cost and return (expense ratio)
 - Growth potential
 - Stability
- Based on the above factors, streamline certain areas and concentrate/re-allocate corporate resources to growth areas.

• After establishing a stable profit base, transition to an earnings structure centered on proactively pursuing earnings streams with upside potential.

Corporate foundations reforms

We intend to implement the following initiatives in order to strengthen our corporate foundations as a means of supporting continued competitive advantages:

- Transform our approach to new business and our working style.
 - Focus on the areas of personnel/workplace, IT systems/digital, sales channels and group companies.
 - Revise our human resources management in line with an approach that prioritizes employees' professional growth and career preferences and promote a new human resources management strategy focused on maximizing our workforce value in a manner that is universally recognizable.
- Strengthen group governance.
 - Expand the use of "dual-hat" appointments of executive officers between our holding company and group companies and other methods of strengthening unified management of the group, including group companies other than banking, trust banking and securities subsidiaries. This will enhance our ability to implement key strategies and structural reforms.
- Cultivate a new corporate culture centered on communication.

Sustainability initiatives

Based on the Basic Policy on Sustainability Initiatives, we will make a concerted effort as a whole to promote our sustainability initiatives to improve the corporate value and contribute to a more sustainable society.

Specifically, we have designated key sustainability projects to be implemented throughout the Mizuho group with efforts from different work unit levels ranging from internal companies, units and the group as a whole. The key projects were determined by assessing their significance and compatibility with our strategy and mid- to long-term influence on our corporate value, taking into account requests and expectations from stakeholders.

Regarding climate change, one of the most important global challenges, we amended our Environmental Policies in April 2021, which clarified our contribution to achieving a low-carbon society by 2050 and phased transformation of our portfolio to align with the targets of the Paris Agreement. Discussions regarding the specific pathways to achieving the goals are ongoing.

Meanwhile, we will continue to enhance our information disclosure system in recognition of the importance of dialogue with various stakeholders to ensure that our sustainability measures align with expectations from society.

Group Operations

Group Management Structure

We operate our group through five in-house companies, which determine and promote strategies group-wide across banking, trust banking, securities and other business areas according to the attributes of customers, and two units that support all of the in-house companies.

Retail & Business Banking Company

The Retail & Business Banking Company is responsible for customer segments consisting of individual customers, SMEs and middle-market corporations, engages in consulting services that integrate banking, trust banking, securities and other functions within the Mizuho group, as well as providing convenient financial services by leveraging advanced technologies and forming alliances with other companies.

For individual customers, the Retail & Business Banking Company will strive to improve our capacity to provide consulting services, including asset management and asset succession, while working on the development and provision of convenient services by leveraging advanced technologies and forming alliances with other companies and institutions.

As a reliable partner in an era of lengthening lifespans, we support customers who have concerns about their long term plans, and in addition to the consulting services that combine banking, trust banking and securities functions, we offer our customers asset formation support that utilizes advanced technologies, such as AI-powered asset management advisory services and asset management support utilizing remote channels, etc. Accordingly, in addition to strengthening our efforts related to NISA, a tax exemption program for small investments, and iDeCo, an individual-type defined contribution pension plan, we will strengthen financial education through seminars.

Furthermore, to support the smooth asset succession, we provide services such as inheritance distribution service and testamentary-trust that utilize trust function. We have also expanded our line of products and services such as Multifunctional Safety Trust and a web based app that can be used to manage inheritance.

With respect to the loan business, we have expanded our line of housing loan and card loan products and offer various products and services in response to each customer's life stage, including firstly products that meet a diverse range of needs, internet-based services and the development of a new business model that utilizes advanced technology.

We also provide products/services to officers and employees of our corporate clients, such as opening account for payrolls, providing housing loans, management of retirement payments, etc.

In addition, in an effort to increase customer convenience, we have enhanced the efficiency of our branch network and ATM network throughout Japan. As part of the effort, we pushed for the banking, trust and securities services to be provided at the same location, including by setting up Mizuho Securities' "Planet Booths" and Mizuho Trust & Banking's "Trust Lounges" in the branches and offices of Mizuho Bank.

Moreover, with the aim of constructing a convenient and efficient channel network that responds to changes in customer needs, we are promoting the next generation of branches and offices which serve as consulting spaces along with a reduction of the number of branches and offices through reorganization and consolidation.

We have also made efforts to enhance customer convenience. For example, we are engaging in collaboration with other companies and are utilizing advanced technologies to offer new financial and other services and to enhance the quality of our internet and smart phone services, in light of changing customer needs due to ongoing digitalization.

In the fiscal year ended March 31, 2021, we expanded our businesses, including forming a strategic alliance with Softbank Corp. to develop the next-generation of financial services tailored to new lifestyles.

Further, we undertake a business related to lottery tickets, such as the sales of lottery tickets issued by prefectures and ordinance-designated cities.

For small- and medium-sized enterprises and middle-market firms, the Retail & Business Banking Company provides solutions with respect to both types of needs: management issues such as business development, and personal issues of customers who are business owners, such as asset inheritance and management, etc.

In response to increasing customer needs related to their growth strategy or business succession in an unclear business environment, we offer multi-layered solutions in response to the various development stages of our customers' businesses through the combined strength of our banking, trust banking, securities, asset management and research and consulting functions, based on a customer-focused approach.

Specifically, we offer syndicated loans, advisory services related to overseas expansions, mergers and acquisitions-related services, and business matching services, depending on the customers' business strategies, in addition to brokering financial products and expanding the customer base for trustee business for defined contribution pension plans, combining financial services and advanced advisory services.

Furthermore, due to the aging of Japanese business owners, business succession and asset inheritance has become a matter of urgency. Using our succession and property know-how, we actively offer solutions for optimal and smooth business succession and asset inheritance, including the inheritance of business ownership and corporate stock as well as corporate reorganization, addressing both individual and corporate needs.

Moreover, we leverage our existing customer base to support the growth of innovative companies that show future promise by means of finance and other solutions.

In light of structural changes in customer needs against the backdrop of further progress in digitalization, an aging society with a low birthrate and other factors, we aim to enhance the efficiency of sales channels, including physical storefronts, and expand new business areas to realize the wants and desires of individual customers as well as the sustainable growth of corporate customers.

In order to achieve this goal, we intend to take advantage of our broad customer base, trustworthiness and dependability, as well as our consulting capabilities. At the same time, we intend to collaborate openly with those both inside and outside the Mizuho group to provide new value incorporating both financial and non-financial products and services, as a partner for individual customers' life design and corporate customers' growth strategies and business succession.

Corporate & Institutional Company

The Corporate & Institutional Company is responsible for customer segments consisting of large corporations, financial institutions and public-sector entities in Japan, provides custom-designed solutions for each client on a group-wide basis to meet their needs, both financial or non-financial.

For large corporate customers, based on our solid customer relationships and utilizing our global industry knowledge, we offer group-wide financial solutions such as fund management, underwriting of equity and bonds, M&A advisory and risk hedging products, etc., on a global basis to meet their needs in fund-raising, investment, management and financial strategies.

Mizuho Bank and Mizuho Securities have introduced the dual-hat structure in Japan. Through the intersectoral group collaboration, they provide our customers with solutions tailored to their capital management, business strategy and financial strategy.

Mizuho Bank and Mizuho Trust & Banking together provide solutions related to real estate, where we have a leading track record in the industry in Japan. They also work together in the areas of pension, asset securitization, securities management, stock transfer agent, consulting, etc., in response to our customers' diversified needs.

For financial institutions, we offer advisory services and solutions, such as advice on financial strategy and proposals on various investment products, by concentrating our various financial expertise from each group company to meet the increasingly sophisticated and diversified needs of customers.

For public sector customers, as a leading bank with a wealth of experience and a solid track record, we provide optimal financial services group-wide that include funding support as a trustee and underwriter of public bonds and services as a designated financial institution. In addition, in the field of revitalizing rural regions in Japan, an important matter to the Japanese economy, we engage in Public Private Partnerships/Private Finance Initiatives (PPP and PFI) projects in collaboration with regional financial institutions, national and regional government entities and their affiliates.

We will build new relationships with customers and endeavor to realize value co-creation and co-prosperity based on changes in customer needs in response to changes in social and industrial structures.

The environment that our customers are facing is changing rapidly due to such factors as the progress of industry transformation and the society's heightened interest in sustainability. Under such circumstances, we strive to become the most reliable wholesale bank as well as a value co-creation partner for our customers in order to help them achieve sustainable growth by not only providing financing, but also coordinating group-wide resources and setting up different sales frameworks for different industry sectors, and providing solutions with in-depth industry- and product-specific knowledge.

Global Corporate Company

The Global Corporate Company is responsible for customer segments consisting of both Japanese companies operating outside Japan and non-Japanese companies, provides various solutions by taking advantage of our deep understanding of our clients' businesses and our strengths in corporate finance and transaction banking, such as lending and corporate bond underwriting.

For our Japanese corporate customers, we provide integrated support both in and outside Japan to help them expand their overseas operations. We offer highly specialized services that use our advanced financial technologies and expertise. Particularly in Asia, we support Japanese corporate customers developing new markets by offering advisory and other services.

In addition, through our Global 300 Strategy, which involves focusing on a group of approximately 300 blue-chip non-Japanese companies, we are expanding business with non-Japanese corporate customers. We aim to provide LCM/DCM financing and financial solutions to global companies developing business in Asia, by utilizing our high presence in the U.S. capital markets and network in Asian economic regions that have been growing rapidly.

Meanwhile, we are enhancing our channels with customers in order to strengthen the framework to support their business outside Japan. We are forming business alliances with local financial institutions and governmentaffiliated institutions to provide up-to-date local information to our customers. We are also enhancing our service framework to address the diverse business needs of customers. We will aim to build long-term relationships with customers by utilizing business, financial and ESG consulting and our close relationships with the top management of corporate customers based on our know-how and insight regarding each country and industry sector.

In anticipation of future growth constraints, such as the phased implementation of Basel regulations and our foreign currency funding capabilities, we will continue our initiatives such as raise of our profit capabilities by strengthening current business bases and diversifying product lineup, reform of cost structure and adjustment of our business portfolio through selection and concentration.

Global Markets Company

The Global Markets Company is responsible for market-related businesses, engages in sales and trading services for a wide range of customers, from individuals to institutional investors, by offering market products to meet their risk hedging and asset management needs and also conducts ALM and investment business, including stable capital raising and balance sheet management as well as management of portfolios of fixed income, equity and other securities.

To become a top-class Asian player in the global markets, our basic strategy is to enhance our presence in the market so that we can develop the most suitable products and organizational structure based on arising customer needs.

With respect to the sales and trading business, we have improved the profitability of the integrated banking and securities functions, which were led by our branches in the United States and Europe. Meanwhile, we have been seizing opportunities in the domestic market, including those related to currency fluctuations and stock price increases, to increase profits.

We will accelerate the integration of banking and securities functions in Japan and Asia. We aim to further enhance our presence by providing solutions more effectively and improving our trading capabilities through consolidating global risks and setting up electronic trading platforms to meet our customers' diversified needs.

With respect to our ALM and investment business, in the face of significant changes in the market environment, through utilizing methodologies including our advanced early warning control and hedging methodologies, we adjust our asset allocation with flexibility to increase realized profits and accumulate unrealized profits. Through flexible balance sheet management and stable fund raising that take into account changes in the foreign currency deposit-loan ratio, we are supporting our customer's global businesses. We strive for stable and efficient operations on a global basis to contribute to the well-being of the overall business performance of the Mizuho group.

Moreover, we are promoting sustainability in various functions of sales and trading, investment and fund raising businesses.

In addition, we have been working on maintaining and strengthening our competitiveness by enhancing our infrastructure, including next generation trading rooms in anticipation of technological progress and our market system based on strategic management resources allocation and reducing costs, and further strengthening digital literacy of personnel for market business and developing personnel with highly specialized knowledge.

We aim to realize a stable earnings structure in ALM and the investment business and to improve sales and trading services with clearly defined focus areas which enable us to draw on diverse intermediary functions through the market and create diverse value for our customers.

In order to achieve this goal, as a partner with expert knowledge of market mechanisms that has insight into markets, we will aim to enhance our asset allocation and product lineup and aim to establish a stable profit base. At the same time, we will strive to provide appropriate investment opportunities to investors with different risk appetite.

Asset Management Company

The Asset Management Company is responsible for businesses related to asset management, provides products and services that meet the asset management needs of our wide range of customers, from individuals to institutional investors, through the collaboration between the group's banking, trust banking and securities functions as well as Asset Management One Co., Ltd.

For individual customers, we offer investment products that contribute to their medium- to long-term asset formation in order to meet their various needs.

For institutional investors such as pension funds, we make our asset management capabilities more sophisticated and offer comprehensive solution services to meet their diversified and sophisticated asset management needs.

We offer our customers investment products that are best suited to them by strengthening our asset management capabilities in collaboration with our group companies and affiliates such as the New York subsidiary and other foreign subsidiaries of Asset Management One that are established for diversified global investments, Asset Management One Alternative Investments, Ltd. located in Tokyo that selects and offers hedge funds, and Matthews Asia, an independent, privately owned firm and the largest dedicated Asia investment specialist in the United States. In addition, in various product fields, we are focusing on developing and offering products through collaboration with BlackRock, Inc. and Partner Group AG.

By providing these solutions, addressing ESG issues through engagement in responsible investment and seeking efficiency and innovativeness through innovation and operating process reforms, we aim to contribute to the revitalization of financial assets in Japan and realize medium- to long-term growth of our asset management business.

Global Products Unit

The Global Products Unit is in charge of providing investment banking and transaction solution services to customers in a wide range of segments, including individual customers, corporate clients and investors. We aim to respond to customer needs that are becoming sophisticated and diverse by drawing on our high level of expertise in each area, including M&A, real estate, project finance, domestic and foreign payments, asset management and stock transfer agency.

In the investment banking business we provide sophisticated financial solutions mainly in the business areas as follows:

- In the mergers and acquisitions business, with an aim to increase the corporate value of our customers, we offer sophisticated solutions in response to our customers' needs, mainly in the areas of cross-border mergers and acquisitions, business succession and management buyouts.
- In the real estate business, by taking full advantage of our extensive knowledge and skills developed through the collaboration of our group companies, we offer various real estate-backed financing methods and real estate-related investment strategy support.
- In the asset finance business, by strengthening the collaboration between banking, trust banking and securities functions and by arranging customers' asset securitization, we satisfy their demands such as diversification of fund-raising sources and improvement of financial indices achieved by removing assets from their balance sheet.
- In the project finance business, we provide various financial products and services internationally, including long-term loan facilities for large-scale mining and public infrastructure development, and domestically, including loans for renewable energy-related projects and arrangement of PFI/PPP deals.
- In the corporate finance business, we proactively provide a wide variety of fund raising solutions in the syndicated loan and debt and equity capital markets.

In the transaction business we provide various solutions in accordance with customer needs and the character of their business:

- For our corporate customers in the transaction business, we offer various financial services and products such as online banking, cash management solutions, Renminbi-denominated services and trade finance on a global basis.
- For financial institutions and institutional investors, we promote custody, global custody and yen correspondence settlement, asset management and stock transfer agent services.
- In addition, we are further expanding our range of services in collaboration with our group companies and leveraging the latest technological innovations.

As uncertainty persists in the global economy's recovery, we will strive to capture the changes in the environment in a timely manner to provide the best support in order for our customers to reform business structures and increase corporate value.

Furthermore, we will closely collaborate with offices in Japan and around the world to respond with flexibility on a global basis to a diverse range of needs of our customers, especially for cash management, settlements and other transaction banking services, as well as services in the area of project finance. In addition, we are working to provide solutions from a long-term perspective by capturing market trends in various business areas such as sustainability issues and enhancement of payment services in light of digitalization.

Research & Consulting Unit

The Research & Consulting Unit offers a wide variety of solutions with research functions that provide deep analysis, spanning from industrial to macroeconomic analysis and consulting functions that cover many fields, including business strategy.

In the research field, we conduct deep investigations and wide-ranging analyses from macro-economics to industry and corporation trends, and link research and business origination function.

In the consulting field, we also offer a wide range of functions to help solve various issues that companies face, including those regarding management /HR planning/IT strategy and creation of new businesses, as well as social issues within the public sector, including the environment, energy, infrastructure and health care by utilizing financial engineering and digital knowledge.

COVID-19 has been a trigger to a new set of values and behavioral patterns, as well as the acceleration of digitalization. In addition, sustainability has become a growing trend in which corporations become more active in contributing to a carbon-free and recycling-based society. By taking initiatives such as enhancing the sophistication of research and expansion of consultation, we will intend to further contribute to creating new value for our customers and society by utilizing our industry, economic and social expertise, including those in relation to sustainability and digitalization, and by becoming the starting point of value chains of our value creation.

Competition

We engage in banking, trust banking, securities and other businesses related to financial services and face strong competition in all of those areas of businesses.

Our major competitors in Japan include:

- Japan's other major banking groups: Mitsubishi UFJ Financial Group and Sumitomo Mitsui Financial Group.
- Other banking institutions: These include city banks, trust banks, regional banks, shinkin banks (or credit associations), credit cooperatives, agricultural cooperatives, foreign banks and retail-oriented banks.
- Securities companies and investment banks: These include both domestic securities companies and the Japanese affiliates of global investment banks.
- Government financial institutions: These include Japan Finance Corporation, Japan Post Bank, Development Bank of Japan and Japan Bank for International Cooperation.
- Non-bank finance companies: These include credit card issuers, installment shopping credit companies, leasing companies and other non-bank finance companies.
- Asset management companies.
- Other financial service providers, such as those utilize "FinTech."

In global markets, we face competition with other commercial banks and other financial institutions, particularly major global banks and the leading local banks in those financial markets outside Japan in which we conduct business.

Japanese Banking and Securities Industry

Private banking institutions in Japan are normally classified into two categories (the following numbers are based on information published by the Financial Services Agency, available as of June 19, 2021): (i) ordinary banks, of which there were 121, not including foreign commercial banks with banking operations in Japan; and (ii) trust banks, of which there were 13, including Japanese subsidiaries of foreign financial institutions and subsidiaries of Japanese financial institutions.

Ordinary banks consist mainly of city banks and regional banks. City banks, including Mizuho Bank, are based in large cities, operate domestically on a nation-wide scale through networks of branch offices and have strong links with large corporate customers in Japan. In light of deregulation and other competitive factors, however, many of these banks have placed increasing emphasis on other markets, including retail banking, small and medium-sized enterprise banking, international operations and investment banking. Regional banks are mostly based in one of the prefectures of Japan and are generally much smaller in terms of total assets than city banks. In recent years, as a consequence of changes in the business environment, the number of regional banks that integrate their businesses with other regional banks has been increasing. Customers of regional banks, other than local retail customers, include mostly regional enterprises and local public utilities, although regional banks also lend to large corporations. In addition to these types of banks, new retail-oriented banks have emerged in recent years, including Internet banks and banks specializing in placing their ATMs in convenience stores and supermarkets without maintaining a branch network.

Trust banks, including Mizuho Trust & Banking, are engaged in trust services in relation to, among others, money trust, pension trust and real estate trust services, in addition to banking business.

Based on information published by the Financial Services Agency, available as of June 19, 2021, there were 55 foreign banks operating banking businesses in Japan. These banks are subject to a statutory framework similar to the regulations applicable to Japanese domestic banks. Their principal sources of funds come from their overseas head offices or other branches.

A number of government financial institutions, organized in order to supplement the activities of the private banking institutions, have been in the process of business and organizational restructuring in recent years. In October 2008, some of the government financial institutions were consolidated to form Japan Finance Corporation, which mainly provides financing for small and medium-sized enterprises and those engaged in agriculture, forestry and fishery, and also provides export financing for Japanese corporations. In October 2008, Development Bank of Japan, which mainly engages in corporate financing, and Shoko Chukin Bank, which mainly engages in financing for small and medium-sized enterprises, were transformed into joint stock corporations. Japan Housing Finance Agency supports housing loans of private institutions through the securitization of such loans.

In April 2012, Japan Bank for International Cooperation, which provides policy-based finance with a mission to contribute to the sound development of Japan and the international economy and society, was spun off from Japan Finance Corporation and was established as a joint stock corporation wholly owned by the Japanese government.

Another distinctive element of the Japanese banking system is the role of the postal savings system. Postal savings deposits are gathered through the network of governmental post offices scattered throughout Japan, and their balance of deposits totaled over 200 trillion yen in the past. In recent years, the governmental postal business has been in the process of organizational restructuring. In 2003, the governmental postal business was

transferred to Japan Post, a government-owned entity established in the same year, and in 2007, Japan Post was transformed into a government-owned joint stock corporation holding four operating companies including Japan Post Bank, which currently operates as an ordinary bank. In November 2015, the shares of three main companies of the Japan Post group were listed on the Tokyo Stock Exchange, with Japan Post Holdings disposing of approximately 11% of its ownership in the two subsidiaries, while the Japanese government disposed of approximately 11% of its ownership in Japan Post Holdings. Japan Post Holdings plans to initially dispose of its two subsidiaries shares gradually down to approximately 50% ownership. In April 2019, the maximum deposit amount that Japan Post Bank Co., Ltd. may accept increased from 13 million yen in aggregate for ordinary deposits and time deposits to a total of 26 million yen, 13 million yen each for ordinary deposits and time deposits.

In recent years, as a result of technological advances in the digital field called "FinTech," entry from different industries into areas considered to be the inherent business of financial institutions such as settlement services has been increasing.

In the Japanese securities market, a large number of registered entities are engaged in securities businesses, such as sales and underwriting of securities, investment advisory and investment management services. As deregulation of the securities market progressed, several of the country's banking groups have entered into this market through their subsidiaries. In addition, foreign financial institutions have been active in this market.

Supervision and Regulation

Japan

Pursuant to the Banking Act (Ginkou Hou) (Act No. 59 of 1981, as amended), the Prime Minister of Japan has authority to supervise banks in Japan and delegates certain supervisory control over banks in Japan to the Commissioner of the Financial Services Agency. The Bank of Japan also has supervisory authority over banks in Japan, based primarily on its contractual agreements and transactions with the banks.

Financial Services Agency

Although the Prime Minister has supervisory authority over banks in Japan, except for matters prescribed by government order, this authority is generally entrusted to the Commissioner of the Financial Services Agency. Additionally, the position of Minister for Financial Services was established by the Cabinet to direct the Commissioner of the Financial Services Agency and to support the Prime Minister.

Under the Banking Act, the Prime Minister's authority over banks and bank holding companies in Japan extends to various areas, including granting and cancellation of licenses, ordering the suspension of business in whole or in part and requiring submission of business reports or materials. Under the prompt corrective action system, the Financial Services Agency, acting on behalf of the Prime Minister, may take corrective action in the case of failure to meet the minimum capital adequacy ratio or the minimum leverage ratio of banks, bank holding companies, their subsidiaries and companies having special relationships prescribed by the cabinet order. See "Capital Adequacy" below. These actions include requiring a financial institution to formulate and implement reform measures, requiring it to reduce assets or take other specific actions and issuing an order to suspend all or part of its business operations.

In addition, under the capital distribution constraints system introduced in March 2016, the Financial Services Agency, acting on behalf of the Prime Minister, may order a bank holding company or bank to submit and carry out a capital distribution constraints plan. See "Capital Adequacy" below. The capital distribution constraints plan is required to be considered reasonable to restore the capital buffer and include restrictions on capital distributions, such as dividends, share buybacks and bonuses payments, up to a certain amount as determined depending on the level of the capital buffer.

Furthermore, under the Japanese TLAC regulations introduced in March 2019, the Financial Services Agency, acting on behalf of the Prime Minister, may order the bank holding company of a G-SIB in Japan designated as the domestic resolution entity of such G-SIB to submit reports related to improvement of TLAC or may issue a business improvement order to such domestic resolution entity if the external TLAC ratio of the domestic resolution entity or the internal TLAC of its material subsidiaries in Japan fall below the minimum requirements. See "Total Loss Absorbing Capacity" below.

Under the prompt warning system introduced in December 2002, the Financial Services Agency may take precautionary measures to maintain and promote the sound operations of financial institutions, even before those financial institutions become subject to the prompt corrective action system. These measures require a financial institution to reform profitability, credit risk management, stability and cash flow.

The Bank of Japan

The Bank of Japan is Japan's central bank and serves as the principal instrument for the execution of Japan's monetary policy. The principal measures by which the Bank of Japan implements monetary policy are the adjustment of its discount rate, its operations in the open market and the imposition of deposit reserve requirements. Banks in Japan are allowed to obtain borrowings from, and rediscount bills with, the Bank of Japan. Moreover, most banks in Japan maintain current accounts under agreements with the Bank of Japan pursuant to which the Bank of Japan is entitled to supervise, examine and audit the banks. The supervisory functions of the Bank of Japan are intended to enable it to ensure smooth settlement of funds among banks and other financial institutions, thereby contributing to the maintenance of an orderly financial system, whereas the supervisory practices of the Prime Minister or the Commissioner of the Financial Services Agency are intended to maintain the sound operations of banks and promote the security of depositors.

Examination of Banks

The Banking Act authorizes the Prime Minister to inspect banks and bank holding companies in Japan at any time. By evaluating banks' systems of self-assessment, auditing their accounts and reviewing their compliance with laws and regulations, the Financial Services Agency monitors the financial soundness of banks, including the status and performance of their control systems for business activities.

The inspection of banks had been performed pursuant to a Financial Inspection Manual published by the Financial Services Agency, but on December 15, 2017 the Financial Services Agency announced a plan to repeal the Financial Inspection Manual after April 1, 2019 and establish a new framework for bank supervision. In order to upgrade the quality of its supervisory activities, strengthen Japan's financial infrastructure, and to enable the Japanese economy to realize its full potential, the Financial Services Agency embarked on the review of the supervisory approaches. The Financial Services Agency announced the "JFSA's supervisory approaches — Replacing checklists with engagement" in June 2018, and is committed to continuous improvement of the supervisory approaches through dialogue with financial institutions, etc. by using theme-specific reports, etc. Based on this, the Financial Services Agency repealed the Financial Inspection Manual, including the appendix that was referred to for self-assessment and determining the write-off and allowance.

In addition to individual financial institutions, the Financial Services Agency also supervises financial groups as a whole based on its Guidelines.

The Bank of Japan also conducts examinations of banks. The examinations are normally conducted once every few years, and involve such matters as examining asset quality, risk management and reliability of operations. Through these examinations, the Bank of Japan seeks to identify problems at an early stage and give corrective guidance where necessary.

In March 2021, the Financial Services Agency and the Bank of Japan released the "Initiatives for strengthening the cooperation between the Financial Services Agency and the Bank of Japan," which aims to

increase efficiency and reduce the burden on financial institutions without compromising the comprehensiveness of the regulation. To achieve this, the two institutions would strengthen cooperation among their regulation schemes including the inspections and supervision by the Financial Services Agency, as well as the on-site inspections and off-site monitoring conducted by the Bank of Japan.

In addition, the Securities and Exchange Surveillance Commission examines banks in connection with their financial instruments business activities in accordance with the Financial Instruments and Exchange Act of Japan (Kinyu Shouhin Torihiki Hou) (Act No. 25 of 1948, as amended).

Examination and Reporting Applicable to Shareholders

Under the Banking Act, a person who intends to hold 20% (in certain exceptional cases, 15%) or more of the voting rights of a bank is required to obtain prior approval of the Commissioner of the Financial Services Agency. In addition, the Financial Services Agency may request reports or submission of materials from, or inspect, any principal shareholder who holds 20% (in certain exceptional cases, 15%) or more of the voting rights of a bank, if necessary in order to secure the sound and appropriate operation of the business of such bank. Under limited circumstances, the Financial Services Agency may order such principal shareholder to take such measures as the Financial Services Agency deems necessary.

Furthermore, under the Banking Act, any person who becomes a holder of more than 5% of the voting rights of a bank holding company or bank must report its ownership of voting rights to the director of the relevant local finance bureau within five business days. In addition, a similar report must be made in respect of any subsequent change of 1% or more in any previously reported holding or any change in material matters set forth in reports previously filed, with some exceptions.

Deposit Insurance System

Under the Deposit Insurance Act (Yokin Hoken Hou) (Act No. 34 of 1971, as amended), depositors are protected through the Deposit Insurance Corporation in cases where financial institutions fail to meet their obligations. The Deposit Insurance Corporation is supervised by the Prime Minister and the Minister of Finance. Subject to limited exceptions, the Prime Minister's authority is entrusted to the Commissioner of the Financial Services Agency.

The Deposit Insurance Corporation receives annual insurance premiums from insured banks. The effective premium rate from April 2021, which is the weighted average of the rates for deposits that bear no interest, are redeemable upon demand and are used by depositors primarily for payment and settlement purposes, and for other deposits, is 0.031%.

The insurance money may be paid out in case of a suspension of deposit repayments, banking license revocation, dissolution or bankruptcy of the bank. Pay outs are generally limited to a maximum of ¥10 million of principal amount, together with any interest accrued with respect to each depositor. Only non-interest bearing deposits, redeemable on demand and used by depositors primarily for payment and settlement functions are protected in full.

Participation in the deposit insurance system is compulsory for city banks (including Mizuho Bank), regional banks, trust banks (including Mizuho Trust & Banking), credit associations and co-operatives, labor banks and other financial institutions.

Governmental Measures to Treat Troubled Institutions

Under the Deposit Insurance Act, a Financial Reorganization Administrator can be appointed by the Prime Minister if the bank is unable to fully perform its obligations with its assets or may suspend or has suspended

repayment of deposits. The Financial Reorganization Administrator will take control of and dispose of the assets of the bank and search for another institution willing to take over its business. Its business may also be transferred to a "bridge bank" established by the Deposit Insurance Corporation for the purpose of the temporary maintenance and continuation of operations of these types of institutions, and the bridge bank will seek to transfer the bank's assets to another financial institution or dissolve the bank. The financial aid provided by the Deposit Insurance Corporation to assist another financial institution with succeeding the failed bank's business may take the form of a monetary grant, loan or deposit of funds, purchase of assets, guarantee or assumption of debts, subscription of preferred stock or subordinated bonds, lending of subordinated loans, or loss sharing.

Where the Prime Minister recognizes that the failure of a bank which falls into any of (i) through (iii) below may cause an extremely grave problem in maintaining the financial order in Japan or the region where such bank is operating ("systemic risk"), without taking any of the measures described in (i) through (iii) below, the Prime Minister may confirm (nintei) to take any of the following measures, after the deliberation at the Financial Crisis Management Meeting: (i) if the bank does not fall into either of the banks described in (ii) or (iii), the Deposit Insurance Corporation may subscribe for shares or subordinated bonds of, or lend subordinated loans to the bank, or subscribe for shares of the bank holding company of the bank, in order to enhance capital adequacy of the bank (item 1 measures (dai ichigo sochi)); (ii) if the bank is likely to suspend or has suspended repayment of deposits or is unable to fully perform its obligations with its assets, financial aid exceeding the pay-off cost may be available to such bank (item 2 measures (dai nigo sochi)); and (iii) if the bank is likely to suspend or has suspended repayment of deposits and is unable to fully perform its obligations with its assets, and the systemic risk cannot be avoided by the measure mentioned in (ii) above, the Deposit Insurance Corporation may acquire all of the bank's shares (item 3 measures (dai sango sochi)). The expenses for implementation of the above measures will be borne by the bank industry, with an exception under which the Government of Japan may provide partial subsidies for such expenses.

New orderly and effective resolution regimes for financial institutions have been discussed internationally and "Key Attributes of Effective Resolution Regimes for Financial Institutions" was published by the Financial Stability Board in November 2011 and endorsed by the G20 leaders at the Cannes summit held in November 2011. Reflecting this global trend, pursuant to certain amendments to the Deposit Insurance Act that were promulgated in June 2013 and became effective on March 6, 2014, a new resolution regime was introduced in Japan.

Under the new resolution regime stipulated in the amendments to the Deposit Insurance Act and implementing ordinances thereunder, which became effective on March 6, 2014, financial institutions including banks, insurance companies and securities companies and their holding companies, are subject to the regime.

Further, under the new resolution regime, among other things, where the Prime Minister recognizes that the failure of a financial institution which falls into either (a) or (b) below may cause significant disruption in the financial markets or other financial systems in Japan without taking any of the measures described in (a) (specified item 1 measures)(tokutei dai ichigo sochi) stipulated in Article 126-2, Paragraph 1, Item 1 of the Deposit Insurance Act or the measures described in (b) (specified item 2 measures)(tokutei dai nigo sochi) stipulated in Article 126-2, Paragraph 1, Item 2 of the Deposit Insurance Act, the Prime Minister may confirm (specified confirmation)(tokutei nintei) to take any of the following measures, after the deliberation at the Financial Crisis Management Meeting; (a) if the financial institution does not fall into a financial institution which is unable to fully perform its obligations with its assets, the Deposit Insurance Corporation shall supervise the operation of the business of and the management and disposal of assets of that financial institution (tokubetsu kanshi), and may provide it with loans or guarantees necessary to avoid the risk of significant disruption in the financial systems in Japan (shikin no kashitsuke tou), or subscribe for shares or subordinated bonds of, or lend subordinated loans to the financial institutions (tokutei kabushiki tou no hikiuke tou), in each case to be taken as necessary taking into consideration of the financial conditions of the financial institution; and (b) if the financial institution is or is likely to be unable to fully perform its obligations with its assets or has suspended or is likely to suspend repayment of its obligations, the Deposit Insurance Corporation shall supervise that financial

institution (tokubetsu kanshi), and may provide financial aid necessary to assist merger, business transfer, corporate split or other reorganization in respect to such failed financial institution (tokutei shikin enjo). The expenses for implementation of the measures under this regime will be borne by the financial industry, with an exception under which the Government of Japan may provide partial subsidies for such expenses. If a measure set out in (b) above is determined to be taken with respect to a financial institution, the Prime Minister may order that the financial institution's operation and assets be under the special control (tokutei kanri) of the Deposit Insurance Corporation. The business or liabilities of the financial institution subject to the special supervision (tokubetsu kanshi) or special control (tokutei kanri) by the Deposit Insurance Corporation as set forth above may also be transferred to a "bridge bank" established by the Deposit Insurance Corporation for the purpose of the temporary maintenance and continuation of operations of, or repayment of the liabilities to another financial institutions, and the bridge bank will seek to transfer the bank's business or liabilities to assist merger, business transfer, corporate split or other reorganization in respect to the financial institution set out in (b) above may take the form of a monetary grant, loan or deposit of funds, purchase of assets, guarantee or assumption of debts, subscription of preferred stock or subordinated bonds, lending of subordinated loan, or loss sharing.

If the Deposit Insurance Corporation has provided such financial assistance, the Prime Minister may designate the movable assets and claims of the failed financial institution as not subject to attachment under Article 126-16 of the Deposit Insurance Act, and such merger, business transfer, corporate split or other reorganization may be conducted outside of the court-administrated insolvency proceedings.

If the financial institution subject to the special supervision or the special control by the Deposit Insurance Corporation as set forth above is or is likely to be unable to fully perform its obligations with its assets or has suspended or is likely to suspend repayment of its obligations, the financial institution may transfer all or a material portion of its business or all or a portion of shares of its subsidiaries or implement corporate split or certain other corporate actions with court permission in lieu of any shareholder resolutions under Article 126-13 of the Deposit Insurance Act. In addition, the Deposit Insurance Corporation must request other financial institution creditors of the failed financial institution to refrain from exercising their rights against the failed financial institution until measures necessary to avoid the risk of significant disruption to the financial system in Japan have been taken, if it is recognized that such exercise of their rights is likely to make it difficult to conduct an orderly resolution of the failed financial institution.

According to the announcement made by the Financial Services Agency in March 2014, (i) Additional Tier 1 instruments and Tier 2 instruments under Basel III issued by a bank must be written down or converted into common shares when the Prime Minister confirms that item 2 measures (dai nigo sochi), item 3 measures (dai sango sochi) or specified item 2 measures (tokutei dai nigo sochi) need to be applied to the bank, and (ii) Additional Tier 1 instruments and Tier 2 instruments under Basel III issued by a bank holding company must be written down or converted into common shares when the Prime Minister confirms that specified item 2 measures (tokutei dai nigo sochi) need to be applied to the bank holding company must be written down or converted into common shares when the Prime Minister confirms that specified item 2 measures (tokutei dai nigo sochi) need to be applied to the bank holding company.

Further, under a possible model of Single Point of Entry ("SPE") resolution described in the Japanese TLAC regulations published by the Financial Services Agency in March 2019, if the Financial Services Agency determines that a material subsidiary in Japan of a Japanese financial institution that is a G-SIB is non-viable due to material deterioration of its financial condition after recognizing that it is or is likely to be unable to fully perform its obligations, and issues an order concerning restoration of financial soundness, including recapitalization and restoration of liquidity of such material subsidiary, to the resolution entity in Japan of such financial institution, the material subsidiary's internal TLAC instruments will be written off or, if applicable, converted into equity in accordance with the applicable terms of such internal TLAC instruments. Following the write-off or conversion of internal TLAC instruments, if the Prime Minister recognizes that the resolution entity in Japan of the financial institution is or is likely to be unable to fully perform its obligations, and is a suspended or is likely to suspend, repayment of its obligations, the material subsidiary is not material subsidiary, the resolution entity in Japan of such financial institution, the material subsidiary is internal TLAC instruments. Following the write-off or conversion of internal TLAC instruments, if the Prime Minister recognizes that the resolution entity in Japan of the financial institution is or is likely to be unable to fully perform its obligations with its assets, or other investment

in, its material subsidiaries that are designated by the Financial Services Agency as being systemically important or that are subject to TLAC requirements or similar requirements imposed by a relevant foreign authority, becoming subject to loss absorption or otherwise, and further recognizes that the failure of such resolution entity is likely to cause a significant disruption to the Japanese financial market or system, the Prime Minister may, following deliberation by the Financial Crisis Management Meeting, confirm that specified item 2 measures (tokutei dai nigo sochi) need to be applied to the resolution entity for its orderly resolution.

Recovery and Resolution Plan

In November 2020, the Financial Stability Board published the latest list of G-SIBs. The list is annually updated by the Financial Stability Board in each November, and the list as of November 2020 continues to include us. A recovery and resolution plan must be put in place for each G-SIB and be regularly reviewed and updated. In Japan, under the Comprehensive Guidelines for Supervision of Major Banks, etc., as part of crisis management, financial institutions identified as G-SIBs must prepare and submit a recovery plan, which includes the triggers to implement the recovery plan and an analysis of recovery options, to the Financial Services Agency, and the Financial Services Agency must prepare a resolution plan for each G-SIB.

Capital Injection by the Government

The Strengthening Financial Functions Act (Kinyu Kinou no Kyouka no tame no Tokubetsu Sochi ni kansuru Houritsu) (Act No. 128 of 2004) was enacted on June 18, 2004 in order to establish a scheme of public money injection into financial institutions and thereby enhance the soundness of such financial institutions on or prior to March 31, 2008 and revitalize economic activities in the regions where they do business. On December 17, 2008, certain amendments to the Strengthening Financial Functions Act took effect. These amendments relaxed certain requirements for public money injection into Japanese banks and bank holding companies and other financial institutions under the prior scheme and extended the period of application therefor, which had expired on March 31, 2008, to March 31, 2012. These amendments aim to promote not only the soundness of such financial institutions but also the extension of loans or other forms of credit to small and medium-sized enterprises in order to revitalize local economies. In response to the Great East Japan Earthquake, the law was amended in June 2011 to extend the period for application to March 31, 2017 and to include special exceptions for disaster-affected financial institutions. In 2016, the law was further amended to extend the period for application to March 31, 2022. Furthermore, in order to strengthen business bases of financial institutions by addressing the effects resulting from COVID-19 and preventive measures against the coronavirus pandemic, the law was amended in June 2020 to extend the period for application to March 31, 2026 and special exceptions were established for financial institutions that need to improve their capital adequacy due to the adverse effects of COVID-19. None of the financial institutions within the Mizuho group are subject to such special exceptions. In May 2021, certain amendments to the Strengthening Financial Functions Act were promulgated, and will become effective by July 2021, which, in order to sustain the financial functions for the revitalization of local economies in regions where the population is decreasing, etc., will establish a grant scheme to support financial institutions that aim to drastically strengthen their business foundation by mergers and other business integration. Application for the grant is open until March 31, 2026.

Bank Holding Companies

Under the amendments to the Banking Act, which became effective from April 2017, a bank holding company is required to administrate the businesses of the bank holding company group and is, in principle, prohibited from carrying out businesses other than administrating such businesses and matters incidental to such businesses; however, given prior approval of the Prime Minister, a bank holding company may carry out certain operations common to its group companies so as to improve the efficiency of their operations. Business activities for subsidiaries of bank holding companies are limited to finance-related businesses and incidental businesses.

The Anti-Monopoly Act (Shiteki Dokusen no Kinshi oyobi Kousei Torihiki no Kakuho ni kansuru Houritsu) (Act No. 54 of 1947, as amended) prohibits a bank from holding more than 5% of another company's voting

rights. This does not apply to a bank holding company, although the bank holding company is subject to general shareholding restrictions under the Anti-Monopoly Act. The Banking Act does, however, in principle, prohibit a bank holding company and its subsidiaries, on an aggregate basis, from holding more than 15% (in contrast to 5% in the case of a bank and its subsidiaries) of the voting rights of certain types of companies not permitted to become subsidiaries of bank holding companies. Despite the foregoing shareholding restrictions, under the amendments to the Banking Act, which became effective from April 2017, bank holding companies and banks, with prior approval of the Prime Minister, can acquire and own voting rights of companies whose businesses contribute or are expected to contribute to the increased sophistication of the banking business or the enhancement of customer convenience by utilizing information and communication technology ("advanced banking service company") that exceed the threshold of the voting rights described above. In May 2021, certain amendments to the Banking Act were promulgated, and will become effective by November 2021, under which the businesses that contribute to the support and creation of sustainable societies, including revitalization of local economies, are added to the businesses of the advanced banking service company, and the standards for the permission applicable to certain sector businesses are expected to be relaxed.

Financial Instruments and Exchange Act

The Financial Instruments and Exchange Act (Kinyu Shouhin Torihiki Hou) requires Mizuho Financial Group to file with the Director General of the Kanto Local Finance Bureau an annual securities report including consolidated and non-consolidated financial statements in respect of each financial period, supplemented by quarterly and extraordinary reports.

Under the Financial Instruments and Exchange Act, registered Financial Instruments Business Operators (kinyu-shouhin torihiki gyousha), such as Mizuho Securities, as well as Registered Financial Institutions (touroku kinyu kikan), such as Mizuho Bank and Mizuho Trust & Banking, are required to provide customers with detailed disclosure regarding the financial products they offer and take other measures to protect investors, including a delivery of explanatory documents to such customers prior to and upon the conclusion of transactional agreements.

Financial Instrument Business Operators and Registered Financial Institutions are subject to the supervision of the Financial Services Agency pursuant to delegation by the Prime Minister of Japan. Some of the supervisory authority of the Financial Services Agency is further delegated to the Securities and Exchange Surveillance Commission, which exercises its supervisory power over such registered institutions by conducting site inspections and requesting information necessary for such inspections. Non-compliance or interference with such inspection may result in such registrants being subject to criminal penalty under the Financial Instruments and Exchange Act.

Certain amendments to the Financial Instruments and Exchange Act and the Banking Act, which came into effect in June, 2009, revamped the firewall regulations regarding the holding of concurrent offices or posts among banks, securities firms and insurance firms and required banks, securities firms and insurance firms to establish systems for managing conflicts of interest in order to protect customers' interests and expanded the types of business services that banks and certain other financial firms can provide. In March 2021, the draft amendments to the Cabinet Office Ordinance under the Financial Instruments and Exchange Act were published, which would relax the firewall regulations to allow non-public information, etc. of foreign company customers to be shared within a financial group.

Sales of Financial Products

As a result of financial deregulation, more financial products, including highly structured and complicated products, can now be more freely marketed to customers. In response to this, the Act of Sales of Financial Products (Kinyu Shouhin no Hanbai tou ni kansuru Houritsu) (Act No. 101 of 2000, as amended), effective from April 2001, introduced measures to protect financial service customers by: requiring financial service providers

to provide customers with certain important information, including risks with respect to deficit of principal associated with the financial products they offer and any restrictions on the period for exercising rights or the period for rescission, unless the customers fall within the ambit of professional investors or express their intent to the contrary; and holding financial service providers liable for damages caused by a failure to follow those requirements. The amount of loss of principal is refutably presumed to be the amount of damages. Additionally, the law requires financial service providers to follow certain regulations on solicitation measures as well as to endeavor to solicit customers in an appropriate manner and formulate and publicize a solicitation policy.

In June 2020, certain amendments to the law were promulgated, and will become effective within one and a half years from the date of promulgation, by which amendments the name of the law will be changed to "the Act of Provision of Financial Services (Kinyu Sabisu no Teikyou ni kansuru Houritsu)" and the "financial services intermediary business" will be newly introduced thereunder. Under a single registration for financial services intermediary business, registrants will become able to provide intermediary services of each of banking, securities and insurance. The amendments to the law will not require any provider of financial services intermediary business to belong to a specific financial institution, but will impose certain regulations to protect customers, including limitations on the type of services that they may provide, prohibitions on the acceptance of assets of customers and the lodging of a security deposit.

Self-Assessment and Reserves

Financial institutions are required to establish a self-assessment program that complies with related laws such as the Financial Reconstruction Act (Kinyu Kinou no Saisei no tameno Kinkyu Sochi ni kansuru Houritsu) (Act No. 132 of 1998, as amended). Financial institutions are required to analyze their assets, giving due consideration to accounting principles and other applicable rules, and to classify their assets into four categories according to asset recovery risk and risk of impairment based on the classification of the obligor (normal obligors, watch obligors, intensive control obligors, substantially bankrupt obligors and bankrupt obligors), taking into account the likelihood of repayment and the risk of impairment to the value of the assets. The results of self-assessment should be reflected in the write-off and allowance according to the standard established by financial institutions pursuant to the guidelines issued by the Japanese Institute of Certified Public Accountants, etc. Based on the results of the self-assessment, financial institutions may establish reserve amounts for their loan portfolio as may be considered adequate at the relevant balance sheet date, even if all or part of such reserves may not be immediately tax deductible under Japanese tax law.

A bank is, in principle, required to determine probable losses by multiplying the amount of claims by the classification of obligors by probable loss ratio, and establish general reserves equivalent to such probable losses for normal obligors and watch obligors (including control obligors). For intensive control obligors, substantially bankrupt obligors and bankrupt obligors, specific reserves corresponding to the amount of bad debt of each obligor are required to be established.

In addition, in December 2019, the Financial Services Agency announced the "JFSA's supervisory approaches to lending business and loan loss provisioning," which sets forth fundamental policies concerning estimates that more accurately reflects recognized credit risks to establish reserves taking into account the lending policy of each bank and actual financial status of each obligor, using the aforementioned reserves practice as a starting point.

Credit Limits

The Banking Act restricts the aggregate amount of exposure to any single customer or customer group for the purposes of avoiding excessive concentration of credit risks and promoting the fair and extensive utilization of bank credit. The limits applicable to a bank holding company and bank with respect to their aggregate exposure to any single customer or customer group are established by the Banking Act and regulations thereunder. The Banking Act and the related regulations were amended, which became effective from December

2014, to tighten the previous restrictions to meet international standards. As a result of these amendments, the credit limit for a single customer or a customer group was set at 25% of the total qualifying capital, with certain adjustments, of the bank holding company or bank and its subsidiaries and affiliates. In addition, in light of the Basel Committee on Banking Supervision's final standard regarding the larger exposure framework published in April 2014, further amendments to the cabinet order and related regulations under the Banking Act became effective in April 2020, which tighten the credit limit applicable to (i) the bank holding companies and banks with international operations for a single customer or a customer group at 25% of the Tier 1 capital, instead of the total qualifying capital, and (ii) a Japanese G-SIBs such as us for another G-SIB at 15% of its Tier 1 capital, and introduced a look-through approach concerning credit to funds and securitized products, and require recognition of the amount of exposures reduced by credit risk mitigation methods as exposures to credit risk mitigation providers.

Restriction on Shareholdings

The Act Concerning Restriction on Shareholdings by Banks (Ginkou tou no Kabushiki tou no Hoyu no Seigen tou ni kansuru Houritsu) (Act No. 131 of 2001, as amended) requires Japanese banks (including bank holding companies) and their subsidiaries to limit the aggregate market value (excluding unrealized gains, if any) of their holdings in equity securities to an amount equal to 100% of their Tier 1 capital in order to reduce exposure to stock price fluctuations.

Share Purchase Program

The Banks' Shareholdings Purchase Corporation was established in January 2002 in order to purchase shares from banks and other financial institutions until September 30, 2006 pursuant to the Act Concerning Restriction on Shareholdings by Banks. The Banks' Shareholdings Purchase Corporation is allowed to resume purchases of shares held by financial institutions as well as shares of financial institutions held by non-financial institutions, up to a maximum amount of ¥20 trillion between March 12, 2009 and March 31, 2022. The Banks' Shareholdings Purchase Corporation purchased ¥1,640.8 billion of shares during the period from March 12, 2009 through March 31, 2021. The Banks' Shareholdings Purchase Corporation will dispose of the purchased shares by March 31, 2032, the end of the duration of the Banks' Shareholdings Purchase Corporation, by taking into consideration the effects on the stock market. In May 2021, certain amendments to the Act Concerning Restriction on Shareholdings by Banks were promulgated, and will become effective by November 2021, under which the abovementioned ends of the purchase period and the duration of the Banks' Shareholdings Purchase Corporation will be extended to March 31, 2026 and March 31, 2036, respectively.

The Bank of Japan also purchased ¥387.8 billion of shares held by banks and other financial institutions during the period from February 23, 2009 through April 30, 2010. The Bank of Japan will dispose of the purchased shares between April 2016 and March 31, 2026, by taking into consideration the effects on the stock market.

Capital Adequacy

The capital adequacy guidelines applicable to Japanese banks and bank holding companies with international operations supervised by the Financial Services Agency closely follow the risk-adjusted approach proposed by the Bank for International Settlements and are intended to further strengthen the soundness and stability of Japanese banks. Under the risk-based capital framework of these guidelines, balance sheet assets and off-balance-sheet exposures are assessed according to broad categories of relative risk, based primarily on the credit risk of the counterparty, country transfer risk and the risk regarding the category of transactions.

In December 2010, the Basel Committee on Banking Supervision issued its Basel III rules text, which builds on the International Convergence of Capital Measurement and Capital Standards document ("Basel II"), to strengthen the regulation, supervision, and risk management of the banking sector. Basel III text presents the

details of global regulatory standards on bank capital adequacy and liquidity. The rules text sets out higher and better-quality capital, better risk coverage, the introduction of a leverage ratio as a backstop to the risk-based requirement, measures to promote the build-up of capital that can be drawn down in periods of stress, and the introduction of two global liquidity standards. For further information of the leverage ratio and the two global liquidity standards, see "Leverage Ratio" and "Liquidity" below, respectively.

The Financial Services Agency's revisions to its capital adequacy guidelines became effective from March 31, 2013, which generally reflect rules in the Basel III text that have been applied from January 1, 2013.

Under the revised guidelines, the minimum capital adequacy ratio is 8% on both a consolidated and non-consolidated basis for banks with international operations, such as Mizuho Bank and Mizuho Trust & Banking or on a consolidated basis for bank holding companies with international operations, such as Mizuho Financial Group. Within the minimum capital adequacy ratio, the Common Equity Tier 1 capital requirement is 4.5% and the Tier 1 capital requirement is 6.0%.

Japanese banks with only domestic operations and bank holding companies the subsidiaries of which operate only within Japan are subject to the revised capital adequacy guidelines that have been applied from March 31, 2014, and those banks and bank holding companies are required to have a minimum Core Capital ratio of 4%. However, those banks and bank holding companies that apply the internal rating based approach are required to have a minimum Common Equity Tier 1 ratio of 4.5% on both a consolidated and non-consolidated basis, calculated on the assumption that the banks and bank holding companies are those with international operations.

Under the revised capital adequacy guidelines based on the Basel III rules that have been applied to banks and bank holding companies each with international operations from March 31, 2013, there are regulatory adjustments such as goodwill and other intangibles, deferred tax assets, investments in the capital of banking, financial and insurance entities etc. shall be deducted under certain conditions for the purpose of calculating capital adequacy ratios, and the requirements of regulatory adjustments were enhanced under the revised capital adequacy guidelines. For example, under the capital adequacy guidelines prior to the revision thereto under the Basel III rules, the maximum amount of net deferred tax assets under Japanese GAAP that major Japanese banks, including bank holding companies, could record without diminishing the amount of Tier 1 capital for purposes of calculating capital adequacy ratio was 20% of Tier 1 capital. Under the revised capital adequacy guidelines based on the Basel III rules, deferred tax assets that arise from temporary differences will be recognized as part of Common Equity Tier 1 capital, with recognition capped at 10% of Common Equity Tier 1 capital under certain conditions, while other deferred tax assets, such as those relating to net loss carryforwards, will be deducted in full from Common Equity Tier 1 capital net of deferred tax liabilities.

In November 2015, the Financial Services Agency published revised capital adequacy guidelines and related ordinances to introduce the capital buffer requirements under the Basel III rules for Japanese banks and bank holding companies with international operations, which include the capital conservation buffer, the countercyclical buffer and the additional loss absorbency requirements for G-SIBs and domestic systemically important banks ("D-SIBs"). These guidelines have become effective on March 31, 2016. The capital conservation buffer, the countercyclical capital buffer and the additional loss absorption capacity requirement for G-SIBs and D-SIBs must be met with Common Equity Tier 1 capital under the revised guidelines, and if such buffer requirements are not satisfied, a capital distribution constraints plan is required to be submitted to the Financial Services Agency and carried out. The capital conservation buffer is 2.5% from March 2019. In addition, subject to national discretion by the respective regulatory authorities, if the relevant national authority judges a period of excess credit growth to be leading to the build-up of system-wide risk, a countercyclical capital buffer ranging from 0% to 2.5% would also be imposed on banking organizations. The countercyclical capital buffer is a weighted average of the buffers deployed across all the jurisdictions to which the banking organization has credit exposures. Further, we were designated as both a G-SIB and D-SIB, and the additional loss absorption capacity requirement

was the same as that imposed by the Financial Stability Board, which is 1.0% from March 2019. The Basel Committee on Banking Supervision ("BCBS") published the newsletter with regard to the usability of these buffers and emphasized that these buffers are designed to be usable. While each of these buffers seek to mitigate specific risks, they share similar design features and are all underpinned by the following objectives: (i) absorbing losses in times of stress by having an additional overlay of capital that is above minimum requirements and that can be drawn down; and (ii) helping to maintain the provision of key financial services to the real economy in a downturn by reducing incentives for banks to deleverage abruptly and excessively.

Under the capital adequacy guidelines, banks and bank holding companies each with international operations are required to measure and apply capital charges with respect to their credit risk, market risk and operational risk.

Under the guidelines, banks and bank holding companies have several choices for the methodologies to calculate their capital requirements for credit risk, market risk and operational risk. Approval of the Financial Services Agency is necessary to adopt advanced methodologies for calculation, and Mizuho Financial Group started to apply the AIRB approach for the calculation of credit risk from the fiscal year ended March 31, 2009 and also apply the AMA for the calculation of operational risk from September 30, 2009.

In December 2017, BCBS published the finalized Basel III reforms endorsed by the Group of Central Bank Governors and Heads of Supervision. The finalized reforms complement the initial phase of Basel III reforms set forth above, seek to restore credibility in the calculation of risk-weighted assets and improve the comparability of banks' capital ratios. Such reforms include the following elements:

- a revised standardized approach for credit risk, which is designed to improve the robustness and risk sensitivity of the existing approach;
- revisions to the internal ratings-based approach for credit risk, where the use of the most advanced internally modelled approaches for low-default portfolios will be limited;
- revisions to the credit valuation adjustment (CVA) framework, including the removal of the internally modelled approach and the introduction of a revised standardized approach;
- a revised standardized approach for operational risk, which will replace the existing standardized approaches and the advanced measurement approaches;
- revisions to the capital floor, under which banks' risk-weighted assets generated by internal models must be no lower than 72.5% of the total risk-weighted assets as calculated using only the standardized approaches under the revised Basel III framework; and
- requirements to disclose their risk-weighted assets based on the standardized approaches.

In addition, under the finalized Basel III reforms, G-SIBs are required to meet a leverage ratio buffer, which will take the form of a Tier 1 capital buffer set at 50% of the applicable G-SIB's risk-weighted capital buffer, and various refinements are made to the definition of the leverage ratio exposure measure based on the text of the leverage ratio framework issued by the BCBS in January 2014.

In March 2020, the Basel Committee's oversight body, the Group of Central Bank Governors and Heads of Supervision ("GHOS"), announced a deferral of the implementation date of the finalized Basel III reform by one year to increase operational capacity of banks and supervisors to respond to COVID-19. As a result, it will mainly take effect from January 1, 2023, and the revisions to the capital floor will be phased in from January 1, 2023, with the initial capital floor of 50%, and will be fully implemented at 72.5% from January 1, 2028. Following such announcement, the Financial Services Agency announced on March 30, 2020 that the Basel III finalization framework is scheduled to be implemented in Japan from March 2023. Furthermore, it published its draft regulatory policy directions for the implementation of the Basel III finalization framework in Japan on December 24, 2020 and the draft amendments to the regulatory notices regarding operational risk under the Basel III finalization framework on March 31, 2021.

For further information regarding capital adequacy, see "Item 5. Operating and Financial Review and Prospects—Capital Adequacy—Regulatory Capital Requirements."

Leverage Ratio

The leverage ratio framework is critical and complementary to the risk-based capital framework that will help ensure broad and adequate capture of both on- and off-balance sheet sources of banks' leverage. This simple, non-risk-based measure will restrict the build-up of excessive leverage in the banking sector to avoid destabilizing deleveraging processes that can damage the broader financial system and the economy. Implementation of the leverage ratio requirements began with bank-level reporting to national supervisors of the leverage ratio and its components, and public disclosure is required from January 2015. Basel III's leverage ratio is defined as the "capital measure" (numerator) divided by the "exposure measure" (denominator) and is expressed as a percentage. The capital measure is defined as Tier 1 capital, and the minimum leverage ratio is defined as 3%. The Financial Services Agency applied the requirement from March 31, 2019 to meet the minimum leverage ratio for bank holding companies and banks with international operations.

The implementation of the leverage ratio requirements under the finalized definition of the leverage ratio exposure measure and the leverage ratio buffer requirement for G-SIBs, were deferred for one year according to the deferral of Basel III implementation announced by GHOS described above. They will take effect from January 1, 2023.

In June 2020, in coordination with the monetary policy of the Bank of Japan in response to the impact of the COVID-19, the Financial Services Agency published amendments to the leverage ratio regulations which introduced the temporary measure to exclude amounts of deposits to the Bank of Japan from calculation of the leverage ratio from June 30, 2020 to March 31, 2021. In March 2021, the implementation period of this temporary measure was extended for one year until March 31, 2022.

For further information regarding the leverage ratio, see "Item 5. Operating and Financial Review and Prospects—Capital Adequacy—Regulatory Capital Requirements."

Liquidity

There are two minimum standards for funding liquidity: LCR and NSFR (each as defined below).

The liquidity coverage ratio ("LCR") is intended to promote resilience to potential liquidity disruptions over a thirty-day horizon and help ensure that global banks have sufficient, unencumbered, high-quality liquid assets ("HQLA") to offset the net cash outflows it could encounter under an acute short-term stress scenario. The GHOS agreed on a revised LCR standard on January 6, 2013, and the BCBS issued the text of the revised LCR standard on January 7, 2013. The LCR guidelines of the Financial Services Agency, which reflect the rules in such text, have been applied to banks and bank holding companies with international operations from March 31, 2015. Under the LCR guidelines, LCR is defined as the ratio obtained by dividing the sum of the amounts of HQLA by the amount of net cash outflows, each as defined in and calculated pursuant to such guidelines. In accordance with the LCR standard under the LCR guidelines, the stock of unencumbered HQLA is to constitute "level 1" assets, which include cash, central bank reserves and certain marketable securities backed by sovereigns and central banks, and "Level 2" assets, which include certain government securities covered bonds, corporate debt securities and, to a limited extent, lower-rated corporate bonds, residential mortgage-backed securities and equities that meet certain conditions. "Level 2" assets are subject to certain haircuts based on types of securities and credit ratings. The minimum LCR under the LCR guidelines is 100% on both a consolidated and non-consolidated basis for banks with international operations or on a consolidated basis for bank holding companies with international operations. The BCBS issued final requirements for LCR-related disclosures on January 12, 2014, and the LCR disclosure guidelines of the Financial Services Agency, which reflect such requirements, have been applied to banks and bank holding companies with international operations from

June 30, 2015. The LCR disclosure guidelines require such banks and bank holding companies to disclose their LCR in common templates starting from information as of June 30, 2015.

The net stable funding ratio ("NSFR") requires a minimum amount of stable sources of funding at a bank relative to the liquidity profiles of the assets, as well as the potential for contingent liquidity needs arising from off-balance sheet commitments, over a one-year horizon. The BCBS finalized the NSFR framework in October 2014. The Financial Services Agency has postponed the introduction of the NSFR as a minimum standard in Japan in light of the implementation status in other countries, but in March 2021, it published the amendments to the regulatory notices and guidelines pertaining to liquidity ratio requirements under which the NSFR will be introduced in Japan with effect from September 30, 2021. Under the NSFR guidelines, NSFR is defined as the ratio obtained by dividing the sum of the amounts of available stable funding by the amount of required stable funding, each as defined in and calculated pursuant to such guidelines. The minimum NSFR under the NSFR guidelines is 100% on both a consolidated and non-consolidated basis for banks with international operations or on a consolidated basis for bank holding companies with international operations. The BCBS issued final requirements for NSFR-related disclosures on June 22, 2015, and the NSFR disclosure guidelines of the Financial Services Agency, which reflect such requirements, will be applied to banks and bank holding companies with international operations from September 30, 2021. The NSFR disclosure guidelines require such banks and bank holding companies to disclose their NSFR in common templates starting from September 30, 2021.

Total Loss Absorbing Capacity

Related to regulatory capital requirements, in November 2015, the FSB issued the final TLAC standard for G-SIBs. The TLAC standard has been designed so that failing G-SIBs will have sufficient loss-absorbing and recapitalization capacity available in resolution for authorities to implement an orderly resolution. G-SIBs will be required to meet the TLAC requirement alongside the minimum regulatory requirements set out in the Basel III framework.

Following the publication of the final TLAC standards for G-SIBs by the FSB, in April 2016, the Financial Services Agency published an explanatory paper outlining its approach for the introduction of the TLAC framework in Japan, and a revised version of this document was published in April 2018. In March 2019, the Financial Services Agency published regulatory notices and related materials to implement the TLAC requirements in Japan, which is being phased in for (i) Japanese G-SIBs beginning March 31, 2019, and (ii) a financial group designated as a D-SIB by the Financial Services Agency which is deemed to be in particular need of a cross-border resolution arrangement and to be of particular systemic significance to the Japanese financial system in the event of its failure (together with Japanese G-SIBs, the "Covered SIBs") beginning March 31, 2021. According to the Financial Services Agency's approach above, which is subject to change based on future international discussions, the preferred resolution strategy for the Covered SIBs is SPE resolution, in which resolution tools are applied to the ultimate holding company of a group by a single national resolution authority, although the actual measures to be taken will be determined on a case-by-case basis considering the actual condition of the relevant Covered SIB in crisis. To implement this SPE resolution strategy effectively, the Financial Services Agency requires the ultimate holding company in Japan of the relevant Covered SIB designated as the resolution entity in Japan of such Covered SIB by the Financial Services Agency to (i) meet the minimum external TLAC requirements, and (ii) cause their material subsidiaries or material sub-groups that are designated as systemically important by the Financial Services Agency or that are subject to TLAC requirements or similar requirements by the relevant foreign authority to maintain a certain level of capital and debt recognized as having loss-absorbing and recapitalization capacity, or internal TLAC. Under the Japanese TLAC regulations, the Financial Services Agency designated Mizuho Financial Group as the resolution entity in Japan for our group, which is subject to the external TLAC requirements in Japan, and designated Mizuho Bank, Mizuho Trust & Banking and Mizuho Securities as Mizuho Financial Group's material subsidiaries in Japan which are subject to Japan's internal TLAC requirements. In addition, under the Japanese TLAC regulations, G-SIBs are required to meet a minimum TLAC requirement of at least 16% of the resolution group's risk-weighted assets

from March 31, 2019 and at least 18% from March 31, 2022. Minimum TLAC must also be at least 6% of the Basel III leverage ratio denominator from March 31, 2019, and at least 6.75% from March 31, 2022. Japanese G-SIBs are allowed to count the Japanese Deposit Insurance Fund Reserves in an amount equivalent to 2.5% of their consolidated risk-weighted assets from March 31, 2019, and 3.5% of their consolidated risk-weighted assets from March 31, 2019, and 3.5% of their consolidated risk-weighted assets from March 31, 2022, as their external TLAC.

Protection of Personal Information

The Personal Information Protection Act (Kojin Jouhou no Hogo ni kansuru Houritsu) (Act No. 57 of 2003, as amended) and related guidelines impose various requirements on businesses, including us, that use databases containing personal information, such as appropriate custody of such information and restrictions on information sharing with third parties. Non-compliance with the order issued by the Personal Information Protection Commission to take necessary measures to comply with the law will subject us to criminal and/or administrative sanctions.

Prevention of Money Laundering

Under the Act Preventing Transfer of Profits Generated from Crime (Hanzai ni yoru Syueki no Iten Boushi ni kansuru Houritsu) (Act No. 22 of 2007, as amended), which addresses money laundering and terrorism concerns, financial institutions and other entities such as credit card companies are required to perform customer identification, submit suspicious transaction reports and maintain records of transactions. Certain amendments to the law became effective in April 2013, which tightened, among other things, customer identification requirements. Further amendments to the law were promulgated in November 2014 and became effective on October 1, 2016 for clarification of the judgment method of suspicious transactions, strict verification at the time of the conclusion of correspondence contracts and expansion of the obligation for business operators to make efforts to develop necessary systems.

In February 2018, the Financial Services Agency issued "Guidelines for Anti-Money Laundering and Combating the Financing of Terrorism" to clarify the basic stance on risk management practices against money laundering and terrorists financing in order to encourage financial institutions to improve their regimes to effectively prevent money laundering and terrorists financing. The guidelines were partially revised on April 10, 2019 and February 19, 2021, intending to further enhance financial institutions' risk management for anti-money laundering and combating the financing of terrorism.

Act Concerning Protection of Depositors from Illegal Withdrawals Made by Forged or Stolen Cards

The Act Concerning Protection of Depositors from Illegal Withdrawals Made by Forged or Stolen Cards (Gizou Kaado tou oyobi Tounan Kaado tou wo Mochiite Okonawareru Fuseina Kikaishiki Yochokin Haraimodoshi tou karano Yochokinsha no Hogo tou ni kansuru Houritsu) (Act No. 94 of 2005, as amended) requires financial institutions to establish internal systems to prevent illegal withdrawals of deposits using forged or stolen bank cards. The law also requires financial institutions, among other matters, to compensate depositors for any amount illegally withdrawn using forged bankcards, unless the financial institution can verify that it acted in good faith without negligence and that there was gross negligence on the part of the relevant account holder.

United States

As a result of our operations in the United States, we are subject to extensive U.S. federal and state supervision and regulation. We engage in U.S. banking activities through Mizuho Bank's New York, Chicago, Los Angeles and 1251 Building (New York) branches and Houston, Atlanta, Dallas, San Francisco and Washington, D.C. representative offices. We also own one bank in the United States, Mizuho Bank (USA), which is engaged primarily in the banking services, trust services and custody business, and Mizuho Securities USA LLC, a U.S. broker dealer engaged in the securities business.

The Bank Secrecy Act, as amended by the USA PATRIOT Act of 2001 (the "PATRIOT Act"), contains measures to prevent, detect and prosecute terrorism and international money laundering by imposing significant compliance and due diligence obligations, creating new crimes and penalties and expanding the extraterritorial jurisdiction of the United States. The Bank Secrecy Act, as amended, imposes anti-money laundering compliance obligations on U.S. financial institutions, including the U.S. offices of foreign banks. In recent years, federal and state regulatory and law enforcement authorities have closely scrutinized the compliance by financial institutions with the Bank Secrecy Act and anti-money laundering rules.

Mizuho Financial Group, Mizuho Bank and Mizuho Americas are financial holding companies ("FHCs") within the meaning of the U.S. Bank Holding Company Act of 1956, as amended (the "BHCA"), and are subject to regulation and supervision thereunder by the Federal Reserve. As a matter of law, these three companies are required to act as a source of financial strength to Mizuho Bank (USA). The BHCA generally prohibits us from acquiring, directly or indirectly, the ownership or control of more than 5% of any class of voting shares of any company engaged in the United States in activities other than banking or activities that are financial in nature or incidental or complementary to financial activity. This general prohibition is subject to certain exceptions, including an exception that permits us to acquire up to 100% of the voting interests in any company engaged in nonfinancial activities that we do not routinely manage, generally for a period of up to 10 years, under our merchant banking authority. In addition, U.S. regulatory approval is generally required for us to acquire more than 5% of any class of voting shares of a U.S. bank, savings association or bank holding company.

Mizuho Financial Group and the former Mizuho Corporate Bank, now Mizuho Bank, became FHCs in December 2006, and Mizuho Americas became an FHC in July 2016. As FHCs, we, Mizuho Bank, and Mizuho Americas and the companies under their control are permitted to engage in a broader range of activities in the U.S. and abroad than permitted for bank holding companies and their subsidiaries. For example, FHC status under the BHCA permits banking groups in the United States to engage in comprehensive investment banking businesses, such as the underwriting of and dealing in corporate bonds, equities and other types of securities, and therefore enables our group to promote our investment banking business on a broader basis in the United States. FHC status also permits banking groups in the United States to engage in merchant banking activities, as described above.

To retain our status as an FHC, we must also comply with certain additional regulatory requirements. For example, we and each of our U.S. insured depository institution subsidiaries with operations in the United States must be "well capitalized," meaning maintenance of a common equity Tier 1 risk-based capital ratio of at least 6.5%, a Tier 1 risk-based capital ratio of at least 8%, a total risk-based capital ratio of at least 10% and a leverage ratio of at least 5%. We and each of our U.S. insured depository institution subsidiaries must also be "well managed," including that we and they maintain examination ratings that are at least satisfactory. Further, Mizuho Financial Group and Mizuho Bank must also meet such capital standards as calculated under their home country standards (which must be comparable to the capital required for a U.S. bank) and must be well managed under standards comparable to those required for a U.S. bank. Failure to comply with such requirements would require us to prepare a remediation plan, and we would not be able to undertake new business activities or acquisitions based on our status as an FHC during any period of noncompliance without the prior approval of the Federal Reserve Board, and divestiture or termination of certain business activities, or termination of our U.S. branches and agencies, may be required as a consequence of failing to correct such conditions within 180 days.

U.S. branches, agencies and representative offices of foreign banks must be licensed, and are also supervised and regulated, by either a state banking authority or by the Office of the Comptroller of the Currency, the U.S. federal bank regulatory agency that charters and regulates national banks and federal branches and agencies of foreign banks. Each branch and representative office in the United States of Mizuho Bank is state-licensed. Under U.S. federal banking laws, state-licensed branches and agencies of foreign banks, as a general matter, may engage only in activities that would be permissible for their federally-licensed counterparts, unless the Federal Reserve Board determines that the additional activity is consistent with sound practices. U.S. federal banking laws also subject state-licensed branches and agencies to the same single-borrower lending limits that

apply to federal branches and agencies, which are substantially similar to the lending limits applicable to national banks, but are based on the capital of the entire foreign bank.

The New York branch of Mizuho Bank is subject to supervision, examination and regulation by the New York State Department of Financial Services ("NYDFS") as well as by the Federal Reserve. Except for a prohibition on such branch accepting retail deposits, a state-licensed branch generally has the same powers as a state-chartered bank in such state. New York State has an asset pledge requirement for branches equal to the greater of 1% of average total liabilities for the previous month or \$2 million, provided that an institution designated as a "well-rated foreign banking corporation" is permitted to maintain a reduced asset pledge with a cap of \$100 million. The NYDFS may require higher amounts for supervisory reasons. Each other U.S. branch and representative office of Mizuho Bank is also subject to regulation and examination by the state banking authority of the state in which such branch or representative office is located. The deposits of Mizuho Bank's U.S. branches are not insured by the Federal Deposit Insurance Corporation ("FDIC").

Mizuho Bank (USA) is a New York state-chartered bank that is a member of the Federal Reserve System whose deposits are insured by the FDIC. As such, Mizuho Bank (USA) is subject to regulation, supervision and examination by the Federal Reserve and the NYDFS, as well as to relevant FDIC regulation.

In the United States, U.S.-registered broker-dealers are regulated by the U.S. Securities and Exchange Commission (the "SEC"). As a U.S.-registered broker-dealer, Mizuho Securities USA is subject to regulations that cover all aspects of the securities business, including sales methods, trade practices among broker-dealers, use and safekeeping of customers' funds and securities, capital structure, recordkeeping, the financing of customers' purchases and the conduct of directors, officers and employees.

In the United States, comprehensive financial regulatory reform legislation, titled the Dodd-Frank Wall Street Reform and Consumer Protection Act of 2010 (the "Dodd-Frank Act"), provides a broad framework for significant regulatory changes across most areas of U.S. financial regulation. Among other things, the Dodd-Frank Act addresses systemic risk oversight, minimum leverage and risk-based capital requirements for insured depository institutions and depository institution holding companies, and the resolution of failing systemically significant financial institutions.

The Dodd-Frank Act provides regulators with tools to impose greater capital, leverage and liquidity requirements and other prudential standards, particularly for financial institutions that pose significant systemic risk and bank holding companies with significant consolidated assets. In imposing such heightened prudential standards on foreign banking organizations such as Mizuho Bank, the Federal Reserve Board is directed to take into account the principle of national treatment and equality of competitive opportunity, and the extent to which the foreign banking organization is subject to comparable home country standards. In February 2014, the Federal Reserve Board finalized rules (the "FBO Rules") under Regulation YY that impose enhanced prudential standards on certain large foreign banking organizations having a U.S. presence, such as Mizuho Bank. Under the FBO Rules, large foreign banking organizations, including us, and their U.S. operations are subject to risk management requirements, risk-based capital and leverage limits, capital stress testing requirements, liquidity requirements and, in certain circumstances, asset management requirements. Additionally, in August 2018, the Federal Reserve Board finalized single counterparty credit limits for large foreign banking organizations with respect to their U.S. operations. In addition, under the FBO Rules, foreign banking organizations with consolidated U.S. assets of \$50 billion or more (excluding the assets of U.S. branches and agencies) are, as of July 1, 2016, required to establish or designate a separately capitalized top-tier U.S. intermediate holding company ("IHC") that would hold all of its U.S. subsidiaries and be subject to certain capital, liquidity and other enhanced prudential standards on an IHC consolidated basis. In consideration of certain enhanced prudential requirements under the FBO Rules, we established a new U.S. bank holding company, Mizuho Americas, a wholly owned direct subsidiary of Mizuho Bank as of July 1, 2016. Mizuho Americas is currently the holding company for our U.S. bank subsidiary, Mizuho Bank (USA), our U.S. securities broker-dealer, Mizuho Securities USA LLC, and certain other of our U.S. subsidiaries. The establishment of Mizuho Americas was part of a larger

internal corporate reorganization, which was taken with the aim of, among other things, strengthening corporate governance practices and operations.

On May 24, 2018, the U.S. Economic Growth, Regulatory Relief and Consumer Protection Act (the "EGRRCPA") was signed into law. Among other regulatory changes, the EGRRCPA raised the asset threshold for automatic application of enhanced prudential standards to banking organizations under the Dodd-Frank Act from \$50 billion in total consolidated assets to \$250 billion (which statutory threshold, in the case of foreign banking organizations ("FBOs") is measured on the basis of total global consolidated assets). The EGRRCPA exempted banking organizations with total consolidated assets of less than \$100 billion from these enhanced prudential standards effective immediately upon enactment of the bill, but granted the Federal Reserve the discretionary authority, after the asset threshold increase became effective, to apply any enhanced prudential standards to any banking organization with between \$100 billion and \$250 billion in total consolidated assets that would otherwise be exempt under the legislation.

In October 2019, the Federal Reserve Board finalized a rule to implement the EGRRCPA's changes to the application of enhanced prudential standards for large U.S. banking organizations and FBOs (the "Tailoring Rule"). The Tailoring Rule delineates three categories, Category II, Category III and Category IV, of enhanced prudential standards applicable to FBOs based on an FBO's asset size and other factors such as the degree of the cross-jurisdictional activity, reliance on short-term wholesale funding, nonbank assets, and off-balance sheet exposures of an FBO's U.S. operations. The Tailoring Rule generally determines the stringency of enhanced prudential standards applicable to FBOs based on the risk profile of the FBO's U.S. operations, rather than its global footprint, with most enhanced prudential standards applying only to FBOs with combined U.S. assets of at least \$100 billion. FBOs with global assets of \$100 billion or more and relatively limited U.S. presence will be subject to certain minimum standards, with the Federal Reserve Board relying primarily on compliance with comparable home-country prudential standards with respect to such FBOs.

We are subject to enhanced prudential standards tailored by the Tailoring Rule.

Also in October 2019, the Federal Reserve Board and the FDIC finalized a rule (the "Resolution Planning Rule") that modifies resolution plan requirements according to the EGRRCPA. The Resolution Planning Rule tailors those requirements based on the category as determined by the Tailoring Rule.

Under Section 13 of the Bank Holding Company Act, as amended by the EGRRCPA, also known as the "Volcker Rule," any insured depository institution (subject to certain exceptions including for depository institutions that do not have, and are not controlled by a company that has, more than \$10 billion in total consolidated assets and significant trading assets and liabilities), any company that controls such an institution, any non-U.S. bank with branches in the United States, such as Mizuho Bank, and any affiliate or subsidiary of such entities (each, a "banking entity") is prohibited from engaging in proprietary trading or from investing in or sponsoring private equity or hedge funds, subject to certain limited exceptions. In July 2019, U.S. federal regulatory agencies adopted amendments to the Volcker Rule regulations to implement the Volcker Rule amendments included in the EGRRCPA, and also in 2019 such U.S. federal regulatory agencies adopted certain targeted amendments to the Volcker Rule regulations to simplify and tailor certain compliance requirements relating to the Volcker Rule. In June 2020, U.S. federal regulatory agencies adopted additional revisions to the Volcker Rule's restrictions on banking entities sponsoring and investing in certain covered hedge funds and private equity funds, including by proposing new exemptions allowing banking entities to sponsor and invest without limit in credit funds, venture capital funds, customer facilitation funds and family wealth management vehicles (the "Covered Fund Amendments"). The Covered Fund Amendments also loosen certain other restrictions on extraterritorial fund activities and direct parallel or co-investments made alongside covered funds.

The current regulatory environment in the United States may be impacted by future legislative developments, such as amendments to key provisions of the Dodd-Frank Act. For example, on May 24, 2018, the U.S. Economic Growth, Regulatory Relief and Consumer Protection Act (the "EGRRCPA") was signed into law.

Among other regulatory changes, the EGRRCPA amends various sections of the Dodd-Frank Act, including by modifying the Volcker Rule to exempt depository institutions that do not have, and are not controlled by a company that has, more than \$10 billion in total consolidated assets or significant trading assets and liabilities, and by raising the threshold for automatic application of enhanced prudential standards to FBOs under the Dodd-Frank Act. In addition, the current regulatory environment in the United States may be impacted by changes in U.S. executive administration or Congressional leadership. The scope of any additional future legislation or regulatory developments is not possible to determine at this time, and we cannot predict what impact, if any, such future legislative or regulatory developments will have on us if and when such legislation or regulations is enacted or adopted, as applicable.

Cybersecurity and privacy developments in Europe and the U.S.

The European Union General Data Protection Regulation ("GDPR") replaced the existing E.U. Data Protection Directive and, as a regulation, took effect in all EU member states from May 25, 2018. Although a number of the existing principles for the protection of personal data remains, the GDPR is designed to harmonize data privacy laws across Europe and reshape the way organizations approach data privacy. The GDPR introduced new obligations and expanded its territorial reach. It applies to all organizations processing or holding personal data of EU 'data subjects' (regardless of the organization's location) as well as to organizations outside the EU that offer goods or services in the EU, or that monitor the behavior of EU data subjects. Personal data is information that can be used to identify a natural person, including a name, a photo, an email address, or a computer IP address. Compliance with the GDPR requires companies to analyze and evaluate how they handle data in the ordinary course of their business, from processes to technology. It imposes a prescriptive approach to compliance requiring organizations to demonstrate and record compliance and to provide much more detailed information to data subjects regarding processing. EU data subjects need to be given full disclosure about how their personal data is used and stored. In that connection, consent must be explicit and companies must be in a position to delete information from their global systems permanently if consent were withdrawn. Financial regulators and data protection authorities throughout the EU have significantly increased audit and investigatory powers under GDPR to probe how personal data is being used and processed. Penalties for non-compliance are material. Serious breaches of GDPR may result in antitrust-like fines on companies of up to the greater of €20 million or 4% of global group turnover in the preceding year, regulatory action and reputational risk.

In the United States, federal and state regulators, including the Financial Industry Regulatory Authority ("FINRA") and the NYDFS, have increasingly focused on cybersecurity risks and responses for regulated entities. For example, on March 1, 2017, the revised NYDFS cybersecurity regulation became effective. The regulation applies to any person licensed or chartered by the NYDFS, including New York state-chartered banks and NYDFS-licensed branches of non-U.S. banks such as Mizuho Bank (USA) and the New York branch of Mizuho Bank, and requires each company to assess its specific risk profile periodically and design a program that addresses its risks "in a robust fashion," including addressing risks posed by third-party service providers, training and retention of specialized staff to address cybersecurity requirements for non-public information. Each covered entity must monitor its systems and networks and notify the superintendent of the NYDFS within 72 hours after it is determined that a material cybersecurity event has occurred. Senior management of the covered entity has been required to file an annual certification confirming compliance with the NYDFS regulations since February 15, 2018. Similarly, FINRA has identified cybersecurity as a significant risk and assesses firms' programs to mitigate those risks.

Disclosure Pursuant to Section 219 of the Iran Threat Reduction and Syria Human Rights Act

Section 219 of the Iran Threat Reduction and Syria Human Rights Act of 2012 ("Section 219") added Section 13(r) to the U.S. Securities Exchange Act of 1934, requiring each SEC reporting issuer to disclose in its annual and, if applicable, quarterly reports whether it or any of its affiliates have knowingly engaged in specified activities, transactions or dealings relating to Iran or with the Government of Iran or certain designated persons or entities involved in terrorism or the proliferation of weapons of mass destruction during the period covered by such filing. Section 219 requires disclosure even of certain activities not prohibited by U.S. or other law and even if such activities were conducted outside the United States by non-U.S. affiliates in compliance with local law.

Our affiliate Mizuho Bank is our only affiliate to have engaged in activity that is relevant for this purpose. Mizuho Bank maintains compliance policies and procedures to conform its operations to all applicable economic sanctions laws and regulations, and is increasing resources dedicated to this effort. In that context, and only after confirming that such transactions do not involve prohibited or sanctionable activity under U.S. or other economic sanctions, non-U.S. branches of Mizuho Bank engage in a limited number of activities reportable under Section 219.

No branches of Mizuho Bank were involved in any of these activities in the fiscal year ended March 31, 2021.

Activities through correspondent banking accounts

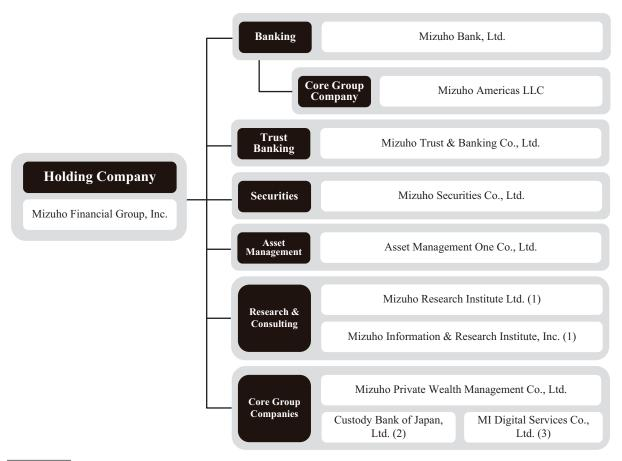
In the fiscal year ended March 31, 2021, Mizuho Bank continued to maintain accounts for Iranian banks related to the Government of Iran and a bank designated under E.O. 13224, but conducted no funds transfers through these accounts or through other correspondent banking accounts on behalf of such Iranian banks. Mizuho Bank has policies and procedures to process transfers through these accounts only after confirming that such transactions do not involve prohibited or sanctionable activity under U.S. or other economic sanctions and obtaining licenses issued by Japan's Ministry of Finance where necessary. Mizuho Bank will process transfers through these accounts only under the limited circumstances where Mizuho Bank believes the transfer would conform to its compliance policies and procedures, applicable international sanctions laws, and after obtaining a license issued by Japan's Ministry of Finance where necessary.

Other Jurisdictions

Our operations elsewhere in the world are subject to regulation and control by local supervisory authorities, including local central banks.

4.C. Organizational Structure

The following diagram shows our basic corporate structure as of March 31, 2021:



Notes:

- (1) Mizuho Information & Research Institute, and Mizuho Research Institute merged as of April 1, 2021, and changed the trade name of the merged entity to "Mizuho Research & Technologies, Ltd."
- (2) Custody Bank of Japan, in which we have a 27.0% equity interest, is an equity-method affiliate of ours.
- (3) MI Digital Services, in which we have a 35.0% equity interest, is an equity-method affiliate of ours.

The following table sets forth information with respect to our principal consolidated subsidiaries as of March 31, 2021:

Name	Country of organization	Main business	Proportion of ownership interest (%)	Proportion of voting interest (%)
Domestic				
Mizuho Bank, Ltd	Japan	Banking	100.0%	100.0%
Mizuho Trust & Banking Co., Ltd	Japan	Trust and banking	100.0%	100.0%
Mizuho Securities Co., Ltd.	Japan	Securities	95.8%	95.8%
Mizuho Research Institute Ltd Mizuho Information & Research Institute,	Japan	Research and consulting	100.0%	100.0%
Inc	Japan	Information technology	100.0%	100.0%
Asset Management One Co., Ltd Mizuho Private Wealth Management Co.,	Japan	Investment management	70.0%	51.0%
Ltd	Japan	Consulting	100.0%	100.0%
Mizuho Credit Guarantee Co., Ltd	Japan	Credit guarantee	100.0%	100.0%
Mizuho Factors, Limited	Japan	Factoring	100.0%	100.0%
UC Card Co., Ltd.	Japan	Credit card	100.0%	100.0%
Mizuho Realty One Co., Ltd	Japan	Holding company	100.0%	100.0%
Mizuho Business Service Co., Ltd	Japan	Subcontracted operations	100.0%	100.0%
Mizuho Realty Co., Ltd Defined Contribution Plan Services Co.,	Japan	Real estate agency	99.8%	95.1%
Ltd	Japan	Pension plan-related business	60.0%	60.0%
Mizuho-DL Financial Technology Co.,				
Ltd	Japan	Application and Sophistication of Financial Technology	60.0%	60.0%
J.Score Co., Ltd.	Japan	Lending	50.0%	50.0%
Mizuho Capital Co., Ltd	Japan	Venture capital	50.0%	50.0%
Overseas				
Mizuho Americas LLC	USA	Holding company	100.0%	100.0%
Mizuho Bank (China), Ltd	China	Banking	100.0%	100.0%
Mizuho International plc	UK	Securities and banking	100.0%	100.0%
Mizuho Capital Markets LLC	USA	Derivatives	100.0%	100.0%
Mizuho Securities Asia Limited	China	Securities	100.0%	100.0%
Mizuho Securities USA LLC	USA	Securities	100.0%	100.0%
Mizuho Bank Europe N.V.	Netherlands	Banking and securities	100.0%	100.0%
Banco Mizuho do Brasil S.A Mizuho Trust & Banking (Luxembourg)	Brazil	Banking	100.0%	100.0%
S.A	Luxembourg	Trust and banking	100.0%	100.0%
Mizuho Bank (USA)	USA	Banking and trust	100.0%	100.0%
Mizuho Securities Europe GmbH	Germany	Securities	100.0%	100.0%
PT. Bank Mizuho Indonesia	Indonesia	Banking	99.0%	99.0%

Note:

(1) Mizuho Information & Research Institute, and Mizuho Research Institute merged as of April 1, 2021, and changed the trade name of the merged entity to "Mizuho Research & Technologies, Ltd."

4.D. Property, Plant and Equipment

The following table shows the breakdown of our premises and equipment at cost as of March 31, 2020 and 2021:

	As of March 31,		
	2020	2021	
	(in millions of yen)		
Land	¥ 557,943	¥ 569,337	
Buildings	657,774	737,144	
Equipment and furniture	442,302	414,201	
Leasehold improvements	228,383	222,296	
Construction in progress	73,164	23,441	
Software	1,359,120	1,372,364	
Total	3,318,686	3,338,783	
Less: Accumulated depreciation and amortization	1,462,438	1,527,325	
Premises and equipment—net	¥1,856,248	¥1,811,458	

Our head office is located at 1-5-5 Otemachi, Chiyoda-ku, Tokyo, Japan. The headquarter building is leased from a third party.

The total area of land related to our material office and other properties as of March 31, 2021 was approximately 605,000 square meters for owned land and approximately 12,000 square meters for leased land.

Our owned land and buildings are primarily used by our branches. Most of the buildings and land owned by us are free from material encumbrances.

ITEM 4A. UNRESOLVED STAFF COMMENTS

None.

ITEM 5. OPERATING AND FINANCIAL REVIEW AND PROSPECTS

The following discussion and analysis should be read in conjunction with "Item 3.A. Key Information— Selected Financial Data," "Selected Statistical Data" and our consolidated financial statements, including the notes thereto, included elsewhere in this annual report.

Table of Contents for Item 5.

Overview59Critical Accounting Estimates65Operating Results68Business Segments Analysis74Geographical Segment Analysis78Financial Condition80Liquidity93Capital Adequacy95Off-balance-sheet Arrangements100Tabular Disclosure of Contractual Obligations102Recent Accounting Pronouncements102Reconciliation with Japanese GAAP103		Page
Operating Results68Business Segments Analysis74Geographical Segment Analysis78Financial Condition80Liquidity93Capital Adequacy95Off-balance-sheet Arrangements100Tabular Disclosure of Contractual Obligations102Recent Accounting Pronouncements102	Overview	59
Business Segments Analysis74Geographical Segment Analysis78Financial Condition80Liquidity93Capital Adequacy95Off-balance-sheet Arrangements100Tabular Disclosure of Contractual Obligations102Recent Accounting Pronouncements102	Critical Accounting Estimates	65
Geographical Segment Analysis78Financial Condition80Liquidity93Capital Adequacy95Off-balance-sheet Arrangements100Tabular Disclosure of Contractual Obligations102Recent Accounting Pronouncements102	Operating Results	68
Financial Condition80Liquidity93Capital Adequacy95Off-balance-sheet Arrangements100Tabular Disclosure of Contractual Obligations102Recent Accounting Pronouncements102	Business Segments Analysis	74
Liquidity93Capital Adequacy95Off-balance-sheet Arrangements100Tabular Disclosure of Contractual Obligations102Recent Accounting Pronouncements102	Geographical Segment Analysis	78
Capital Adequacy95Off-balance-sheet Arrangements100Tabular Disclosure of Contractual Obligations102Recent Accounting Pronouncements102		
Off-balance-sheet Arrangements100Tabular Disclosure of Contractual Obligations102Recent Accounting Pronouncements102	Liquidity	93
Tabular Disclosure of Contractual Obligations102Recent Accounting Pronouncements102	Capital Adequacy	95
Recent Accounting Pronouncements	Off-balance-sheet Arrangements	100
	Tabular Disclosure of Contractual Obligations	102
Reconciliation with Japanese GAAP 103	Recent Accounting Pronouncements	102
	Reconciliation with Japanese GAAP	103

Overview

The Mizuho Group

We provide a broad range of financial services in domestic and overseas markets. Our principal activities and subsidiaries are the following:

- Mizuho Bank provides a wide range of financial products and services mainly in relation to deposits, lending and exchange settlement to individuals, small and medium-sized enterprises ("SMEs"), large corporations, financial institutions, public sector entities and foreign corporations, including foreign subsidiaries of Japanese corporations;
- Mizuho Trust & Banking provides products and services related to trust, real estate, securitization and structured finance, pension and asset management and stock transfer agency; and
- Mizuho Securities provides full-line securities services to individuals, corporations, financial institutions and public sector entities.

We also provide products and services such as those related to trust and custody, asset management, private banking, research services, information technology-related services and advisory services for financial institutions through various subsidiaries and affiliates.

For a further discussion of our business and group organization, see "Item 4.B. Information on the Company—Business Overview."

Principal Sources of Income and Expenses

Net Interest Income

Net interest income arises principally from the lending and deposit-taking and securities investment activities of our banking subsidiaries and is a function of:

• the amount of interest-earning assets and interest-bearing liabilities;

- the average interest rate spread (the difference between the average yield of interest earned on interestearning assets and the average rate of interest paid on interest-bearing liabilities); and
- the general level of interest rates.

Principal items constituting interest-earning assets include loans, investments, trading account assets, receivables under resale agreements and receivables under securities borrowing transactions. Principal items constituting interest-bearing liabilities include deposits, trading account liabilities, short-term borrowings (such as payables under repurchase agreements and payables under securities lending transactions) and long-term debt.

Provision (Credit) for Credit Losses

Provision (credit) for credit losses is charged against (or credited to) income mainly to keep the allowance for credit losses on loans at a level that is appropriate to estimate the net amount expected to be collected from the financial asset, inclusive of loans. For a description of the approach and methodology used to establish the allowance for credit losses on loans, see "—Financial Condition—Allowance for Credit Losses on Loans."

Noninterest Income

Noninterest income consists mainly of fee and commission, investment gains (losses)—net, trading account gains (losses)—net and foreign exchange gains (losses)—net.

Fee and commission include the following:

- fee and commission from securities-related business, including brokerage fee and commission related to the execution of customer transactions and sales commission of investment trusts and asset-based revenue, which mainly include fees received from investment trust management companies in return for administration services, such as record keeping services, of investment trusts;
- fee and commission from deposits, including fees related to deposits such as account transfer charges;
- fee and commission from lending business, including fees related to the arrangement of syndicated loans and other financing transactions such as arrangement fees related to management buy-out transactions;
- fee and commission from remittance business, including service charges for domestic and international funds transfers and collections;
- fee and commission from asset management business, including investment trust management fees and investment advisory fees for investment trusts;
- fee and commission from trust-related business, including trust fees earned primarily through fiduciary asset management and administration service for corporate pension plans and investment funds and other trust-related fees such as brokerage commissions of real estate property, sales commissions of beneficial interest in real estate trust and charges for stock transfer agent services;
- fee and commission from agency business, including administration service fees related to our agency business such as Japan's principal public lottery program and revenue from standing proxy services; and
- fees for other customer services, including various revenues such as guarantee fees, sales commissions of life insurance, service charges for electronic banking, financial advisory fees and service charges for software development.

Investment gains (losses)—net primarily include net gains and losses on sales of marketable securities, such as equity and bond investments. In addition, impairment losses are recognized when management concludes that declines in the fair value of investments are other-than-temporary.

Trading account gains (losses)—net include gains and losses from transactions undertaken for trading purposes, including both market making for customers and proprietary trading, or transactions through which we

seek to capture gains arising from short-term changes in market value. Trading account gains (losses)—net also include gains and losses related to changes in the fair value of derivatives and other financial instruments not eligible for hedge accounting under U.S. GAAP that are utilized to offset mainly interest rate risk related to our various assets and liabilities, as well as gains and losses related to changes in the fair value of foreign currency-denominated debt securities reported as Trading securities.

Foreign exchange gains (losses)—net mainly include translation gains and losses related to our foreign currency-denominated assets and liabilities and gains and losses related to foreign exchange trading activities, including market making for customers and proprietary trading.

Noninterest Expenses

Noninterest expenses primarily include salaries and employee benefits, general and administrative expenses, occupancy expenses and fee and commission expenses.

Salaries and employee benefits include expenses incurred for salaries, bonuses and compensation to directors and employees. They also include expenses related to pension and other employee retirement benefit plans.

The principal items included in general and administrative expenses are amortization of software, tax expenses such as consumption tax and property tax that are not income taxes and other expenses, including premiums for deposit insurance.

The principal items included in occupancy expenses are expenses related to premises and equipment, including depreciation, losses on disposal and lease expenses.

The principal items included in fee and commission expenses are fee and commission expenses for remittance services, which mainly include commission expenses paid in connection with remittance transactions and the securities-related businesses, which mainly include transactions costs such as brokerage fees paid.

Operating Environment

We operate principally in Japan, and our performance has generally tracked the macro economy of Japan.

As to the recent economic environment, the global economy has continued to recover after falling sharply due to the worldwide spread of COVID-19. However, the spread of variants of COVID-19 in some regions, including in Japan, has been recently inhibiting recovery.

In Japan, the economy recovered to an extent in the second calendar half of 2020, mainly through consumption and exports, after falling sharply due to the plummet caused by the restrictions on economic activities following the spread of COVID-19. However, the recent resurgence of COVID-19 and related restrictions resulted in an economic decline for the first calendar quarter of 2021 and have been casting a shadow on the recovery. Although the rise in the rate of unemployment and the number of corporate bankruptcies have been restrained because of policy measures taken by the Japanese government and the Bank of Japan, the slump in service-related consumption has been a weight on the economic recovery.

In the United States, the rate of unemployment rose rapidly due to the spread of COVID-19, but the employment environment has been improving as economic activity has resumed. The Federal Open Market Committee ("FOMC") has been supporting the economy by indicating that it will continue monetary easing and additional large-scale economic stimulus measures have been also expected to boost the economy. Furthermore, progress in the vaccination rollout and other efforts has slowed down the spread of new infections. However, the number of new infections still remains high and the future of the economy remains uncertain, including due to recent data indicating a potential rise in inflation.

In Europe, stringent lockdown measures caused a sharp contraction in consumption and production activities, but the economic downturn seems to have bottomed out with the resumption of economic activities. In addition, as negotiations for a free trade agreement between the United Kingdom and the European Union concluded, the negative impact of Brexit on the economy has been expected to be limited. However, as economic activity has remained stagnant due to the resurgence of COVID-19 and the subsequent resumption of lockdowns, there have been concerns about the future of the economy.

In Asia, the Chinese economy has continued to recover led by infrastructure investment and also experienced a recovery in private demand with rising consumer spending led by improvements in employment and income. However, considering its ongoing conflicts with the United States, there has remained a high degree of uncertainty with respect to China's trade and other issues.

In emerging countries, some countries have been experiencing additional pressure on their economies due to resurgence of COVID-19. Even in countries that have brought COVID-19 under control, there has remained adverse economic impact on countries highly dependent on natural resources and tourism and countries that have little capacity for fiscal stimulus or high levels of public debt.

As for the future outlook of the global economy, it is expected to recover gradually, supported by the increasing availability of vaccines, monetary easing and fiscal stimulus measures by governments around the world. However, if vaccination rollout does not proceed as smoothly as expected, there are concerns that the constraints on economic activities will continue and demand will further shrink due to worsening employment and income. As for the Japanese economy, there is a possibility that the economic slump will continue for a long period, with a large cumulative negative impact.

Key indicators of Japanese economic conditions in recent periods include the following:

- Japan's real gross domestic product on a year-on-year basis increased by 0.2% in the fiscal year 2019 and decreased by 0.5% and 4.6% in the fiscal year ended March 31, 2020 and 2021, respectively. During the fiscal year ended March 31, 2021, the year-on-year growth rates were minus 10.1%, minus 5.6%, minus 1.1%, and minus 1.6%, for the quarters ended June 30, September 30, December 31 and March 31, respectively. Japan's core nationwide consumer price index increased by 0.8% and 0.6% in the fiscal years ended March 31, 2019 and 2020, respectively, and decreased by 0.4% in the fiscal year ended March 31, 2021.
- In September 2016, the Bank of Japan decided to introduce "quantitative and qualitative monetary easing with yield curve control" by strengthening its two previous policy frameworks, namely "quantitative and qualitative monetary easing ("QQE")" and "QQE with a negative interest rate," aiming that the observed consumer price index exceeds the price stability target of 2% and stays above the target in a stable manner. Under the new policy framework, the Bank of Japan decided to set the guideline for market operations under which, regarding short-term interest rates, the Bank of Japan will apply a negative interest rate of minus 0.1% to certain excess balances in current accounts held by financial institutions at the Bank of Japan, while for long-term interest rates, it would purchase Japanese government bonds to control long-term interest rates so that the yield of 10-year Japanese government bonds will remain at around 0%.

In July 2018, the Bank of Japan decided to strengthen its commitment to achieving its price stability target by introducing forward guidance for policy rates, and to enhance the sustainability of "quantitative and qualitative monetary easing with yield curve control," stating that the yield of 10 year Japanese government bonds could move upward and downward from around 0% to some extent mainly depending on developments in economic activity and prices. In October 2019, the Bank of Japan decided on a new forward guidance for policy rates, in respect of which, the Bank of Japan stated its expectation that short-term and long-term interest rates will remain at their present or lower levels as long as it is necessary to pay close attention to the possibility that the momentum toward achieving the price stability target will be lost.

In March 2020, in light of the impact of the spread of COVID-19, the Bank of Japan judged it appropriate to enhance monetary easing through (1) the further ample supply of funds by conducting various operations including purchases of Japanese government bonds and the U.S. dollar funds-supplying operations, (2) measures to facilitate corporate financing including the introduction of the "special funds-supplying operations to facilitate corporate financing regarding the novel coronavirus (COVID-19)" and (3) active purchases of exchange-traded funds and Japan real estate investment trusts.

Furthermore, in April 2020, the Bank of Japan judged it appropriate to enhance monetary easing through (1) an increase in purchases of commercial paper and corporate bonds, (2) strengthening of the "special funds-supplying operations to facilitate corporate financing regarding the novel coronavirus (COVID-19)" and (3) further active purchases of Japanese government bonds and treasury discount bills.

- The yields on newly issued 10-year Japanese government bonds, which is a key long-term interest rate indicator, were minus 0.081%, 0.022% and 0.095% as of March 29, 2019, March 31, 2020 and March 31, 2021, respectively. The yield fluctuated between minus 0.038% and 0.162% during the fiscal year ended March 31, 2021. Thereafter, the yield decreased to 0.087% as of May 31, 2021.
- According to Teikoku Databank, a Japanese research institution, there were 8,057 corporate bankruptcies in the fiscal year ended March 31, 2019, involving approximately ¥1.6 trillion in total liabilities, 8,480 corporate bankruptcies in the fiscal year ended March 31, 2020, involving approximately ¥1.2 trillion in total liabilities, and 7,314 corporate bankruptcies in the fiscal year ended March 31, 2021, involving approximately ¥1.2 trillion in total liabilities. The number of corporate bankruptcies showed a decrease from the previous fiscal year for the first time in two years. The amount of total liabilities for the fiscal year ended March 31, 2021 was slightly decreased by 0.1% from those for the previous fiscal year.
- The Nikkei Stock Average, which is an average of the price of 225 stocks listed on the Tokyo Stock Exchange, decreased by 1.2% to ¥21,205.81 during the fiscal year ended March 31, 2019, followed by a 10.8% decrease to ¥18,917.01 during the fiscal year ended March 31, 2020 and a 54.2% increase to ¥29,178.80 during the fiscal year ended March 31, 2021. Thereafter, the Nikkei Stock Average decreased to ¥28,860.08 as of May 31, 2021.
- The yen to U.S. dollar spot exchange rate, according to the Bank of Japan, was ¥110.75 to \$1.00 as of March 29, 2019, ¥108.42 to \$1.00 as of March 31, 2020 and ¥110.74 to \$1.00 as of March 31, 2021. The rate fluctuated between ¥102.75 and ¥110.74 to \$1.00 during the fiscal year ended March 31, 2021. Thereafter, the yen strengthened to ¥109.72 to \$1.00 as of May 31, 2021.
- According to the Ministry of Land, Infrastructure, Transport and Tourism of Japan, housing starts in Japan increased by 0.7% in the fiscal year ended March 31, 2019 and decreased by 7.3% and 8.1% in the fiscal years ended March 31, 2020 and 2021, respectively.
- According to the Ministry of Land, Infrastructure, Transport and Tourism of Japan, the average published housing land prices in Japan increased by 0.6% and 0.8% in calendar years 2018 and 2019, respectively, and decreased by 0.4% in calendar year 2020.

Capital Improvements

All yen figures and percentages in this subsection are truncated.

We implemented disciplined capital management for the fiscal year ended March 31, 2021 by pursuing the optimal balance between strengthening of stable capital base and steady returns to shareholders as described below.

Strengthening of Stable Capital Base

In the fiscal year ended March 31, 2021, we strengthened our capital base mainly as a result of earning ¥471.0 billion of profit attributable to owners of parent (under Japanese GAAP).

With respect to redemptions of previously issued securities, we redeemed various securities that are eligible regulatory capital instruments under Basel III upon their respective initial optional redemption dates or their respective maturity dates. As for Additional Tier 1 capital, in December 2020, we redeemed ¥300.0 billion of unsecured perpetual subordinated bonds with an optional redemption clause and a write-down clause issued to qualified institutional investors in Japan by Mizuho Financial Group in July 2015. As for Tier 2 capital, in June 2020, we redeemed ¥10.0 billion of unsecured fixed-term subordinated bonds with an optional redemption clause and a write-down clause issued by Mizuho Financial Group in June 2015. In August 2020 and December 2020, we redeemed ¥10.0 billion and ¥10.0 billion of unsecured fixed-term subordinated bonds compliant to Basel II and subject to phase-out arrangements under Basel III issued by Mizuho Bank in August 2005 and by Mizuho Trust and Banking in December 2005, respectively.

Meanwhile, as for new issuances of Additional Tier 1 capital, in July 2020 and December 2020, we issued ¥207.0 billion and ¥131.0 billion, respectively, of unsecured perpetual subordinated bonds with an optional redemption clause and a write-down clause through public offerings to wholesale investors in Japan. With respect to new issuances of Tier 2 capital, in June 2020 and October 2020, we issued ¥80.0 billion and ¥137.0 billion of unsecured fixed-term subordinated bonds with a write-down clause through public offerings to wholesale and retail investors in Japan, respectively.

Our Common Equity Tier 1 capital ratio under Basel III was 11.65% and 11.63% as of March 31, 2020 and 2021, respectively.

Steady Returns to Shareholders

Annual cash dividends for the fiscal year ended March 31, 2021 were ¥75 per share of common stock (including interim dividend payments of ¥37.5 per share, which reflected the impact from the share consolidation of the shares of common stock on the basis of one post-consolidation share per ten pre-consolidation shares effective as of October 1, 2020), which was substantially the same amount as the previous fiscal year.

New Capital Management and Shareholder Return Policy

In response to the development of our capital accumulation, we changed our approach with regard to capital management and decided to pursue the optimum balance between capital adequacy, growth investment and enhancement of shareholder return. Our new shareholder return policy is progressive dividends being our principal approach while executing flexible and intermittent share buybacks. As for the dividends, we will decide them based on the steady growth of our stable earnings base, taking 40% of the dividend payout ratio as a guide into consideration. As for share buybacks, we will determine them considering our business results and capital adequacy, our stock price and the opportunities for growth investment.

Business Trends

See "Item 4.B. Information on the Company—Business Overview," "Item 5. Operating and Financial Review and Prospects—Operating Results" and "Item 5. Operating and Financial Review and Prospects—Financial Condition."

Others

Integration of three of our consolidated subsidiaries

In May 2020, we decided to integrate three consolidated subsidiaries of Mizuho Financial Group, Mizuho Information & Research Institute, Inc. ("MHIR"), Mizuho Research Institute Ltd. ("MHRI") and Mizuho Trust Systems Company, Limited ("MHTS") with MHIR as the surviving entity. Based on this decision, MHIR and MHTS executed a merger agreement with MHIR as the surviving entity in November 2020, and the two entities merged in January 2021. In February 2021, MHIR and MHRI executed a merger agreement, and the two entities were integrated and became a new company, Mizuho Research & Technologies Corporation ("MHRT"), in April 2021. The purpose of the integration is to significantly improve the ability of the Mizuho group to provide "New value beyond the conventional boundaries of finance" by organically combining and amalgamating each company's research, consulting, and IT development capabilities.

Disposing of Our Cross-shareholdings

Reflecting the potential impact on our financial position associated with the risk of stock price fluctuation, as a basic policy, unless we consider holdings to be meaningful, we will not hold the shares of other companies as cross-shareholdings. Even though we consider the holdings to be meaningful, we will also endeavor to reduce them through dialogue with the issuing companies. We promote cross-shareholdings disposal through initiatives to enhance capital efficiency by implementing in-house company return on equity as an internal performance indicator. Under Japanese GAAP on an acquisition cost basis, our total Japanese stock portfolio (included within other securities which have readily determinable fair value) as of March 31, 2019 was ¥1,419.8 billion, and we have reduced such amount by ¥252.1 billion as of March 31, 2021.

Critical Accounting Estimates

Note 1 to our consolidated financial statements included elsewhere in this annual report contains a summary of our significant accounting policies. These accounting policies are essential to understanding our financial condition and results of operations. Certain of these accounting policies require management to make critical accounting estimates that involve complex and subjective judgments and the use of assumptions, some of which may be for matters that are inherently uncertain and susceptible to change. Such critical accounting estimates are based on information available to us as of the date of the financial statements and could change from period to period. Critical accounting estimates could also involve estimates for which management could have reasonably used another estimate for the relevant accounting period. The use of different estimates could have a material impact on our financial condition and results of operations. The following is a discussion of significant accounting policies for which critical accounting estimates are used.

Allowance for Credit Losses

On April 1, 2020, we adopted ASC 326, "Financial Instruments—Credit Losses" ("ASC 326"). The adoption of this guidance established a single allowance framework for all financial assets measured at amortized cost and certain off-balance-sheet instrument exposures. This framework requires management's estimate to reflect credit losses over the instrument's remaining expected lives and consider expected future changes in macroeconomic conditions.

We maintain an appropriate allowance for credit losses to represent management's estimate of the expected credit losses in our financial assets measured at amortized cost and certain off-balance sheet instruments. The management evaluates the appropriateness of the allowance for credit losses semi-annually. The allowance considers expected credit losses over the remaining expected lives of the applicable instruments. The expected life of each instrument is determined by considering expected prepayments, contractual terms and cancellation features.

When determining expected credit losses, a single forward-looking macroeconomic scenario is considered over a reasonable and supportable forecast period. This forward-looking macroeconomic scenario is consistent to what is used in our stress testing and is in line with the scenario used for our business plan. If the scenario does not reflect a sudden change in economic conditions adequately, it could be possible to make adjustments to the scenario. After the forecast period, we revert to long-term historical loss experience with a certain graduated transition period, to estimate losses over the remaining lives of financial assets measured at amortized cost and certain off-balance-sheet instruments. The macroeconomic scenario is updated at least semi-annually and is reviewed accordingly to reflect current economic conditions and our expectation of future conditions on a timely basis. For April 1, 2020 and March 31, 2021, we used the most recent macroeconomic scenario available during our credit loss estimation process.

In terms of the internal risk ratings, for the corporate portfolio segment, the credit quality review process and the credit rating process serve as the basis for determining the allowance for credit losses on loans. Through such processes loans are categorized into groups to reflect the probability of default, whereby our management assesses the ability of borrowers to service their debt, taking into consideration current financial information, ability to generate cash, historical payment experience, analysis of relevant industry segments and current trends. For the retail portfolio segment, the different categories of past due status of loans are primarily utilized in the credit quality review and the credit rating processes as the basis for determining the allowance for credit losses on loans.

Our methodology for determining the appropriate allowance for credit losses on loans also considers the imprecision inherent in the methodologies used. As a result, the amounts determined under the methodologies described above could be adjusted by management to consider the potential impact of other qualitative factors which include, but are not limited to, imprecision in macroeconomic scenario assumptions and emerging risks related to changes in the environment that are affecting specific portfolio segments. Considering internal and external factors affecting the credit quality of the portfolio, we incorporated the estimated impact of the COVID-19 pandemic into the macroeconomic scenario by using assumptions such as anticipated business recovery period and current forecast for the growth rate of gross domestic product.

The allowance for credit losses involves significant judgments on a number of matters including expectations of future economic conditions, assignment of obligor ratings, valuation of collateral, and the development of qualitative adjustments as discussed above. Furthermore, information available at the time of the determination is limited, and it is not possible to eliminate uncertainty. Significant changes in any of the factors underlying our determination of the allowances could materially affect our financial condition and results of operations. For example, in response to the unexpected deterioration of future macroeconomic conditions and the consequent decline in internal risk rating, we may need to increase the allowances with additional charges to earnings. Additionally, changes in economic variables such as gross domestic product, unemployment rate and real estate prices which may not move in a correlated manner as variables may move in opposite directions or differ across portfolios or geography, so that improvement in one factor or input may offset deterioration in others.

See note 1 to our consolidated financial statements included elsewhere in this annual report for further information on our policies and methodologies used to determine the allowance for credit losses.

Valuation of Financial Instruments

ASC 820, "Fair Value Measurement" ("ASC 820") specifies a hierarchy of valuation techniques based on whether the inputs to those valuation techniques are observable or unobservable. The standard describes the following three levels of inputs that may be used to measure fair value:

- Level 1 Quoted prices in active markets for identical assets or liabilities. Level 1 assets and liabilities include debt and equity securities and derivative contracts that are traded in an active exchange market.
- Level 2 Observable inputs other than Level 1 prices, such as quoted prices for similar assets or liabilities; quoted prices in markets that are not active; or other inputs that are observable or can be corroborated by observable market data for substantially the full term of the assets or liabilities. Level 2 assets and liabilities include debt securities with quoted prices that are traded less frequently than exchange-traded instruments. If no quoted market prices are available, the fair values of debt securities and over-the-counter derivative contracts in this category are determined using pricing models with inputs that are observable in the market or can be derived principally from or corroborated by observable market data.
- Level 3 Unobservable inputs that are supported by little or no market activity and that are significant to the fair value of the assets or liabilities. Level 3 assets and liabilities include financial instruments whose values are determined using pricing models, discounted cash flow methodologies, or similar techniques.

For assets and liabilities classified in Level 1 and 2 of the hierarchy, where inputs are principally based on observable market data, there is less judgment or estimate in determining fair value, while the determination of fair value of Level 3 assets and liabilities involves more significant management judgments and estimates. For further information, including valuation methodologies and the use of management estimates and judgments in connection therewith, see note 28 to the consolidated financial statements included elsewhere in this annual report.

Pension and Other Employee Benefit Plans

Mizuho Financial Group, its principal banking subsidiaries and certain other subsidiaries sponsor severance indemnities and pension plans, which provide defined benefits to retired employees. Periodic expense and accrued liabilities are computed based on a number of actuarial assumptions, including mortality, withdrawals, discount rates, expected long-term rates of return on plan assets and rates of increase in future compensation levels.

Actual results that differ from the assumptions are accumulated and amortized over future periods and therefore generally affect future pension expenses. While management believes that the assumptions used are appropriate, differences in actual experience or changes in assumptions may adversely affect pension expenses in the future.

In estimating the discount rates, we look to interest rates on a portfolio of high-quality fixed-income government and corporate bonds. The durations of such bonds closely match those of the benefit obligations. Assumed discount rates are reevaluated at each measurement date.

The expected rate of return for each asset category is based primarily on various aspects of the long-term prospects for the economy that include historical performance and the market environment.

For further information on our pension and other employee benefits, see note 20 to the consolidated financial statements included elsewhere in this annual report.

Operating Results

The following discussion relates to our operating results for the fiscal years ended March 31, 2020 and 2021. For the discussion on our operating results for the fiscal year ended March 31, 2019, including certain comparative discussion on our operating results for the fiscal years ended March 31, 2019 and 2020, please refer to "Item 5. Operating and Financial Review and Prospects—Operating Results" in our annual report on Form 20-F for the fiscal year ended March 31, 2020, filed with the SEC on July 2, 2020.

The following table shows certain information as to our income, expenses and net income for the fiscal years ended March 31, 2020 and 2021:

	Fiscal years ended March 31,		
	2020	2021	
	(in billions of yen)		
Interest and dividend income	¥2,150	¥1,457	
Interest expense	1,271	468	
Net interest income	879	989	
Provision (credit) for credit losses	156	113	
Net interest income after provision (credit) for credit losses	723	876	
Noninterest income	1,308	2,041	
Noninterest expenses	1,878	1,888	
Income before income tax expense	153	1,029	
Income tax expense	47	211	
Net income	106	818	
Less: Net income (loss) attributable to noncontrolling interests	(44)	236	
Net income attributable to MHFG shareholders	¥ 150	¥ 582	

The following is a discussion of major components of our net income attributable to MHFG shareholders for the fiscal years ended March 31, 2020 and 2021.

Net Interest Income

The following table shows the average balances of interest-earning assets and interest-bearing liabilities, interest amounts and the average interest rates on such assets and liabilities for the fiscal years ended March 31, 2020 and 2021:

	Fiscal years ended March 31,					
	2020 2021					
	Average balance	Interest amount	Interest rate	Average balance	Interest amount	Interest rate
		(in billio	ons of yen, e	except percent	ages)	
Domestic:	V 24 222	V OC	0.000	V 25 177	V 20	0.000
Interest-bearing deposits in other banks Call loans and funds sold, and receivables	¥ 34,333	¥ 26	0.08%	¥ 35,177	¥ 29	0.08%
under resale agreements and securities						
borrowing transactions	9,322	27	0.30	10,132	4	0.04
Trading account assets	7,753	72	0.93	6,386	79	1.24
Investments	16,532	85	0.51	24,617	68	0.27
Loans	54,777	535	0.98	59,115	488	0.82
Total interest-earning assets	122,717	745	0.61	135,427	668	0.49
Deposits	87,143	90	0.10	92,761	26	0.03
Short-term borrowings ⁽¹⁾	10,918	63	0.58	15,087	25	0.17
Trading account liabilities	1,591	41	2.59	1,574	47	3.00
Long-term debt	9,631	198	2.05	9,892	175	1.77
Total interest-bearing liabilities	109,283	392	0.36	119,314	273	0.23
Net	13,434	353	0.25	16,113	395	0.26
Foreign:						
Interest-bearing deposits in other banks	5,716	79	1.39	8,785	15	0.17
Call loans and funds sold, and receivables						
under resale agreements and securities						
borrowing transactions	11,301	249	2.21	10,564	40	0.38
Trading account assets	8,859	150	1.69	13,243	158	1.19
Investments	4,096	81	1.98	4,164	45	1.07
Loans	28,827	846	2.94	32,355	531	1.64
Total interest-earning assets	58,799	1,405	2.39	69,111	789	1.14
Deposits	27,507	526	1.91	31,070	134	0.43
Short-term borrowings ⁽¹⁾	15,112	334	2.21	20,282	50	0.25
Trading account liabilities	1,009	12	1.16	794	6	0.70
Long-term debt	678	7	1.13	816	5	0.65
Total interest-bearing liabilities	44,306	879	1.98	52,962	195	0.37
Net	14,493	526	0.41	16,149	594	0.77
Total:						
Total interest-earning assets	181,516	2,150	1.19	204,538	1,457	0.71
Total interest-bearing liabilities	153,589	1,271	0.83	172,276	468	0.27
Net	¥ 27,927	¥ 879	0.36	¥ 32,262	¥ 989	0.44

Note:

(1) Short-term borrowings consist of due to trust accounts, call money and funds purchased, payables under repurchase agreements and securities lending transactions and other short-term borrowings.

Fiscal Year Ended March 31, 2021 Compared to Fiscal Year Ended March 31, 2020

Interest and dividend income decreased by ¥693 billion, or 32.2%, from the previous fiscal year to ¥1,457 billion in the fiscal year ended March 31, 2021. Domestic interest and dividend income accounted for ¥668 billion of the total amount, a decrease of ¥77 billion from the previous fiscal year, and foreign interest and dividend income accounted for ¥789 billion, a decrease of ¥616 billion from the previous fiscal year.

Long-term interest rates continued to be in the vicinity of 0% under the Bank of Japan's "Quantitative and Qualitative Monetary Easing with Yield Curve Control." Short-term interest rates also continued to be in the vicinity of 0%. Under such circumstances, the average yield on domestic loans slightly decreased by 0.16 percentage points from the previous fiscal year to 0.82% in the fiscal year ended March 31, 2021, and the average rate on domestic deposits remained at a low level and slightly decreased by 0.07 percentage points from the previous fiscal year ended March 31, 2021. The average yield on foreign loans decreased by 1.30 percentage points from the previous fiscal year to 1.64% in the fiscal year ended March 31, 2021, and the average rate on foreign deposits decreased by 1.48 percentage points from the previous fiscal year to 0.43% in the fiscal year ended March 31, 2021.

The decrease in domestic interest and dividend income was due mainly to a decrease in interest income from domestic loans. The decrease in interest income from domestic loans was due mainly to a decline in yields despite an increase in the average balance of loans due to the COVID-19. Changes in the average yields on domestic interest-earning assets contributed to a decrease in interest and dividend income of ¥123 billion, and changes in the average balances of domestic interest-earning assets contributed to an increase of ¥46 billion, resulting in the ¥77 billion decrease in domestic interest and dividend income.

The decrease in foreign interest and dividend income was due mainly to decreases in interest income from foreign loans and in interest income from foreign call loans and funds sold, and receivable under resale agreements and securities borrowing transactions. The decrease in interest income from loans and interest income from foreign call loans and funds sold, and receivable under resale agreements and securities borrowing transactions were due mainly to a decrease in the average yield. Changes in the average yield on foreign interest-earning assets contributed to a decrease in interest and dividend income of ¥717 billion, and changes in the average balance of foreign interest-earning assets contributed to an increase of ¥101 billion, resulting in the ¥616 billion overall decrease in foreign interest and dividend income.

Interest expense decreased by ¥803 billion, or 63.2%, from the previous fiscal year to ¥468 billion in the fiscal year ended March 31, 2021. Domestic interest expense accounted for ¥273 billion of the total amount, a decrease of ¥119 billion from the previous fiscal year, and foreign interest expense accounted for ¥195 billion of the total amount, a decrease of ¥684 billion from the previous fiscal year.

The decrease in domestic interest expense was due mainly to a decrease in interest expense from domestic deposits, which was primarily a result of a decrease in average interest rates. The changes in the average interest rates on domestic interest-bearing liabilities contributed to a decrease in interest expense of \$132 billion, and the changes in the average balance of domestic interest-bearing liabilities contributed to an increase in interest expense of \$132 billion, and the changes of \$13 billion, resulting in the \$119 billion overall decrease in domestic interest expense.

The decrease in foreign interest expense was due mainly to decreases in the average interest rates on foreign deposits and short-term borrowings. The changes in the average interest rates on foreign interest-bearing liabilities contributed to a decrease in interest expense of ¥711 billion, and the changes in the average balance of foreign interest-bearing liabilities contributed to an increase in interest expense of ¥27 billion, resulting in the ¥684 billion overall decrease in foreign interest expense.

As a result of the foregoing, net interest income increased by ¥110 billion, or 12.5%, from the previous fiscal year to ¥989 billion. The average interest rate spread rose by 0.08 percentage points from the previous

fiscal year to 0.44% in the fiscal year ended March 31, 2021. The rise of the average interest rate spread was not significant because both the average yields on total interest-earning assets and the average interest rates on total interest-bearing liabilities generally moved in tandem between these periods.

Provision (Credit) for Credit Losses

Fiscal Year Ended March 31, 2021 Compared to Fiscal Year Ended March 31, 2020

Provision for credit losses decreased by ¥43 billion from March 31, 2020 to ¥113 billion at March 31, 2021. Provision for credit losses for the fiscal year ended March 31, 2020 were larger than that for the fiscal year ended March 31, 2021 due mainly to the effects of the outbreak of COVID-19 pandemic on the former. Since we adopted ASC 326 using a modified retrospective approach, ¥156 billion of transition adjustment was recorded in Retained earnings through a cumulative-effect adjustment rather than in Provision (credit) for credit losses. For further information of the adoption of ASC 326, see notes 1 and 2 to our consolidated financial statements included elsewhere in this annual report.

Noninterest Income

The following table shows a breakdown of noninterest income for the fiscal years ended March 31, 2020 and 2021:

	Fiscal years ended March 31,		
	2020	2021	
	(in billions of yen)		
Fee and commission	¥ 868	¥ 913	
Fee and commission from deposits and lending business	158	174	
Fee and commission from securities-related business	139	170	
Fee and commission from trust related business	129	122	
Fee and commission from remittance business	112	109	
Fee and commission from asset management business	99	105	
Fee and commission from agency business	32	32	
Fee and commission from guarantee related business	29	32	
Fees for other customer services	170	169	
Foreign exchange gains (losses)—net	44	89	
Trading account gains (losses)—net	746	121	
Investment gains (losses)—net	(526)	829	
Debt securities	31	(22)	
Equity securities	(557)	851	
Equity in earnings (losses) of equity method investees—net	34	31	
Gains on disposal of premises and equipment	3	7	
Other noninterest income	139	51	
Total noninterest income	¥1,308	¥2,041	

Fiscal Year Ended March 31, 2021 Compared to Fiscal Year Ended March 31, 2020

Noninterest income increased by ¥733 billion, or 56.0%, from the previous fiscal year to ¥2,041 billion in the fiscal year ended March 31, 2021. The increase was due mainly to investment gains—net of ¥829 billion compared to investment losses—net of ¥526 billion in the previous fiscal year, offset in part by a decrease in trading account gains—net of ¥625 billion, or 83.8%.

Fee and commission

Fee and commission increased by ¥45 billion, or 5.2%, from the previous fiscal year to ¥913 billion in the fiscal year ended March 31, 2021. The increase was due mainly to an increase in fee and commission from securities-related business of ¥31 billion, or 22.3%, and fee and commission from deposits and lending business of ¥16 billion, or 10.1%. The increase in fee and commission from securities-related business was due mainly to the relative strength in market conditions in the fiscal year ended March 31, 2021 compared to the previous fiscal year.

Foreign exchange gains (losses)—net

Foreign exchange gains—net increased by ¥45 billion, or 102.3%, from the previous fiscal year to ¥89 billion in the fiscal year ended March 31, 2021. The increase was due mainly to fluctuations in foreign exchange rates in the fiscal year ended March 31, 2021.

Trading account gains (losses)—net

Trading account gains—net decreased by ¥625 billion, or 83.8%, from the previous fiscal year to ¥121 billion in the fiscal year ended March 31, 2021. The decrease in trading account gains—net was due mainly to a decrease in gains related to changes in the fair value of foreign currency-denominated securities and a decrease in gains related to changes in the fair value of receive-fixed, pay-variable interest-rate swaps reflecting low volatility in long-term interest rates.

Investment gains (losses)-net

Investment gains—net was a gain of ¥829 billion in the fiscal year ended March 31,2021 compared to a loss of ¥526 billion in the previous fiscal year, among which investment gains—net related to equity securities was a gain of ¥851 billion in the fiscal year ended March 31,2021 compared to a loss of ¥557 billion in the previous fiscal year. The increase in investment gains related to equity securities was due mainly to an increase in gains related to changes in the fair value of Japanese equity securities in the fiscal year ended March 31, 2021, which mostly reflected the strength in market conditions. For further information, see note 3 to our consolidated financial statements included elsewhere in this annual report.

Noninterest Expenses

The following table shows a breakdown of noninterest expenses for the fiscal years ended March 31, 2020 and 2021:

	Fiscal years ended March .		
	2020	2021	
	(in billio	ns of yen)	
Salaries and employee benefits	¥ 677	¥ 686	
General and administrative expenses	649	624	
Occupancy expenses	215	206	
Fee and commission expenses	194	190	
Provision (credit) for credit losses on off-balance-sheet instruments	19	18	
Other noninterest expenses	124	164	
Total noninterest expenses	¥1,878	¥1,888	

Fiscal Year Ended March 31, 2021 Compared to Fiscal Year Ended March 31, 2020

Noninterest expenses increased by \$10 billion, or 0.5%, from the previous fiscal year to \$1,888 billion in the fiscal year ended March 31, 2021. The increase was due mainly to an increase in other noninterest expenses of \$40 billion, or 32.3%, offset in part by a decrease in general and administrative expenses of \$25 billion.

General and administrative expenses

General and administrative expenses decreased by ¥25 billion, or 3.9%, from the previous fiscal year to ¥624 billion in the fiscal year ended March 31, 2021. The decrease was due mainly to our group-wide continuous effort at cost reduction initiatives.

Provision (credit) for credit losses on off-balance-sheet instruments

Provision for credit losses on off-balance-sheet instruments decreased by ¥1 billion, or 5.3%, from the previous fiscal year to ¥18 billion in the fiscal year ended March 31, 2021. Upon adoption of ASC 326 on April 1, 2020, we recorded ¥20 billion increase to the allowance for credit losses on off-balance-sheet instruments. Since we adopted ASC 326 using a modified retrospective approach, ¥20 billion of transition adjustment was recorded in Retained earnings through a cumulative-effect adjustment rather than in Provision (credit) for credit losses on off-balance-sheet instruments. For further information of the adoption of ASC 326, see notes 1 and 2 to our consolidated financial statements included elsewhere in this annual report.

Income Tax Expense

The following table shows the components of income tax expense (benefit) for the fiscal years ended March 31, 2020 and 2021:

	Fiscal years en	ded March 31,
	2020	2021
	(in billior	ns of yen)
Current:		
Domestic	¥ 96	¥ 81
Foreign	53	79
Total current tax expense	149	160
Deferred:		
Domestic	(111)	56
Foreign	9	(5)
Total deferred tax expense (benefit)	(102)	51
Total income tax expense	¥ 47	¥211

Fiscal Year Ended March 31, 2021 Compared to Fiscal Year Ended March 31, 2020

Income tax expense increased by \$164 billion, or 348.9%, from the previous fiscal year to \$211 billion in the fiscal year ended March 31, 2021 due to an increase in current tax expense of \$11 billion and an increase in deferred tax expense of \$153 billion. The increase in current tax expense was due mainly to increases in the taxable income of our subsidiaries in the United States. The increase in deferred tax expense was due mainly to increases in the increases in deferred tax liabilities of our principal banking subsidiaries.

We consider the sales of available-for-sale securities and equity securities to be a qualifying tax-planning strategy that is a possible source of future taxable income to the extent necessary in the future mainly with respect to our principal banking subsidiaries in Japan. The reliance on this tax-planning strategy of our subsidiaries in Japan was immaterial.

The following table shows the components of deferred tax assets (liabilities) as of March 31, 2020 and 2021:

	As of M	arch 31,
	2020	2021
	(in billion	ns of yen)
Deferred tax assets:		
Allowance for credit losses	¥ 166	¥ 248
Lease liabilities	192	196
Premises and equipment	78	64
Derivative financial instruments	5	15
Trading securities		9
Available-for-sale securities	6	1
Investments	4	—
Net operating loss carryforwards	163	151
Other	201	238
Gross deferred tax assets	815	922
Valuation allowance	(165)	(129)
Deferred tax assets, net of valuation allowance	650	793
Prepaid pension cost and accrued pension liabilities	203	292
Investments		259
Right-of-use assets	189	189
Trading securities	58	_
Other	89	85
Gross deferred tax liabilities	539	825
Net deferred tax assets (liabilities)	¥ 111	¥ (32)

Net Income (Loss) Attributable to Noncontrolling Interests

Fiscal Year Ended March 31, 2021 Compared to Fiscal Year Ended March 31, 2020

Net income (loss) attributable to noncontrolling interests was income of ¥236 billion in the fiscal year ended March 31, 2021 compared to a loss of ¥44 billion in the previous fiscal year.

Net Income Attributable to MHFG Shareholders

Fiscal Year Ended March 31, 2021 Compared to Fiscal Year Ended March 31, 2020

As a result of the foregoing, net income attributable to MHFG shareholders increased by ¥432 billion, or 288.0%, from the previous fiscal year to ¥582 billion in the fiscal year ended March 31, 2021.

Business Segments Analysis

The following discussion relates to our business segment analysis for the fiscal years ended March 31, 2020 and 2021. For the discussion on our business segment analysis for the fiscal year ended March 31, 2019, including certain comparative discussion on our operating results for the fiscal years ended March 31, 2019 and 2020, please refer to "Item 5. Operating and Financial Review and Prospects—Business Segment Analysis" in our annual report on Form 20-F for the fiscal year ended March 31, 2020, filed with the SEC on July 2, 2020.

We manage our group under an in-house company system based on our diverse customer segments. The aim of this system is to leverage our strengths and competitive advantage, which is the seamless integration of our

banking, trust banking and securities functions under a holding company structure, to speedily provide highquality financial services that closely match customer needs.

Specifically, the company system is classified into the following five in-house companies, each based on a customer segment: the Retail & Business Banking Company, the Corporate & Institutional Company, the Global Corporate Company, the Global Markets Company, and the Asset Management Company. We regard these customer segments as our operating segments.

For a brief description of our each business segment, see note 31 to our consolidated financial statements included elsewhere in this annual report.

Results of Operations by Business Segment

Consolidated Results of Operations

Consolidated gross profits + net gains related to ETFs and others for the fiscal year ended March 31, 2021 were \$2,200.8 billion, an increase of \$128.0 billion compared to the fiscal year ended March 31, 2020. Consolidated general and administrative expenses for the fiscal year ended March 31, 2021 were \$1,408.7 billion, a decrease of \$2.8 billion compared to the fiscal year ended March 31, 2020. Consolidated equity in earnings of equity method investees—net for the fiscal year ended March 31, 2021 was \$19.9 billion, a decrease of \$10.5 billion compared to the fiscal year ended March 31, 2021 was \$19.9 billion, a decrease of \$10.5 billion compared to the fiscal year ended March 31, 2021 was \$19.9 billion, a decrease of \$10.5 billion compared to the fiscal year ended March 31, 2020. Consolidated net business profits + net gains related to ETFs and others for the fiscal year ended March 31, 2021 were \$799.8 billion, an increase of \$127.2 billion compared to the fiscal year ended March 31, 2021 were \$799.8 billion, an increase of \$127.2 billion compared to the fiscal year ended March 31, 2021 were \$799.8 billion, an increase of \$127.2 billion compared to the fiscal year ended March 31, 2021 were \$799.8 billion, an increase of \$127.2 billion compared to the fiscal year ended March 31, 2021 were \$799.8 billion, an increase of \$127.2 billion compared to the fiscal year ended March 31, 2020.

	Mizuho Financial Group (Consolidated)							
Fiscal year ended March 31, 2020 ⁽¹⁾ :	Retail & Business Banking Company	Corporate & Institutional Company	Global Corporate Company		Asset Management Company	Others ⁽⁶⁾	Total	
			(in l	billions of y	en)			
Gross profits + Net gains (losses) related								
to ETFs and others ⁽²⁾	¥676.4	¥459.5	¥410.9	¥411.5	¥52.9	¥ 61.6	¥2,072.8	
General and administrative								
expenses ⁽³⁾	673.2	215.7	245.3	202.6	33.1	41.6	1,411.5	
Equity in earnings (losses) of equity								
method investees—net	11.7	2.0	10.4	_	1.3	5.0	30.4	
Amortization of goodwill and others	2.7	0.1	0.4	1.1	7.8	1.1	13.2	
Others						(5.9)	(5.9)	
Net business profits (losses) ⁽⁴⁾ + Net								
gains (losses) related to ETFs and								
others	¥ 12.2	¥245.7	¥175.6	¥207.8	¥13.3	¥ 18.0	¥ 672.6	
Fixed assets ⁽⁵⁾	¥520.1	¥197.3	¥161.0	¥ 92.3	¥ 0.1	¥760.0	¥1.739.8	
1717EU assels",	±320.1	±197.3	#101.0	+ 92.3	Ŧ 0.1	+/09.0	+1,/39.8	

Mizuho Financial Group (Consolidated)								
Retail & Business Banking Company			Global Markets Company	Asset Management Company	Others ⁽⁶⁾	Total		
		(in l	billions of y	en)				
¥679.9	¥491.9	¥450.6	¥487.2	¥50.4	¥ 40.8	¥2,200.8		
640.6	209.6	251.1	218.2	32.9	56.3	1,408.7		
5.5	3.9	10.9		1.1	(1.5)	19.9		
2.3	0.1	0.4	0.8	7.6	1.0	12.2		
_		_			_			
¥ 125	¥286 1	¥210.0	¥268.2	¥11.0	Y(18.0)	¥ 700 8		
± 42.J	#280.1	#210.0	#200.2	<u>+11.0</u>	±(10.0)	+ /99.0		
¥547.0	¥185.1	¥162.1	¥ 93.9	¥ 0.1	¥767.5	¥1,755.7		
	Business Banking Company ¥679.9 640.6 5.5 2.3 ¥ 42.5	Retail & Business Banking Company Corporate & Institutional Company ¥679.9 ¥491.9 640.6 209.6 5.5 3.9 2.3 0.1 ¥ 42.5 ¥286.1	Retail & Business Banking Company Corporate & Institutional Company Global Corporate Company ¥679.9 ¥491.9 ¥450.6 640.6 209.6 251.1 5.5 3.9 10.9 2.3 0.1 0.4 ¥ 42.5 ¥286.1 ¥210.0	Retail & Business Banking CompanyGlobal Corporate & Global Corporate & CompanyGlobal Markets Company (in billions of y¥679.9¥491.9¥450.6¥487.2640.6209.6251.1218.25.53.910.92.30.10.40.8 $\underline{¥}$ 42.5 $\underline{¥286.1}$ $\underline{¥210.0}$ $\underline{¥268.2}$	Retail & Business Banking CompanyGlobal Corporate & Global Corporate CompanyGlobal Markets CompanyAsset Management Company¥679.9¥491.9¥450.6¥487.2¥50.4640.6209.6251.1218.232.95.53.910.9—1.12.30.10.40.87.6¥ 42.5¥286.1¥210.0¥268.2¥11.0	Retail & Business Banking Company Corporate & Institutional Company Global Corporate Company Global Markets Company Asset Management Company Asset ¥679.9 ¥491.9 ¥450.6 ¥487.2 ¥50.4 ¥ 40.8 640.6 209.6 251.1 218.2 32.9 56.3 5.5 3.9 10.9 — 1.1 (1.5) 2.3 0.1 0.4 0.8 7.6 1.0 ¥ 42.5 ¥286.1 ¥210.0 ¥268.2 ¥11.0 ¥(18.0)		

Notes:

- (1) Income and expenses of foreign branches of Mizuho Bank and foreign subsidiaries with functional currencies other than Japanese Yen have been translated for purposes of segment reporting using the budgeted foreign currency rates. Prior period comparative amounts for such foreign currency income and expenses have been translated using current period budgeted foreign currency rates.
- (2) "Gross profits + Net gains (losses) related to ETFs and others" is reported instead of sales reported by general corporations. Gross profits is defined as the sum of net interest income, fiduciary income, net fee and commission income, net trading income and net other operating income. Net gains (losses) related to ETFs and others consist of net gains (losses) on ETFs held by Mizuho Bank and Mizuho Trust & Banking on their non-consolidated basis and net gains (losses) on operating investment securities of Mizuho Securities on its consolidated basis. For the fiscal years ended March 31, 2020 and 2021, net gains (losses) related to ETFs and others amounted to ¥10.6 billion and ¥2.0 billion, respectively, of which ¥7.3 billion and ¥(1.3) billion are included in "Global Markets Company," respectively.
- (3) "General and administrative expenses" excludes non-allocated gains (losses), net.
- (4) Net business profits (losses) is used in Japan as a measure of the profitability of core banking operations, and is defined as gross profits (as defined above) less general and administrative expenses (excluding non-allocated gains (losses), net) plus equity in earnings (losses) of equity method investees—net and others. Measurement of net business profits (losses) is required for regulatory reporting to the Financial Services Agency of Japan.
- (5) "Fixed assets" is presented based on Japanese GAAP and corresponds to the total amount of the following U.S. GAAP accounts: Premises and equipment-net; Goodwill; Intangible assets; and right-of-use assets related to operating leases included in Other assets. The above table does not include other asset amounts because "Fixed assets" is the only balance sheet metric that management uses when evaluating and making decisions pertaining to the operating segments. "Others" in "Fixed assets" includes assets of headquarters that have not been allocated to each segment, "Fixed assets" pertaining to consolidated subsidiaries that are not subject to allocation, consolidating adjustments, and others. Certain "Fixed assets" expenses have been allocated to each segment using reasonable allocation criteria.
- (6) "Others" includes the following items:
 - profits and expenses pertaining to consolidated subsidiaries that are not subject to allocation;
 - consolidating adjustments, including elimination of internal transaction between each segment;
 - equity in earnings (losses) of equity method investees-net that are not subject to allocation; and
 - profits and losses pertaining to derivative transactions that reflect the counterparty risk of the individual parties and other factors in determining fair market value.

Fiscal Year Ended March 31, 2021 Compared to Fiscal Year Ended March 31, 2020

Retail & Business Banking Company

Gross profits + net gains related to ETFs and others for the fiscal year ended March 31, 2021 were ¥679.9 billion, an increase of ¥3.5 billion, or 0.5%, compared to the fiscal year ended March 31, 2020. The increase was attributable mainly to an increase in commission income from sales of investment products to individuals which was offset in part by a decrease in deposit revenue due to declining U.S. interest rates.

General and administrative expenses for the fiscal year ended March 31, 2021 decreased by ¥32.6 billion, or 4.8%, compared to the fiscal year ended March 31, 2020 to ¥640.6 billion.

Equity in earnings of equity method investees—net for the fiscal year ended March 31, 2021 decreased by ¥6.2 billion, or 53.0%, compared to the fiscal year ended March 31, 2020 to ¥5.5 billion.

As a result, net business profits + net gains related to ETFs and others for the fiscal year ended March 31, 2021 increased by ¥30.3 billion, or 248.4%, compared to the fiscal year ended March 31, 2020 to ¥42.5 billion.

Corporate & Institutional Company

Gross profits + net gains related to ETFs and others for the fiscal year ended March 31, 2021 were ¥491.9 billion, an increase of ¥32.4 billion, or 7.1%, compared to the fiscal year ended March 31, 2020. The increase was attributable mainly to increases in loan interest income and solution-related revenue relating to our engagement on a large project.

General and administrative expenses for the fiscal year ended March 31, 2021 decreased by ¥6.1 billion, or 2.8%, compared to the fiscal year ended March 31, 2020 to ¥209.6 billion.

Equity in earnings of equity method investees—net for the fiscal year ended March 31, 2021 increased by ¥1.9 billion, or 95.0%, compared to the fiscal year ended March 31, 2020 to ¥3.9 billion.

As a result, net business profits + net gains related to ETFs and others for the fiscal year ended March 31, 2021 increased by ¥40.4 billion, or 16.4%, compared to the fiscal year ended March 31, 2020 to ¥286.1 billion.

Global Corporate Company

Gross profits + net gains related to ETFs and others for the fiscal year ended March 31, 2021 were ¥450.6 billion, an increase of ¥39.7 billion, or 9.7%, compared to the fiscal year ended March 31, 2020. The increase was attributable mainly to increases in loan interest income and debt capital markets-related revenue which were offset in part by a decrease in deposit revenue due to declining U.S. interest rates.

General and administrative expenses for the fiscal year ended March 31, 2021 increased by ¥5.8 billion, or 2.4%, compared to the fiscal year ended March 31, 2020 to ¥251.1 billion.

Equity in earnings of equity method investees—net for the fiscal year ended March 31, 2021 increased by ¥0.5 billion, or 4.8%, compared to the fiscal year ended March 31, 2020 to ¥10.9 billion.

As a result, net business profits + net gains related to ETFs and others for the fiscal year ended March 31, 2021 increased by ¥34.4 billion, or 19.6%, compared to the fiscal year ended March 31, 2020 to ¥210.0 billion.

Global Markets Company

Gross profits + net losses related to ETFs and others for the fiscal year ended March 31, 2021 were ¥487.2 billion, an increase of ¥75.7 billion, or 18.4%, compared to the fiscal year ended March 31, 2020. The increase was attributable mainly to strong performance in sales and trading activities.

General and administrative expenses for the fiscal year ended March 31, 2021 increased by ¥15.6 billion, or 7.7%, compared to the fiscal year ended March 31, 2020 to ¥218.2 billion.

As a result, net business profits + net losses related to ETFs and others for the fiscal year ended March 31, 2021 increased by ¥60.4 billion, or 29.1%, compared to the fiscal year ended March 31, 2020 to ¥268.2 billion.

Asset Management Company

Gross profits + net gains related to ETFs and others for the fiscal year ended March 31, 2021 decreased by ¥2.5 billion, or 4.7%, compared to the fiscal year ended March 31, 2020 to ¥50.4 billion. The decrease was attributable mainly to a decrease in fair market value of assets under management.

General and administrative expenses for the fiscal year ended March 31, 2021 decreased by ¥0.2 billion, or 0.6%, compared to the fiscal year ended March 31, 2020 to ¥32.9 billion.

Equity in earnings of equity method investees—net for the fiscal year ended March 31, 2021 decreased by \$0.2 billion, or 15.4%, compared to the fiscal year ended March 31, 2020 to \$1.1 billion.

As a result, net business profits + net gains related to ETFs and others for the fiscal year ended March 31, 2021 decreased by ¥2.3 billion, or 17.3%, compared to the fiscal year ended March 31, 2020 to ¥11.0 billion.

Geographical Segment Analysis

The following discussion relates to our geographical segment analysis for the fiscal years ended March 31, 2020 and 2021. For the discussion on our geographical segment analysis for the fiscal year ended March 31, 2019, including certain comparative discussion on our operating results for the fiscal years ended March 31, 2019 and 2020, please refer to "Item 5. Operating and Financial Review and Prospects—Geographical Segment Analysis" in our annual report on Form 20-F for the fiscal year ended March 31, 2020, filed with the SEC on July 2, 2020.

The following table presents consolidated income statement and total assets information by major geographic area. Foreign activities are defined as business transactions that involve customers residing outside of Japan. However, as our operations are highly integrated globally, we have made estimates and assumptions for the allocation of assets, liabilities, income and expenses among the geographic areas.

	An		Americas				Asia/Oceania excluding					
		Japan		nited tates	0	thers	Eı	irope	Ja	ipan, others		Total
						(in bil	lions	of yen)				
Fiscal year ended March 31, 2020:												
Total revenue ⁽¹⁾	¥	1,681	¥	801	¥	95	¥	270	¥	611	¥	3,458
Total expenses ⁽²⁾		2,009		679		41		239		337		3,305
Income (loss) before income tax												
expense		(328)		122		54		31		274		153
Net income (loss)	¥	(313)	¥	100	¥	51	¥	24	¥	244	¥	106
Total assets at end of fiscal year	¥1	37,471	¥3	4,650	¥4	,137	¥1.	5,487	¥19	9,474	¥2	11,219
Fiscal year ended March 31, 2021:												
Total revenue ⁽¹⁾	¥	2,291	¥	504	¥	154	¥	189	¥	360	¥	3,498
Total expenses ⁽²⁾		1,918		244		14		116		177		2,469
Income before income tax expense		373		260		140		73		183		1,029
Net income	¥	236	¥	227	¥	137	¥	61	¥	157	¥	818
Total assets at end of fiscal year	¥1	52,614	¥3	1,940	¥4	,405	¥14	4,150	¥1	8,542	¥2	21,651

Notes:

- (1) Total revenue includes interest and dividend income and noninterest income.
- (2) Total expenses include interest expense, provision (credit) for credit losses and noninterest expenses.

Fiscal Year Ended March 31, 2021 Compared to Fiscal Year Ended March 31, 2020

In the fiscal year ended March 31, 2021, 28.8% of our net income was derived from Japan, 27.8% from the United States, 16.8% from the Americas excluding the United States, 7.4% from Europe and 19.2% from Asia/ Oceania excluding Japan, and others. At March 31, 2021, 68.8% of total assets were allocated to Japan, 14.4% to the United States, 2.0% to the Americas excluding the United States, 6.4% to Europe and 8.4% to Asia/Oceania excluding Japan, and others.

In Japan, total revenue increased by \$610 billion from the previous fiscal year due primarily to a change from investment losses related to equity securities to investment gains related to equity securities, offset in part by a change from trading account gains—net to trading account losses—net. The change from investment losses related to equity securities to investment gains related to equity securities was due mainly to an increase in gains related to changes in the fair value of Japanese equity securities in the fiscal year ended March 31, 2021, which mostly reflected the strength in market conditions. The change from trading account gains—net to trading account losses—net was due mainly to a decrease in gains related to changes in the fair value of derivatives and foreign currency-denominated securities. Total expenses decreased by \$91 billion from the previous fiscal year due mainly to a decrease in expenses on deposits. In addition, we recorded an income tax expense of \$137 billion in Japan in the fiscal year ended March 31, 2021 compared to an income tax benefit of \$15 billion in the previous fiscal year. As a result, we recorded net income of \$236 billion in Japan in the fiscal year ended March 31, 2021 compared to net loss of \$313 billion in the previous fiscal year. Total assets in Japan increased by \$15,143 billion due primarily to an increase in investments.

In the United States, total revenue decreased by ¥297 billion due primarily to a decrease in interest income from receivables under resale agreements and securities borrowing transactions. Total expenses decreased by ¥435 billion due mainly to decreases in expenses on payables under repurchase agreements and securities lending transactions and deposits. As a result, net income in the United States increased by ¥127 billion. Total assets in the United States decreased by ¥2,710 billion due primarily to decreases in receivables under resale agreements and loans.

In the Americas excluding the United States, total revenue increased by ¥59 billion due primarily to an increase in trading account gains—net, offset in part by a decrease in interest income from loans, including fees. Total expenses decreased by ¥27 billion due mainly to a decrease in expenses on deposits. As a result, net income in the Americas excluding the United States increased by ¥86 billion. Total assets in the Americas excluding the United States increased by ¥268 billion due primarily to an increase in receivables under resale agreements.

In Europe, total revenue decreased by ¥81 billion due primarily to a decrease in interest income from loans, including fees. Total expenses decreased by ¥123 billion due mainly to a decrease in expenses on deposits. As a result, net income in Europe increased by ¥37 billion. Total assets in Europe decreased by ¥1,337 billion due primarily to a decrease in trading account assets.

In Asia/Oceania excluding Japan, and others, total revenue decreased by ¥251 billion due primarily to a decrease in interest income from loans, including fees. Total expenses decreased by ¥160 billion due mainly to a decrease in expenses on deposits. As a result, net income in Asia/Oceania excluding Japan, and others decreased by ¥87 billion. Total assets in Asia/Oceania excluding Japan, and others decreased by ¥932 billion due primarily to decreases in cash and due from banks and interest-bearing deposits.

Financial Condition

Assets

Our assets as of March 31, 2020 and 2021 were as follows:

	As of M	Increase	
	2020	2021	(decrease)
	(ir	n billions of yer	n)
Cash and due from banks	¥ 2,325	¥ 1,601	¥ (724)
Interest-bearing deposits in other banks	39,626	47,134	7,508
Call loans and funds sold	1,007	859	(148)
Receivables under resale agreements	18,581	11,623	(6,958)
Receivables under securities borrowing transactions	2,216	2,694	478
Trading account assets	28,093	26,753	(1,340)
Investments	23,676	33,041	9,365
Loans	87,528	88,581	1,053
Allowance for credit losses on loans	(441)	(651)	(210)
Loans, net of allowance	87,087	87,930	843
Premises and equipment—net	1,856	1,811	(45)
Due from customers on acceptances	168	237	69
Accrued income	324	317	(7)
Goodwill	93	93	
Intangible assets	65	56	(9)
Deferred tax assets	137	45	(92)
Other assets	5,965	7,457	1,492
Total assets	¥211,219	¥221,651	¥10,432

Total assets increased by \$10,432 billion from March 31, 2020 to \$221,651 billion as of March 31, 2021. The increase was due mainly to increases of \$9,365 billion in investments, \$7,508 billion in interest-bearing deposits in other banks and \$1,492 billion in other assets, offset by decreases of \$6,958 billion in receivables under resale agreements and \$1,340 billion in trading account assets.

Loans

Loans outstanding

The following table shows our loans outstanding as of March 31, 2020 and 2021 based on classifications by domicile and industry segment:

		As of Ma		Increase		
	2020 20			1	(decrea	
		(in billions	s of yen, exc	ept percent	ages)	
Domestic:						
Manufacturing	¥ 9,731		¥11,011		¥ 1,280	1.3%
Construction and real estate	9,603	11.0	10,492	11.8	889	0.8
Services	5,993	6.8	6,406	7.2	413	0.4
Wholesale and retail	5,220	6.0	5,357	6.0	137	0.0
Transportation and communications	3,833	4.4	3,886	4.4	53	0.0
Banks and other financial institutions ⁽¹⁾	4,635	5.3	4,696	5.3	61	0.0
Government and public institutions	2,199	2.5	1,898	2.1	(301)	(0.4)
Other industries ⁽²⁾	5,389	6.0	5,918	6.8	529	0.8
Individuals	9,428	10.8	8,984	10.1	(444)	(0.7)
Mortgage loans	8,567	9.8	8,194	9.2	(373)	(0.6)
Other	861	1.0	790	0.9	(71)	(0.1)
Total domestic	56,031	63.9	58,648	66.1	2,617	2.2
Foreign:						
Commercial and industrial ⁽³⁾	20,819	23.7	19,455	21.9	(1,364)	(1.8)
Banks and other financial institutions ⁽⁴⁾	10,475	11.9	10,449	11.8	(26)	(0.1)
Government and public institutions	317	0.4	177	0.2	(140)	(0.2)
Other	35	0.1	19	0.0	(16)	(0.1)
Total foreign	31,646	36.1	30,100	33.9	(1,546)	(2.2)
Subtotal	87,677	100.0%	88,748	100.0%	1,071	—
Less: Unearned income and deferred loan fees-net	(149)		(167)		(18)	
Total loans before allowance for credit losses on loans	¥87,528		¥88,581		¥ 1,053	

Note:

- (1) Banks and other financial institutions under Domestic includes mainly banks, securities companies, insurance companies and credit card companies.
- (2) Other industries under Domestic includes trade receivables and lease receivables of consolidated variable interest entities.
- (3) Commercial and industrial under Foreign includes ¥173 billion and ¥222 billion of lease receivables that are receivables arising from direct financing leasing for the fiscal years ended March 31, 2020 and 2021, respectively.
- (4) Banks and other financial institutions under Foreign includes mainly banks and financial services companies.

Total loans before allowance for credit losses on loans increased by ¥1,053 billion from March 31, 2020 to ¥88,581 billion as of March 31, 2021. Loans to domestic borrowers increased by ¥2,617 billion to ¥58,648 billion due mainly to increases in loans to manufacturing and construction and real estate, offset in part by a decrease in individuals.

Loans to foreign borrowers decreased by ¥1,546 billion from March 31, 2020 to ¥30,100 billion as of March 31, 2021. The decrease in loans to foreign borrowers was due mainly to a decrease in loans to commercial and industrial.

Within our loan portfolio, the proportion of loans to domestic borrowers against gross total loans increased from 63.9% to 66.1%, while that of loans to foreign borrowers against gross total loans decreased from 36.1% to 33.9%. Loans to foreign borrowers were regionally diversified.

Nonaccrual Loans

General

In accordance with our group's credit risk management policies, we use an internal rating system that consists of credit ratings for the corporate portfolio segment and pool allocations for the retail portfolio segment as the basis of our risk management infrastructure. Credit ratings consist of obligor ratings which represent the level of credit risk of the obligor, and transaction ratings which represent the ultimate possibility of losses expected on individual loans by taking into consideration various factors such as collateral or guarantees involved. In principle, obligor ratings are applied to all obligors except those to which pool allocations are applied, and are subject to regular review at least once a year as well as special review which is required whenever the obligor's credit standing changes. Pool allocations are applied to small loans that are less than a specified amount by pooling customers and loans with similar risk characteristics, and the risk is assessed mainly based on past due status and managed according to such pools. We generally review the appropriateness and effectiveness of the approach to obligor ratings and pool allocations once a year in accordance with predetermined policies and procedures.

We do not record expected credit losses for accrued interest receivables because uncollectible accrued interest is reversed through interest income in a timely manner in line with our nonaccrual and past due policies for loans. The amount of accrued interest receivables at March 31, 2021 was ¥78 billion and included in accrued income.

Obligor category ⁽¹⁾⁽²⁾	Obligor rating	Definition
Normal	А	Obligors whose certainty of debt fulfillment is very high, hence their level of credit risk is very low.
	В	Obligors whose certainty of debt fulfillment poses no problems for the foreseeable future, and their level of credit risk is low.
	С	Obligors whose certainty of debt fulfillment and their level of credit risk pose no problems for the foreseeable future.
	D	Obligors whose current certainty of debt fulfillment poses no problems, however, their resistance to future economic environmental changes is low.
Watch	E1	Obligors that require observation going forward because of either minor concerns regarding their financial position, or their somewhat weak or unstable business conditions.
	E2	Obligors that require special observation going forward because of problems with their borrowings such as reduced or suspended interest payments, problems with debt fulfillment such as failure to make principal or interest payments, or problems with their financial position as a result of their weak or unstable business conditions.
Intensive control	F	Obligors that are not yet bankrupt but are in financial difficulties and are deemed likely to become bankrupt in the future because of insufficient progress in implementing their management improvement plans or other measures (including obligors that are receiving ongoing support from financial institutions).
Substantially bankrupt	G	Obligors that have not yet become legally or formally bankrupt but are substantially insolvent because they are in serious financial difficulties and are deemed to be incapable of being restructured.
Bankrupt	Н	Obligors that have become legally or formally bankrupt.

The table below presents our definition of obligor ratings used by Mizuho Bank and Mizuho Trust & Banking:

Notes:

(1) Special attention obligors are watch obligors with debt in troubled debt restructuring or 90 days or more delinquent debt. Loans to such obligors are considered nonaccrual.

(2) We classify loans to special attention, intensive control, substantially bankrupt and bankrupt obligors as nonaccrual loans.

We consider loans to be nonaccrual when it is probable that we will be unable to collect all the scheduled payments of principal and interest when due according to the contractual terms of the loans. We classify loans to special attention, intensive control, substantially bankrupt and bankrupt obligors as nonaccrual loans. We do not have any loans to borrowers that cause management to have serious doubts as to the ability of such borrowers to comply with the present loan repayment terms for the periods presented other than those already designated as nonaccrual loans. See "Item 11. Quantitative and Qualitative Disclosures about Credit, Market and Other Risk—Credit Risk Management" for descriptions of our self-assessment procedures and our internal credit rating system.

Our credit management activities consist of activities such as efforts to provide management consultation to support borrowers' business initiatives, to increase the quantity and enhance the quality of loan collateral, and to adjust loan balances to an appropriate level, when the borrower's credit quality is showing a decline. These activities can lead to improvements in obligor classifications through improvements in the business and financial condition of borrowers and, as a result, a reduction in allowance for credit losses on loans.

We endeavor to remove nonaccrual loans from our balance sheet within three years from the time when they are categorized through methods such as collection, charge-offs, disposal and improving the borrowers' credit rating through restructuring efforts.

Loan modifications

Restructuring efforts are made through our various business revitalization support measures conducted based on requests from borrowers that are in a weakened state that require some form of support. When confronted with the decision of whether to agree to business revitalization support, which includes forgiveness of debt (including debt to equity swaps), reductions in stated interest rates to below market levels and postponement of payment of principal and/or interest (other than insignificant extensions), we carefully consider whether it is beneficial to our shareholders and depositors based on various factors such as whether (i) a legal reorganization process would significantly damage the obligor's business value so that there is a fear that the obligor will not be able to restructure its business, (ii) the restructuring plan is appropriate and is economically rational from the viewpoint of minimizing Mizuho's losses compared to other processes, (iii) both the management and shareholders of the obligor will clearly bear responsibility, and (iv) the allocation of losses among creditors is rational and highly justifiable. The triggers and factors that we review to identify restructured loans are modifications imposed by law or a court of law and alterations based on agreement with the borrower such as the reduction of the stated interest rate and forgiveness of debt (including debt to equity swaps), and we consider restructured loans, with respect to which concessions that it would not otherwise consider were granted to obligors in financial difficulty, as "troubled debt restructuring." We consider the relevant obligor to be in financial difficulty when its rating based on our internal rating system is E2 or below. The types of concessions that we would not otherwise consider include the various forms of business revitalization support described above. In general, troubled debt restructurings will return to accrual loans when we determine that the borrower poses no problems regarding current certainty of debt fulfillment, i.e., the borrower qualifies for a rating of D or above based on our internal rating system. Based on our historical experience, it typically takes approximately 1.5 years for the troubled debt restructuring loans in nonaccrual status to be returned to accrual status.

We determine whether restructured loans other than troubled debt restructurings are nonaccrual loans based on the application of our internal rating system as we do generally with respect to all obligors. We determine whether restructured loans are past due or current by comparing the obligors' payments with the modified contract terms. The effect of the restructuring on the obligors is considered in developing the allowance based on the restructuring's effect on the estimation of future cash flows of such loans. At March 31, 2021, the balance of restructurings that are troubled debt restructurings was ¥382 billion, and the balance of restructurings that are not troubled debt restructurings was ¥24 billion. Also, the amount of charge-offs recorded as a result of troubled debt restructurings that were made during the fiscal year ended March 31, 2021 was ¥5 billion.

While we maintain basic guidelines covering restructured loans, we do not have any standardized modification programs. Instead, we apply various modifications as is appropriate for the specific circumstances of the obligor in question. We do not have a policy that specifically limits the number of modifications that can be performed for a specific loan.

Balance of nonaccrual loans

The following table shows our nonaccrual loans as of March 31, 2020 and 2021:

		As of M					
	2	020	2	021	Increase (decrease)		
	Nonaccrual loans	Ratio to gross total loans	Nonaccrual loans	Ratio to gross total loans	Nonaccrual loans	Ratio to gross total loans	
		(in	billions of yen,	except percentag	ges)		
Domestic:							
Corporate:							
Large companies	¥343	0.9%	¥ 816	1.9%	¥473	1.0%	
Small and							
medium-sized							
companies	120	3.7	142	4.3	22	0.6	
Retail:							
Housing Loan	58	0.7	63	0.8	5	0.1	
Others	60	3.1	59	3.1	(1)	0.0	
Total domestic	581	1.0	1,080	1.8	499	0.8	
			,				
Foreign	135	0.4	144	0.5	9	0.1	
Total nonaccrual loans	¥716	0.8	¥1,224	1.4	¥508	0.6	

Nonaccrual loans increased by ¥508 billion from March 31, 2020 to ¥1,224 billion as of March 31, 2021. Nonaccrual loans to domestic borrowers increased by ¥499 billion due mainly to downgrades related to some large corporate borrowers reflecting changes in business environment surrounding some domestic obligors. Nonaccrual loans to foreign borrowers increased by ¥9 billion, with the effect of the depreciation of the yen against other currencies contributing to approximately one-half of the ¥9 billion increase.

Reflecting the aforementioned change, the percentage of nonaccrual loans within gross total loans increased from 0.8% as of March 31, 2020 to 1.4% as of March 31, 2021. The percentage of nonaccrual loans net of allowance for credit losses on loans to gross total loans net of allowance for credit losses on loans to gross total loans net of allowance for credit losses on loans increased from 0.32% as of March 31, 2020 to 0.65% as of March 31, 2021 due to a larger percentage increase in nonaccrual loans net of allowance for credit losses on loans than the percentage increase in gross total loans net of allowance for credit losses on loans.

Allowance for Credit Losses on Loans

Calculation of allowance for credit losses on loans

Effective April 1, 2020, the allowance for credit losses on loans is established for current expected credit losses ("CECL") on our loan portfolio in accordance with ASC 326. Additionally, as of April 1, 2020, we did not elect the fair value option for certain financial assets measured at amortized cost basis. Prior to April 1, 2020, the allowance for credit losses on loans was established based on an incurred loss model in accordance with ASC 310 and ASC 450.

We make adjustments to the allowance for credit losses on loans through provision (credit) for credit losses in the consolidated statements of income in each subsequent reporting period. Loan principal that management judges to be uncollectible, based on detailed loan reviews and a credit quality assessment, is charged off against the allowance for credit losses on loans. In general, we charge off loans when we determine that the obligor should be classified as substantially bankrupt or bankrupt. For the definition of obligor categories, see the table above in "—Nonaccrual Loans—General." Obligors in the retail portfolio segment are generally determined to be substantially bankrupt when they are past due for more than six months, and as for obligors in the corporate portfolio segment, we separately monitor the credit quality of each obligor without using time-based triggers. We maintain an appropriate allowance for credit losses on loans to represent management's estimate of the expected credit losses in our loan portfolio. The management evaluates the appropriateness of the allowance for credit losses on loans semi-annually. The allowance considers expected credit losses over the remaining expected lives of the applicable instruments. The expected life of each instrument is determined by considering expected prepayments, contractual terms and cancellation features. The allowance for credit losses involves significant judgments on a number of matters including expectations of future economic conditions, assignment of obligor ratings, valuation of collateral, and the development of qualitative adjustments.

When determining expected credit losses, a single forward-looking macroeconomic scenario is considered over a reasonable and supportable forecast period. This forward-looking macroeconomic scenario is consistent to what is used in our stress testing and is in line with the scenario used for our business plan. If the scenario does not reflect a sudden change in economic conditions adequately, it could be possible to make adjustments to the scenario. After the forecast period, we revert to long-term historical loss experience with a certain graduated transition period, to estimate losses over the remaining lives of financial assets measured at amortized cost and certain off-balance-sheet instruments. The macroeconomic scenario is updated at least semiannually and is reviewed accordingly to reflect current economic conditions and our expectation of future conditions on a timely basis. For April 1, 2020 and March 31, 2021, we used the most recent macroeconomic scenario available during our credit loss estimation process.

In terms of the internal risk ratings, for the corporate portfolio segment, the credit quality review process and the credit rating process serve as the basis for determining the allowance for credit losses on loans. Through such processes loans are categorized into groups to reflect the probability of default, whereby our management assesses the ability of borrowers to service their debt, taking into consideration current financial information, ability to generate cash, historical payment experience, analysis of relevant industry segments and current trends. For the retail portfolio segment, the different categories of past due status of loans are primarily utilized in the credit quality review and the credit rating processes as the basis for determining the allowance for credit losses on loans.

In general, we estimate expected credit losses collectively on the loans in the case of normal and watch obligors, considering the risk associated with a particular pool and the probability that the exposures within the pool will deteriorate or default. The allowance for credit losses on nonaccrual loans includes the allowance for groups of loans which were collectively evaluated for expected credit losses, in addition to the allowance for those loans that were individually evaluated for expected credit losses. See note 4 to our consolidated financial statements included elsewhere in this annual report for the definitions of obligor categories and classification of nonaccrual loans.

The estimation of expected credit losses that are evaluated collectively begins with a quantitative calculation that considers the likelihood of the borrower changing delinquency status or moving from one obligor category or rating to another. The quantitative calculation covers expected credit losses over an instrument's expected life and is estimated by applying credit loss factors to our estimated exposure at default. The credit loss factors incorporate the probability of default as well as the loss given default based on the historical loss rates. To supplement the historical loss data for overseas obligors, external credit ratings such as S&P are also used to calculate the probability of default. The model and inputs used to determine credit losses on loans that are evaluated collectively are analyzed on a periodic basis by comparing the estimated values with the actual results subsequent to the balance sheet date.

We divide its overall portfolio into domestic and foreign portfolios, and categorizes the domestic portfolio into four portfolio segments according to their risk profiles: corporate, retail, sovereign, and banks and financial institutions.

The corporate portfolio segment consists of loans originated primarily by Mizuho Bank and Mizuho Trust & Banking, and includes mainly business loans such as those used for working capital and capital expenditure, as well as loans for which the primary source of repayment of the obligation is income generated by the relevant

assets such as project finance, asset finance and real estate finance. The corporate portfolio segment is divided into two classes based on their risk characteristics: large companies, and small and medium-sized companies. For the corporate portfolio segment, we consider key economic factors such as gross domestic products for Japan and each relevant foreign location, where the portfolio is significant, and the interest rates in Japan when estimating the credit loss.

The retail portfolio segment consists mainly of residential mortgage loans originated by Mizuho Bank, and it is divided into two classes based on their risk characteristics: housing loan and others. For the retail portfolio segment, the Japanese unemployment rate is applied as a key factor. As it pertains to troubled debt restructurings in the retail portfolio segment, the restructuring itself, as well as subsequent payment defaults, if any, are considered in determining obligor categories. Expected credit loss estimates also include consideration of expected cash recoveries on loans previously charged-off, or expected recoveries on collateral dependent loans where recovery is expected through sale of the collateral.

The allowance recorded for individually evaluated loans is based on (1) the present value of expected future cash flows, after considering the restructuring effect and subsequent payment default with respect to troubled debt restructurings, discounted at the loan's initial effective interest rate, (2) the loan's observable market price, or (3) the fair value of the collateral if the loan is collateral dependent. The collateral that we obtain for loans consists primarily of real estate. In obtaining the collateral, we evaluate the fair value of the collateral and its legal enforceability. We also perform subsequent re-evaluations at least once a year. As it pertains to real estate collateral, valuation is generally performed by an appraising subsidiary which is independent from our loan origination departments by using generally accepted valuation techniques such as (1) the replacement cost approach, (2) the sales comparison approach or (3) the income approach. In the case of large real estate collateral, we generally engage third-party appraisers to perform the valuation.

Our methodology for determining the appropriate allowance for credit losses on loans also considers the imprecision inherent in the methodologies used. As a result, the amounts determined under the methodologies described above could be adjusted by management to consider the potential impact of other qualitative factors which include, but are not limited to, imprecision in macroeconomic scenario assumptions and emerging risks related to changes in the environment that are affecting specific portfolio segments. We incorporated the estimated impact of COVID-19 pandemic into the macroeconomic scenario by using assumptions such as anticipated business recovery period and current forecast for the growth rate of gross domestic product.

Balance of allowance for credit losses on loans

The following table summarizes the allowance for credit losses on loans by component and as a percentage of the corresponding loan balance as of March 31, 2020 and 2021:

	As of Ma	rch 31,	Increase	
	2020	2021	(decrease)	
	(in billions of	centages)		
Total allowance for credit losses on loans (A)	¥ 441	¥ 651	¥ 210	
Nonaccrual loans with an allowance (B)	¥ 596	¥ 1,113	¥ 517	
Nonaccrual loans without an allowance (C)	120	111	(9)	
Accrual loans ⁽¹⁾ (D)	86,961	87,524	563	
Gross total loans (E)	¥87,677	¥88,748	¥1,071	
Percentage of total allowance for credit losses on loans against gross total loans (A)/(E)x100	0.50%	0.73%	0.23%	

Note:

(1) Accrual loans refer to loans categorized as "normal obligors" and "watch obligors (excluding special attention obligors)" under our internal rating system.

Allowance for credit losses on loans increased by ¥210 billion from March 31, 2020 to ¥651 billion as of March 31, 2021 due to the recognition of expected credit losses as a result of the adoption of ASU No.2016-13. As a result, the percentage of total allowance for credit losses on loans against gross total loans increased by 0.23 percentage points to 0.73%. For further information of the adoption of ASU No.2016-13, see notes 1 and 2 to our consolidated financial statements included elsewhere in this annual report.

In the fiscal year ended March 31, 2021, nonaccrual loans increased by 70.9% due mainly to an increase in domestic nonaccrual loans. Allowance for credit losses on loans increased by 47.6%.

The coverage ratio for nonaccrual loans, calculated as the percentage of total allowance for credit losses on loans against total nonaccrual loans, decreased by 8.39 percentage points as of March 31, 2021 compared to the previous fiscal year. The decrease was due to a larger percentage increase in total nonaccrual loans than the percentage increase in total allowance for credit losses on loans.

Provision (credit) for credit losses on loans

The following table summarizes changes in our allowance for credit losses on loans, including a breakdown of charge-offs and recoveries by domicile and industry segment, in the fiscal years ended March 31, 2020 and 2021:

	Fiscal year	Increase	
	2020	2021	(decrease)
		(in billions of yen)	
Allowance for credit losses on loans at beginning of fiscal year	¥307	¥441	¥134
April 1, 2020 adoption of CECL		156	156
Adjusted Balance at beginning of period	307	597	290
Provision (credit) for credit losses on loans	156	113	(43)
Charge-offs:			
Domestic:			
Manufacturing	(6)	(19)	(13)
Construction and real estate	(1)	(1)	—
Services	(2)	(4)	(2)
Wholesale and retail	(16)	(10)	6
Transportation and communications	(1)	(3)	(2)
Other industries			—
Individuals	(5)	(4)	1
Total domestic charge-offs	(31)	(41)	(10)
Foreign	(13)	(38)	(25)
Total charge-offs	(44)	(79)	(35)
Recoveries:			
Domestic:			
Manufacturing	1	1	—
Construction and real estate	20		(20)
Services	1	—	(1)
Wholesale and retail	4	2	(2)
Individuals	1	1	
Total domestic recoveries	27	4	(23)
Foreign	1	10	9
Total recoveries	28	14	(14)
Net charge-offs	(16)	(65)	(49)
Others ⁽¹⁾	(6)	6	12
Balance at end of fiscal year	¥441	¥651	¥210

Note:

(1) "Others" includes primarily foreign exchange translation.

Provision for credit losses on loans decreased by ¥43 billion from March 31, 2020 to ¥113 billion at March 31, 2021. Provision for credit losses on loans for the fiscal year ended March 31, 2020 were larger than that for the fiscal year ended March 31, 2021 due mainly to the effects of the outbreak of COVID-19 pandemic on the former. Since we adopted ASC 326 using a modified retrospective approach, ¥156 billion of transition adjustment was recorded in Retained earnings through a cumulative-effect adjustment rather than in Provision (credit) for credit losses. For further information of the adoption of ASC 326, see notes 1 and 2 to our consolidated financial statements included elsewhere in this annual report.

Charge-offs increased by ¥35 billion from the previous fiscal year to ¥79 billion for the fiscal year ended March 31, 2021. The increase was due mainly to increases in charge-offs of foreign loans and domestic loans to certain borrows in manufacturing.

Investments

The majority of our investments are available-for-sale and held-to-maturity securities, which at March 31, 2020 and 2021 were as follows:

			As of M	arch 31,					
		2020			2021		Increase (decrease)		
	Amortized cost	Fair value	Net unrealized gains (losses)	Amortized cost	Fair value	Net unrealized gains (losses)	Amortized cost	Fair value	Net unrealized gains (losses)
				(in bi	illions of g	yen)			
Available-for-sale securities:									
Debt securities:									
Japanese government bonds	¥12,652	¥12,603	¥(49)	¥20,954	¥20,921	¥(33)	¥8,302	¥8,318	¥ 16
Other than Japanese government									
bonds	6,481	6,510	29	6,903	6,932	29	422	422	
Total	¥19,133	¥19,113	¥(20)	¥27,857	¥27,853	¥ (4)	¥8,724	¥8,740	¥ 16
Held-to-maturity securities:									
Debt securities:									
Japanese government bonds	¥ 480	¥ 493	¥ 13	¥ 480	¥ 490	¥ 10	¥ —	¥ (3)) ¥ (3)
Agency mortgage-backed									
securities	382	382	_	407	414	7	25	32	7
Total	¥ 862	¥ 875	¥ 13	¥ 887	¥ 904	¥ 17	¥ 25	¥ 29	¥ 4

Available-for-sale securities measured at fair value increased by ¥8,740 billion from March 31, 2020 to ¥27,853 billion at March 31, 2021. This increase was due primarily to an increase in Japanese government bonds. Held-to-maturity securities measured at amortized cost increased by ¥25 billion from March 31, 2020 to ¥887 billion at March 31, 2021. See note 3 to our consolidated financial statements included elsewhere in this annual report for details of other investments included within investments.

The amount of our funding through deposits significantly exceeds our total loans. As a result, we allocate a significant portion of such excess among investments in debt securities, including Japanese government bonds and investments in equity securities consisting mainly of common stock of Japanese listed company customers. We will continue our efforts to dispose of cross-shareholdings in order to decrease the potential impact on our financial position due to fluctuations in stock prices, and to be able to fully perform financial intermediary functions even under periods of stress.

Fluctuations in long-term interest rates lead to changes in the fair value of our portfolio of debt securities, a majority of which consists of Japanese government bonds. As of March 31, 2021, we had a total of ¥27,853 billion of available-for-sale securities within our investments, of which ¥20,921 billion was Japanese government bonds. We had ¥19,113 billion and ¥27,853 billion of available-for-sale securities measured at fair value as of March 31, 2020 and 2021, respectively, and net unrealized losses of ¥20 billion and ¥4 billion were reflected in accumulated other comprehensive income, net of tax as of such dates, respectively. As the negative interest rate policy of the Bank of Japan started in February 2016 and the resulting fluctuations in interest rates may have a substantial impact on the value of our Japanese government bond portfolio, in order to prepare for the risk of sudden and significant future interest rate change, we continue to manage our Japanese government bond portfolio conservatively by managing the average remaining period of our portfolio and strengthening risk management, including through the use of internal stress tests. Average remaining period of our Japanese government bond portfolio as of March 31, 2021 was approximately 1.1 years compared to 2.4 years as of March 31, 2020.

Risk management related to our securities portfolio continues to be a key focus in light of the increase in instability and uncertainty in the global economy in recent years.

Trading Account Assets

Trading account assets decreased by ¥1,340 billion from March 31, 2020 to ¥26,753 billion at March 31, 2021. The decrease was due mainly to decreases in the market value of receive-fixed, pay-variable derivative instruments based on interest rate contracts reflecting a fluctuation in long-term interest rates and in U.S. treasury bonds and other foreign government bonds for which the fair value option was elected due to sales and redemptions.

Liabilities

The following table shows our liabilities as of March 31, 2020 and 2021:

	As of March 31,		Increase	
	2020	2021	(decrease)	
	(ii	n billions of yen)		
Deposits	¥144,948	¥151,010	¥ 6,062	
Due to trust accounts	250	381	131	
Call money and funds purchased	2,263	1,313	(950)	
Payables under repurchase agreements	17,971	18,607	636	
Payables under securities lending transactions	1,424	1,208	(216)	
Other short-term borrowings	4,914	9,086	4,172	
Trading account liabilities	12,417	10,878	(1,539)	
Bank acceptances outstanding	168	237	69	
Income taxes payable	69	57	(12)	
Deferred tax liabilities	26	77	51	
Accrued expenses	249	194	(55)	
Long-term debt	10,346	11,706	1,360	
Other liabilities	6,998	7,209	211	
Total liabilities	¥202,043	¥211,963	¥ 9,920	

Total liabilities increased by \$9,920 billion from March 31, 2020 to \$211,963 billion as of March 31, 2021. The increase was due primarily to increases of \$6,062 billion in deposits, \$3,773 billion in short-term borrowings and \$1,360 billion in long-term debt, offset by a decrease of \$1,539 billion in trading account liabilities. We analyze short-term borrowings, consisting of due to trust accounts, call money and funds purchased, payables under repurchase agreements, payables under securities lending transactions and other short-term borrowings, on a combined basis.

Deposits

The following table shows a breakdown of our deposits as of March 31, 2020 and 2021:

	As of March 31,		Increase	
	2020	2021	(decrease)	
	(iı			
Domestic:				
Noninterest-bearing deposits	28,110	¥ 29,818	¥ 1,708	
Interest-bearing deposits	86,651	92,037	5,386	
Total domestic deposits	114,761	121,855	7,094	
Foreign:				
Noninterest-bearing deposits	2,186	2,332	146	
Interest-bearing deposits	28,001	26,823	(1,178)	
Total foreign deposits	30,187	29,155	(1,032)	
Total deposits	¥144,948	¥151,010	¥ 6,062	

Deposits increased by ¥6,062 billion from March 31, 2020 to ¥151,010 billion at March 31, 2021. Domestic deposits increased by ¥7,094 billion from March 31, 2020 to ¥121,855 billion at March 31, 2021. Domestic interest-bearing deposits increased by ¥5,386 billion from March 31, 2020 to ¥92,037 billion at March 31, 2021 due mainly to increases in ordinary deposits and certificates of deposit, offset in part by a decrease in time deposits. Domestic noninterest-bearing deposits increased by ¥1,708 billion to ¥29,818 billion at March 31, 2020 to ¥29,155 billion at March 31, 2021 due mainly to a decrease in current accounts. Foreign deposits decreased by ¥1,032 billion from March 31, 2020 to ¥29,155 billion at March 31, 2021 due mainly to a decrease in time deposits, offset in part by an increase in certificates of deposit.

Short-term Borrowings

The following table shows a breakdown of our short-term borrowings as of March 31, 2020 and 2021:

			As of M	arch 31,					
	2020				2021		- Increase(decrease)		
	Domestic	Foreign	Total	Domestic	Foreign	Total	Domestic	Foreign	Total
				(in bi	llions of y	en)			
Due to trust accounts	¥ 250	¥ —	¥ 250	¥ 381	¥ —	¥ 381	¥ 131	¥ —	¥ 131
Call money and funds purchased, and payables under repurchase agreements and securities									
lending transactions	6,616	15,042	21,658	5,205	15,923	21,128	(1,411)	881	(530)
Other short-term borrowings	4,442	472	4,914	6,783	2,303	9,086	2,341	1,831	4,172
Total short-term borrowings	¥11,308	¥15,514	¥26,822	¥12,369	¥18,226	¥30,595	¥ 1,061	¥2,712	¥3,773

Short-term borrowings increased by ¥3,773 billion from March 31, 2020 to ¥30,595 billion at March 31, 2021. Domestic short-term borrowings increased by ¥1,061 billion due mainly to an increase in other short-term borrowings, offset in part by a decrease in call money. Foreign short-term borrowings increased by ¥2,712 billion due mainly to increases in other short-term borrowings and payables under repurchase agreements.

Trading Account Liabilities

Trading account liabilities decreased by \$1,539 billion from March 31, 2020 to \$10,878 billion at March 31, 2021. The decrease was due mainly to a decrease in the market value of receive-variable, pay-fixed derivative instruments based on interest rate contracts reflecting a fluctuation in long-term interest rates.

Equity

The following table shows a breakdown of equity as of March 31, 2020 and 2021:

	As of March 31,		Increase	
	2020	2021	(decrease)	
	(in	billions of yen)		
MHFG shareholders' equity:				
Common stock	¥5,827	¥5,827	¥—	
Retained earnings	2,700	2,967	267	
Accumulated other comprehensive income (loss), net of tax	(9)	318	327	
Treasury stock, at cost	(6)	(7)	(1)	
Total MHFG shareholders' equity	8,512	9,105	593	
Noncontrolling interests	664	583	(81)	
Total equity	¥9,176	¥9,688	¥ 512	

Total equity increased by ¥512 billion from March 31, 2020 to ¥9,688 billion due mainly to the change from accumulated other comprehensive loss, net of tax to accumulated other comprehensive income, net of tax, and an increase in retained earnings, offset in part by a decrease in noncontrolling interests.

Retained earnings increased by ¥267 billion from March 31, 2020 to ¥2,967 billion at March 31, 2021. This increase was due primarily to net income attributable to MHFG shareholders for the fiscal year ended March 31, 2021 of ¥582 billion, offset in part by dividend payments of ¥190 billion.

We recorded accumulated other comprehensive income, net of tax of ¥318 billion as of March 31, 2021 compared to accumulated other comprehensive loss, net of tax of ¥9 billion as of March 31, 2020. The change was due primarily to pension liability adjustments of ¥328 billion.

Noncontrolling interests decreased by ¥81 billion from March 31, 2020 to ¥583 billion at March 31, 2021. The decrease was due mainly to deconsolidation of certain investment funds, offset in part by increases in net assets of certain investment funds that we consolidate.

Liquidity

We continuously endeavor to enhance the management of our liquidity profile to meet our customers' loan demand and deposit withdrawals and respond to unforeseen situations such as adverse movements in stock prices, foreign currencies exchange rates, interest rates and other markets or changes in general domestic or international conditions. We manage our liquidity profile through the continuous monitoring of our cash flow situation, the enforcement of upper limits on funds raised in financial markets and other means as further set forth in "Item 11. Quantitative and Qualitative Disclosures about Credit, Market and Other Risk—Liquidity Risk Management."

Deposits, based on our broad customer base and brand recognition in Japan, have been our primary source of liquidity. Our total deposits increased by \$6,062 billion, or 4.2%, from the end of the previous fiscal year to \$151,010 billion as of March 31, 2021. Our average balance of deposits for the fiscal year ended March 31, 2021 of \$152,547 billion exceeded our average balance of loans for the same period by \$61,077 billion. We invested the excess portion primarily in marketable securities and other high liquidity assets.

Secondary sources of liquidity include short-term borrowings such as call money and funds purchased and payables under repurchase agreements. We also issue long-term debt, including both senior and subordinated debt, as additional sources for liquidity. We utilize short-term borrowings to diversify our funding sources and to manage our funding costs. We raise subordinated long-term debt for the purpose of improving our capital

adequacy ratios, which also enhances our liquidity profile. We believe we are able to access such sources of liquidity on a stable and flexible basis based on our current credit ratings. The following table shows credit ratings assigned to us and to our principal banking subsidiaries by S&P and Moody's as of May 31, 2021:

	As of May 31, 2021						
	S&P			Moody's			
	Long-term	Short-term	Stand-alone credit profile	Long-term	Short-term	Baseline credit assessment	
Mizuho Financial Group	A-	_		A1	P-1		
Mizuho Bank	А	A-1	а	A1	P-1	baa1	
Mizuho Trust & Banking	А	A-1	а	A1	P-1	baa1	

We source our funding in foreign currencies primarily from corporate customers, foreign governments, financial institutions and institutional investors, through short-term and long-term financing, under terms and pricing commensurate with our credit ratings above, and customer deposits. In the event of future declines in our credit quality or that of Japan in general, we expect to be able to purchase foreign currencies in sufficient amounts using the yen funds raised through our domestic customer base. As further measures to support our foreign currency liquidity, we hold foreign debt securities, maintain credit lines and swap facilities denominated in foreign currencies.

In order to maintain appropriate funding liquidity, our principal banking subsidiaries hold highly liquid investment assets such as Japanese government bonds as liquidity reserve assets. We monitor the amount of liquidity reserve assets and report such amount to the Risk Management Committee, the Balance Sheet Management Committee, the Executive Management Committee and the President & Group CEO on a regular basis. Minimum regulatory reserve amounts, or the reserve amount deposited with the Bank of Japan pursuant to applicable regulations that is calculated as a specified percentage of the amount of deposits held by our principal banking subsidiaries, are excluded in connection with our management of liquidity reserve asset levels. We established and apply classifications for the cash flow conditions affecting the group, including the amount of liquidity reserve assets, that range from "Normal" to "Anxious" and "Crisis" categories, and take appropriate actions based on such conditions. As of March 31, 2021, the balance of Japanese government bonds included within our investments and measured at fair value was ¥20.9 trillion (excluding held-to-maturity securities), and a majority of this amount, which has historically not fluctuated significantly over the course of a fiscal year, was classified as the principal component of liquidity reserve assets.

Set forth below are the averages of the daily end balances of consolidated LCR data of Mizuho Financial Group, and consolidated and non-consolidated LCR data of our principal banking subsidiaries, for the fourth quarter of the fiscal year ended March 31, 2021. The figures are calculated based on our financial statements prepared in accordance with Japanese GAAP and the LCR guidelines established by the Financial Services Agency. All yen figures in this table are truncated.

	Fourth quarter of fiscal year ended March 31, 2021
	(in billions of yen, except percentages)
Mizuho Financial Group (Consolidated)	
Total high-quality liquid assets ("HQLA") allowed to be included in the	
calculation (weighted)	¥72,792
Net cash outflows (weighted)	53,607
LCR	135.8%
Mizuho Bank (Consolidated)	
Total HQLA allowed to be included in the calculation (weighted)	¥69,061
Net cash outflows (weighted)	51,160
LCR	135.0%
Mizuho Bank (Non-consolidated)	
Total HQLA allowed to be included in the calculation (weighted)	¥68,427
Net cash outflows (weighted)	49,601
LCR	137.9%
Mizuho Trust and Banking (Consolidated)	
Total HQLA allowed to be included in the calculation (weighted)	¥ 1,959
Net cash outflows (weighted)	1,387
LCR	141.9%
Mizuho Trust and Banking (Non-consolidated)	
Total HQLA allowed to be included in the calculation (weighted)	¥ 1,901
Net cash outflows (weighted)	1,266
LCR	151.0%

For more information on LCR, see "Item 4. Information on the Company—Supervision and Regulation— Liquidity."

Capital Adequacy

All yen figures and percentages in this subsection are truncated. Accordingly, the total of each column of figures may not be equal to the total of the individual items.

Regulatory Capital Requirements

Mizuho Financial Group and its principal banking subsidiaries are subject to regulatory capital requirements administered by the Financial Services Agency in accordance with the provisions of the Banking Act and related regulations. Failure to meet minimum capital requirements may initiate certain mandatory actions by regulators that, if undertaken, could have a direct material effect on our financial condition and results of operations.

The capital adequacy guidelines applicable to Japanese banks and bank holding companies with international operations supervised by the Financial Services Agency closely follow the risk-adjusted approach proposed by BCBS and are intended to further strengthen the soundness and stability of Japanese banks. In December 2010, BCBS issued the Basel III rules text (later revised in June 2011, January 2013, October 2014 and December 2017), which presents the details of global regulatory standards on bank capital adequacy and liquidity agreed by the Governors and Heads of Supervision, which is the oversight body of BCBS, and endorsed

by the G20 Leaders at the Seoul summit in November 2010. The rules text sets out higher and better-quality capital, better risk coverage, the introduction of a leverage ratio as a backstop to the risk-based requirement, and the introduction of the capital conservation buffer and countercyclical capital buffer as measures to promote the build-up of capital that can be drawn down in periods of stress, and the introduction of two global liquidity standards. The Financial Services Agency's revisions to its capital adequacy guidelines became effective from March 31, 2013, which generally reflect the rules in the Basel III rules text that have been applied from January 1, 2013. The framework of Basel III is based on the following three pillars: minimum capital requirements; supervisory review; and market discipline. Under the first pillar, the capital ratio is calculated by dividing regulatory capital, or risk-based capital, by risk-weighted assets. Under the second pillar, banks are required to maintain adequate capital to support all of the major risks in their business and are encouraged to develop and use better risk management techniques in monitoring and managing such risks. Under the third pillar, banks are required to enhance disclosure, including disclosure of details of the capital adequacy ratio, the amount of each type of risk and the method of calculation used so that the market may make more effective evaluations.

With regard to risk-based capital, the guidelines based on Basel III set out higher and better-quality capital standards compared to those under Basel II, which had been effective until Basel III was applied. The guidelines based on Basel III require a target minimum standard capital adequacy ratio of 8%, Tier 1 capital ratio of 6% and Common Equity Tier 1 capital ratio of 4.5%, on both a consolidated and non-consolidated basis for banks with international operations, such as Mizuho Bank and Mizuho Trust & Banking, or on a consolidated basis for bank holding companies with international operations, such as Mizuho Financial Group.

Risk-based capital, calculated from financial statements prepared under Japanese GAAP, is classified into the following two tiers: Tier 1 capital; and Tier 2 capital. Tier 1 capital consists of Common Equity Tier 1 capital and Additional Tier 1 capital. Common Equity Tier 1 capital generally consists of common stock, capital surplus, retained earnings, accumulated other comprehensive income and other disclosed reserves and others less any regulatory adjustments. Additional Tier 1 capital generally consists of instruments issued by a bank or its holding company that meet the criteria for inclusion in Additional Tier 1 capital and others less any regulatory adjustments. Tier 2 capital generally consists of instruments issued by a bank or its holding company such as subordinated debt that meet the criteria for inclusion in Tier 2 capital, general reserve for possible losses on loans (equaling the sum of (i) the excess of the amount of qualified reserves over the amount of expected losses and (ii) the amount of general reserves calculated based on the standardized approach) and others less any regulatory adjustments. Regulatory adjustments such as goodwill and other intangibles, and defined benefit pension fund assets and liabilities, are to be applied mainly to the calculation of Common Equity Tier 1 capital in the form of deductions.

Under Basel III, capital instruments that no longer qualify as Additional Tier 1 capital or Tier 2 capital are being phased out beginning March 2013 by increments of 10% until becoming fully effective in March 2022. Our existing subordinated debt issued before March 2013 (the amounts thereof included within Tier 2 capital as of March 31, 2021 being \pm 168.7 billion) are subject to the phase-out arrangements.

In November 2011, the Financial Stability Board ("FSB") published policy measures to address the systemic and moral hazard risks associated with systemically important financial institutions. The policy measures include requirements for G-SIBs to have additional loss absorption capacity tailored to the impact of their default, ranging from 1% to 2.5% of risk-weighted assets, to be met with Common Equity Tier 1 capital, which would be in addition to the minimum Common Equity Tier 1 capital ratio of 4.5%, the capital conservation buffer of 2.5% and the countercyclical capital buffer. We were included in the list of G-SIBs updated in November 2020 and were allocated to the category that would require 1.0% of additional loss absorbency.

In November 2015, the Financial Services Agency published the revised capital adequacy guidelines to introduce the Basel III rules text regarding the capital conservation buffer, the countercyclical capital buffer and the additional loss absorption capacity requirement for G-SIBs and domestic systemically important banks

("D-SIBs"). These guidelines became effective on March 31, 2016. The capital conservation buffer, the countercyclical capital buffer and the additional loss absorption capacity requirement for G-SIBs and D-SIBs must be met with Common Equity Tier I capital under the revised guidelines, and if such buffer and requirement are not satisfied, a capital distribution constraints plan is required to be submitted to the Financial Services Agency and carried out. The capital conservation buffer became fully effective in March 2019 at 2.5%. In addition, subject to national discretion by the respective regulatory authorities, if the relevant national authority judges a period of excess credit growth to be leading to the build-up of system-wide risk, a countercyclical capital buffer ranging from 0% to 2.5% would also be imposed on banking organizations. The countercyclical capital buffer is a weighted average of the buffers deployed across all the jurisdictions to which the banking organization has credit exposures.

In December 2015, the Financial Services Agency published a capital adequacy guideline regarding the designation of G-SIBs and D-SIBs in Japan. We were designated as both a G-SIB and a D-SIB, and the additional loss absorption capacity requirement applicable to us was 1.0% on a fully effective basis. The additional loss absorption capacity requirement was the same as that imposed by the FSB, which became fully effective in March 2019 at 1.0%.

The Leverage Ratio framework is critical and complementary to the risk-based capital framework that will help ensure broad and adequate capture of both on- and off-balance sheet sources of banks' leverage. This simple, non-risk-based measure is intended to restrict the build-up of excessive leverage in the banking sector to avoid destabilizing deleveraging processes that can damage the broader financial system and the economy. Implementation of the leverage ratio requirements began with bank-level reporting to national supervisors of the leverage ratio and its components, and public disclosure is required from January 2015. Basel III's leverage ratio is defined as the "capital measure" (numerator) divided by the "exposure measure" (denominator) and is expressed as a percentage. The capital measure is defined as Tier 1 capital, and the minimum leverage ratio is defined as 3%.

The Financial Services Agency applied the requirement to meet the minimum leverage ratio for bank holding companies and banks with international operations from March 31, 2019. The minimum leverage ratio is defined as 3% on a consolidated basis for bank holding companies with international operations, such as Mizuho Financial Group, or on both a consolidated and non-consolidated basis for banks with international operations, such as Mizuho Such as Mizuho Bank and Mizuho Trust & Banking.

Related to regulatory capital requirements, in November 2015, the FSB issued the final TLAC standard for G-SIBs. The TLAC standard has been designed so that failing G-SIBs will have sufficient loss-absorbing and recapitalization capacity available in resolution for authorities to implement an orderly resolution. G-SIBs are required to meet the TLAC requirement alongside the minimum regulatory requirements set out in the Basel III framework.

Following the publication of the final TLAC standards for G-SIBs by the FSB, in April 2016, the Financial Services Agency published an explanatory paper outlining its approach for the introduction of the TLAC framework in Japan, and a revised version of this document was published in April 2018. In March 2019, the Financial Services Agency published regulatory notices and related materials to implement the TLAC requirements in Japan, which is phased in for Japanese G-SIBs from March 31, 2019. According to the Financial Services Agency's approach above, which is subject to change based on future international discussions, the preferred resolution strategy for Covered SIBs is SPE resolution, in which resolution tools are applied to the ultimate holding company of a group by a single national resolution authority, although the actual measures to be taken will be determined on a case-by-case basis considering the actual condition of the relevant Covered SIB in crisis. To implement this SPE resolution strategy effectively under the FSB's final TLAC standards and the Japanese TLAC requirements, the ultimate holding company in Japan of the relevant Covered SIB designated as the resolution entity in Japan of such Covered SIB by the Financial Services Agency (the "Domestic Resolution Entity") are required to (i) meet the minimum external TLAC requirements, and (ii) cause their material

subsidiaries or material sub-groups that are designated as systemically important by the Financial Services Agency or that are subject to TLAC requirements or similar requirements by the relevant foreign authority to maintain a certain level of capital and debt recognized as having loss-absorbing and recapitalization capacity, or internal TLAC. Under the Japanese TLAC regulations, the Financial Services Agency designated Mizuho Financial Group as the Domestic Resolution Entity, and designated Mizuho Bank, Mizuho Trust & Banking and Mizuho Securities as Mizuho Financial Group's material subsidiaries in Japan. External TLAC eligible instruments generally consist of instruments issued by the Domestic Resolution Entity of the relevant Covered SIB that meet the criteria for inclusion in external TLAC requirements and others less any regulatory adjustments. Internal TLAC eligible instruments generally consist of the relevant Covered SIBs as systemically important by the Financial Services Agency, which are subject to the internal TLAC requirements such as subordinated debt that meet the criteria for inclusion in internal TLAC requirements and others less any regulatory internal TLAC requirements and others less any regulatory adjustments.

Under the Japanese TLAC regulations, G-SIBs are required to meet a minimum TLAC requirement of at least 16% of the resolution group's risk-weighted assets as from March 31, 2019 and at least 18% as from March 31, 2022. Minimum TLAC must also be at least 6% of the Basel III leverage ratio denominator from March 31, 2019, and at least 6.75% from March 31, 2022. In addition, Japanese G-SIBs are allowed to count the Japanese Deposit Insurance Fund Reserves in an amount equivalent to 2.5% of their consolidated risk-weighted assets from March 31, 2019, and 3.5% of their consolidated risk-weighted assets from March 31, 2022, as their external TLAC. For more information regarding the Japanese TLAC regulations, see "Item 4. Information on the Company—Supervision and Regulation—Total Loss Absorbing Capacity."

In December 2017, the BCBS published the finalized Basel III reforms endorsed by the GHOS. The finalized reforms complement the initial phase of Basel III reforms, seek to restore credibility in the calculation of risk-weighted assets and improve the comparability of banks' capital ratios. In addition, under the finalized Basel III reforms, G-SIBs are required to meet a leverage ratio buffer, which will take the form of a Tier 1 capital buffer set at 50% of the applicable G-SIB's risk-weighted capital buffer, and various refinements are made to the definition of the leverage ratio exposure measure based on the text of the leverage ratio framework issued by the BCBS in January 2014. Furthermore, in January 2019, the GHOS endorsed the finalized market risk capital framework that was scheduled to take effect as of January 1, 2022, concurrent with the implementation of the finalized Basel III reforms. The revised framework was initially scheduled to mainly take effect from January 1, 2022. In March 2020, however, the GHOS announced that, in order to provide additional operational capacity for banks and supervisors to respond to the immediate financial stability priorities resulting from the impact of the coronavirus disease (COVID-19) on the global banking system, it endorsed a set of measures, including the deferral of the implementation date of the finalized Basel III reforms by one year to January 1, 2023, and the extension of the accompanying transitional arrangements for the output floor by one year to January 1, 2028, as well as the implementation date of the finalized market risk capital framework by one year to January 1, 2023. As a result, under the finalized Basel III reforms, the revisions to the capital floor will be phased in from January 1, 2023, with the initial capital floor of 50%, and will be fully implemented at 72.5% from January 1, 2028, and the leverage ratio requirements under the finalized definition of the leverage ratio exposure measure and the leverage ratio buffer requirement for G- SIBs will take effect from January 1, 2023.

Following the announcement by the GHOS described above, on March 30, 2020, the Financial Services Agency also announced that the Basel III finalization framework is scheduled to be implemented in Japan from March 2023. Furthermore, the Financial Services Agency published its draft regulatory policy directions for the implementation of the Basel III finalization framework in Japan on December 24, 2020 and the draft amendments to the regulatory notices regarding operational risk under the Basel III finalization framework on March 31, 2021. In June 2020, in coordination with the monetary policy of the Bank of Japan in response to the impact of the COVID-19, the Financial Services Agency amended the leverage ratio regulations and TLAC regulations which introduced the temporary measures to exclude amounts of deposits to the Bank of Japan from calculation of the leverage ratio and external TLAC ratio on total exposure basis from June 30, 2020 until

March 31, 2021, due to the uncertainty on the impact of COVID-19. In March 2021, the implementation period of such temporary measures was extended for one year until March 31, 2022. For more information, see "Item 4. Information on the Company—Supervision and Regulation—Capital Adequacy" and "Item 4. Information on the Company—Supervision and Regulation—Leverage Ratio."

If the capital adequacy ratio or the leverage ratio of a financial institution falls below the required level, the Financial Services Agency may, depending upon the extent of capital deterioration, take certain corrective action, including requiring the financial institution to submit an improvement plan to strengthen its capital base, reduce its total assets, restrict its business operations or other actions that could have a material effect on its financial condition and results of operations. If the capital conservation buffer, the countercyclical capital buffer and the additional loss absorption capacity requirement for G-SIBs and D-SIBs are not satisfied, a capital distribution constraints plan is required to be submitted to the Financial Services Agency and carried out. The capital distribution constraints plan is required to be considered reasonable to restore the capital buffer and include restrictions on capital distributions, such as dividends, share buybacks and bonuses payments, up to a certain amount as determined depending on the level of the capital buffer.

Unless otherwise specified, the regulatory capital information set forth in this "—Capital Adequacy" is based on the current Basel III rules.

Consolidated Capital Adequacy Ratios and Leverage Ratios

Our capital adequacy ratios and leverage ratios as of March 31, 2020 and 2021, calculated in accordance with Japanese GAAP and the guidelines established by the Financial Services Agency, were as set forth in the following table:

	As		
	March 31, 2020	March 31, 2021	Increase (decrease)
	(in billions o	of yen, except per	centages)
Common Equity Tier 1 capital	¥ 7,244.7	¥ 7,849.9	¥ 605.1
Additional Tier 1 capital	1,779.6	1,851.9	72.3
Tier 1 capital	9,024.4	9,701.9	677.5
Tier 2 capital	1,697.8	1,683.4	(14.4)
Total capital	¥10,722.2	¥11,385.3	¥ 663.1
Risk-weighted assets	¥62,141.2	¥67,481.9	¥5,340.7
Common Equity Tier 1 capital ratio	11.65%	11.63%	(0.02)%
Required Common Equity Tier 1 capital ratio ⁽¹⁾	8.01%	8.01%	_
Tier 1 capital ratio	14.52%	14.37%	(0.15)%
Required Tier 1 capital ratio ⁽¹⁾	9.51%	9.51%	_
Total capital ratio	17.25%	16.87%	(0.38)%
Required total capital ratio ⁽¹⁾	11.51%	11.51%	—
CET1 available after meeting the bank's minimum capital requirements	7.15%	7.13%	(0.02)%
Leverage ratio	4.08%	4.83%	²⁾ 0.75%

Note:

(1) The required ratios described above, as of March 31, 2020 and 2021, include the capital conservation buffer of 2.5%, the countercyclical capital buffer of 0.01%, and the additional loss absorbency requirements for G-SIBs and D-SIBs of 1.00%, which are all in addition to the regulatory minima. The respective required amounts are determined by applying the ratios to the sum of the risk-weighted assets and certain other risk amounts. These buffers and additional loss absorbency requirements are applied to us but not to our banking subsidiaries.

(2) As of March 31, 2021, the leverage ratio on a consolidated basis (excluding the impact of any applicable temporary exemption of deposits with the Bank of Japan) was 4.03%.

Our total capital ratio as of March 31, 2021 was 16.87%, a decrease of 0.38 % points compared to March 31, 2020. Our Tier 1 capital ratio as of March 31, 2021 was 14.37%, a decrease of 0.15 % points compared to March 31, 2020. Our Common Equity Tier 1 capital ratio as of March 31, 2021 was 11.63%, a decrease of 0.02% points compared to March 31, 2020. Our total capital ratio, Tier 1 capital ratio and Common Equity Tier 1 capital ratio decreased due mainly to an increase in the risk-weighted assets partly as a result of funding support related to COVID-19 pandemic. We believe that we were in compliance with all capital adequacy requirements to which we were subject as of March 31, 2021.

Principal Banking Subsidiaries

Capital adequacy ratios and leverage ratios of our principal banking subsidiaries, on a consolidated basis, as of March 31, 2020 and 2021, calculated in accordance with Japanese GAAP and the guidelines established by the Financial Services Agency, were as set forth in the following table:

	As o	of		
	March 31, 2020	March 31, 2021	Increase (decrease)	
Mizuho Bank				
Common Equity Tier 1 capital ratio	11.39%	11.11%	(0.28)%	
Tier 1 capital ratio	14.50%	14.05%	(0.45)%	
Total capital ratio	17.29%	16.57%	(0.72)%	
Leverage ratio	4.02%	4.67%	0.65%	
Mizuho Trust & Banking				
Common Equity Tier 1 capital ratio	23.64%	28.94%	5.30%	
Tier 1 capital ratio	23.66%	28.94%	5.28%	
Total capital ratio	23.74%	28.94%	5.20%	
Leverage ratio	6.79%	11.41%	4.62%	

We believe each of our principal banking subsidiaries was in compliance with all capital adequacy requirements to which it was subject as of March 31, 2021.

Our securities subsidiary in Japan is also subject to the capital adequacy requirement under the Financial Instruments and Exchange Act. Under this requirement, securities firms whose total assets exceed ¥1 trillion, such as Mizuho Securities, must maintain a minimum capital adequacy ratio of 120% both on a consolidated and non-consolidated basis calculated as a percentage of capital accounts less certain assets, as determined in accordance with Japanese GAAP, against amounts equivalent to market, counterparty and basic risks. Specific guidelines are issued as a ministerial ordinance and a regulatory notice that detail the definition of essential components of the capital ratios, including capital, disallowed assets and risks, and related measures. Failure to maintain a minimum capital ratio will trigger mandatory regulatory actions. For example, each on a non-consolidate basis, a capital ratio of less than 140% will call for regulatory reporting, a capital ratio of less than 120% may lead to an order to change the business conduct or place the property in trust and a capital ratio of less than 100% may lead to a temporary suspension of all or part of the business operations and further, to the cancellation of the license to act as a securities broker and dealer. We believe, as of March 31, 2021, that our securities subsidiary in Japan was in compliance with all capital adequacy requirements to which it was subject.

Off-balance-sheet Arrangements

We engage in various types of off-balance-sheet arrangements in the ordinary course of our business to meet the financing needs of our customers. These arrangements include various guarantees and commitments. The following tables show the contractual or notional amounts of our guarantees and undrawn commitments as of March 31, 2020 and 2021:

	As of March 31,		Increase
	2020	2021	(decrease)
		(in billions of yen)	
Guarantees:			
Performance guarantees	¥ 2,456	¥ 2,730	¥ 274
Guarantees on loans	301	348	47
Guarantees on securities	110	79	(31)
Other guarantees	2,314	2,390	76
Guarantees for the repayment of trust principal	59	28	(31)
Liabilities of trust accounts	446	480	34
Derivative financial instruments	21,756	23,933	2,177
	As of	f March 31,	Increase
	2020	2021	(decrease)
		(in billions of yen)	
Commitments:			
Commitments to extend credit	¥76,633	¥93,999	¥17,366
Commercial letters of credit	690	797	107
Total commitments	¥77,323	¥94,796	¥17,473

See note 23 to our consolidated financial statements included elsewhere in this annual report for the description of the nature of the various types of guarantees and commitments.

The contractual or notional amounts of these instruments generally represent the maximum potential amounts of future payments without consideration of possible recoveries under recourse provisions or from collateral held. For example, the amount under commitments to extend credit does not necessarily equal the impact that such commitment will have on our future cash flow, because many of these commitments expire without our making actual credit extensions up to the full commitment amount or at all. Also, many of the agreements related to the commitments to extend credit include terms that allow us to refuse, or reduce the amount of, credit extensions based on changes in the financial environment, declines in the obligor's credit quality and other reasons. Finally, we receive collateral such as real estate and securities at the time of the contract as we deem necessary, and we regularly review the credit quality of the customer based on the internal guidelines and revise the terms of the contract as we deem necessary to manage credit risks.

Some of our off-balance-sheet arrangements are related to activities of special purpose entities, most of which are variable interest entities. For further information, see note 24 to our consolidated financial statements included elsewhere in this annual report.

Tabular Disclosure of Contractual Obligations

In the normal course of business, we enter into contractual obligations that require future cash payments. The following table sets forth a summary of our contractual cash obligations as of March 31, 2021:

	Due in one year or less	Due from one year to two years	Due from two years to three years	Due from three years to four years	Due from four years to five years	Due after five years	Total
			(ii	n billions of yen)			
Time deposits	¥31,711	¥1,534	¥1,154	¥ 356	¥353	¥ 200	¥35,308
Certificates of deposit	16,871	164	73	84	1	_	17,193
Long-term debt	1,380	1,348	811	1,366	580	6,221	11,706
Finance leases	5	3	1	_		_	9
Operating leases	95	64	57	50	41	357	664
$Total^{(1)(2)}$	¥50,057	¥3,110	¥2,095	¥1,856	¥975	¥6,778	¥64,871

Notes:

Recent Accounting Pronouncements

See note 2 to our consolidated financial statements included elsewhere in this annual report.

⁽¹⁾ Contribution paid to our pension plans, which is not included in the above table, is expected to be approximately ¥31 billion in the fiscal year ending March 31, 2022, based on the current funded status and expected asset return assumptions. For further information, see note 20 to our consolidated financial statements included elsewhere in this annual report.

⁽²⁾ The amount of unrecognized tax benefits, which is not included in the above table, was ¥4.4 billion, of which ¥1.5 billion was interest and penalties, as of March 31, 2021. For further information, see note 19 to our consolidated financial statements included elsewhere in this annual report.

Reconciliation with Japanese GAAP

Our consolidated financial statements are prepared in accordance with accounting principles and policies as summarized in note 1 to our consolidated financial statements included elsewhere in this annual report. These principles and policies differ in some respects from Japanese GAAP. For reporting based on Japanese banking regulations, we prepare our annual financial results using financial statements in accordance with Japanese GAAP. In addition, pursuant to the Japanese securities law and the requirements of the Tokyo Stock Exchange, we prepare quarterly financial statements which are also under Japanese GAAP. To show the major reconciling items between our U.S. GAAP financial statements and our Japanese GAAP financial statements, we have provided below, with respect to our most recent fiscal year, a reconciliation of consolidated net income and shareholders' equity under U.S. GAAP with those amounts under Japanese GAAP.

	As of and fo year ended M	
	Total MHFG shareholders' equity	Net income attributable to MHFG shareholders
	(in billion	is of yen)
U.S. GAAP	¥9,105.3	¥ 581.7
Differences arising from different accounting for:		
1. Derivative financial instruments and hedging activities	53.8	84.9
2. Investments	(108.4)	(526.1)
3. Loans	193.6	16.9
4. Allowances for credit losses on loans and off-balance-sheet instruments	183.5	(83.3)
5. Premises and equipment	(270.2)	56.8
6. Land revaluation	163.9	(5.6)
7. Business combinations	(79.6)	0.7
8. Pension liabilities	90.6	153.2
9. Consolidation of variable interest entities	69.8	126.3
10. Deferred taxes	(158.6)	42.1
11. Foreign currency translation		27.6
12. Other	12.7	(4.2)
Japanese GAAP	¥9,256.4	¥ 471.0

Note:

(1) Includes total accumulated other comprehensive income and stock acquisition rights

The following is a summary of the significant adjustments made to consolidated shareholders' equity and net income, as shown in the above table, to reconcile the U.S. GAAP results with the Japanese GAAP results. The paragraphs below refer to the corresponding items set forth in the table above.

1. Derivative financial instruments and hedging activities

Under U.S. GAAP, for a derivative to qualify for hedge accounting, it must be highly effective in achieving offsetting changes in fair values or variable cash flows of the hedged items attributable to the particular risk being hedged. The hedging relationship must be designated and formally documented at inception. Such documentation must include the particular risk management objective and strategy for the hedge, the identification of the derivative used as the hedging instrument, the hedged item and the risk exposure being hedged and the method for assessing the hedge effectiveness. The criteria for designation and measurement of hedge effectiveness under U.S. GAAP are more rigorous than under Japanese GAAP. As a result, most of the eligible hedge derivatives under Japanese GAAP are accounted for as trading account assets or liabilities under U.S. GAAP with changes in fair value of the derivatives recognized in earnings.

Requirements for bifurcation of embedded derivatives differ between Japanese GAAP and U.S. GAAP. Embedded derivatives that are deemed to be clearly and closely related to their host contracts are not bifurcated under U.S. GAAP, while Japanese GAAP allows an entity to bifurcate embedded derivatives if the entity manages the risk of the embedded derivatives and host contracts separately. Bifurcated derivatives are recorded on the balance sheet at fair value with changes in fair value recognized in earnings under both Japanese GAAP and U.S. GAAP.

2. Investments

The cost basis of certain investments differs between Japanese GAAP and U.S. GAAP primarily due to the following reasons:

Under U.S. GAAP, equity securities (except those accounted for under the equity method of accounting or those that result in consolidation of the investee) are measured at fair value with changes in fair value recognized in earnings, while under Japanese GAAP, those securities are measured at fair value with changes in fair value recognized in other comprehensive income.

Under U.S. GAAP, we report foreign currency denominated debt securities as trading securities, and the entire amount of changes in their fair values are recognized in earnings, while under Japanese GAAP, only the changes attributable to movements in foreign currency exchange rates are recognized in earnings.

Under U.S. GAAP, available-for-sale debt securities are impaired if the fair value is less than the amortized cost (excluding accrued interest receivable). For available-for-sale debt securities, in the cases where we have the intent to sell an available-for-sale debt security or more likely than not will be required to sell an available-for-sale debt security before the recovery of its amortized cost basis, the entire difference between amortized cost basis and fair value is recognized immediately through earnings. In other cases, we evaluate expected cash flows to be received and determine if a credit loss exists, and if so, the amount of the credit loss is recognized in provision (credit) for credit losses, while the remaining decline in fair value is recognized in other comprehensive income, net of applicable taxes. Under Japanese GAAP, significant declines in the fair value of securities below cost that are deemed to be "other-than-temporary" are recorded in earnings unless short term recovery is reasonably expected. A decline in the fair value of a security of 50% or more of its cost is a strong indicator of an other-than-temporary decline, which requires compelling evidence to prove otherwise. A decline in the fair value of 30% or more but less than 50% of its cost is an indicator of an other-than-temporary decline, which requires to determine whether an other-than-temporary decline, in which case the probability of recovery must be evaluated to determine whether an other-than-temporary decline, in the fair value is less than 30%, it is not considered to be an other-than-temporary decline.

3. Loans

Under U.S. GAAP, loan origination fees, net of certain direct origination costs, are deferred and recognized in interest income over the contractual life of the relevant loan using the interest method, while certain fees and costs are recognized in earnings at the time the loan is originated under Japanese GAAP.

In addition, certain loan participations and sales of loans to special purpose vehicles in connection with asset securitization transactions under Japanese GAAP do not meet sales criteria under U.S. GAAP due to different applicable criteria, and therefore the relevant loans are recognized on the balance sheet under U.S. GAAP.

4. Allowances for credit losses on loans and off-balance-sheet instruments

Effective April 1, 2020, the allowance for credit losses on loans was established for current expected credit losses on our loan portfolio in accordance with ASC 326. The allowance considers expected credit losses over the remaining expected lives of the applicable instruments. The expected life of each loan is determined by

considering expected prepayments, contractual terms and cancellation features. When determining expected credit losses, a single forward-looking macroeconomic scenario is considered over a reasonable and supportable forecast period. This forward-looking macroeconomic scenario is consistent with what is used in our stress testing and is in line with the scenario used for our business plan. If the scenario does not reflect a sudden change in economic conditions adequately, it could be possible to make adjustments to the scenario. After the forecast period, we revert to long-term historical loss experience with a certain graduated transition period, to estimate losses over the remaining lives of loans.

In general, we estimate expected credit losses collectively on the loans in the case of "normal obligors and Watch Obligors", considering the risk associated with a particular pool and the probability that the exposures within the pool will deteriorate or default. The estimation of expected credit losses that are evaluated collectively begins with a quantitative calculation that considers the likelihood of the borrower changing delinquency status or moving from one obligor category or rating to another. The quantitative calculation covers expected credit losses over an instrument's expected life and is estimated by applying credit loss factors to our estimated exposure at default. Under Japanese GAAP, a collective allowance is generally estimated using historical loss experience based on historical results according to the obligor ratings, whereas under U.S. GAAP the allowance is based on the methodology that reflects expected credit losses over the remaining lives and requires consideration of a broader range of information such as relevant information about past events supportable forecasts, inclusive of macroeconomic assumptions, and the expected life of the loan.

Under both Japanese GAAP and U.S. GAAP, the allowance for credit losses for specifically identified nonaccrual loans is based on the present value of expected future cash flows discounted at the loan's initial effective interest rate or, as a practical expedient, the loan's observable market price or the fair value of the collateral if the loan is collateral dependent. The differences between Japanese GAAP and U.S. GAAP arise from the difference in the scope of the loans that are subject to the individual and portfolio nonaccrual analysis.

In addition to these effects based on differences between Japanese GAAP and U.S. GAAP, due to the difference in the timing of public filings between our consolidated financial statements under U.S. GAAP and those under Japanese GAAP, we evaluate newly available information such as macroeconomic assumptions and obligor credit worthiness, which could result in the allowance for credit losses on loans being different between Japanese GAAP and U.S. GAAP.

This reconciling item also includes the differences between U.S. GAAP and Japanese GAAP relating to the allowance for credit losses on off-balance-sheet instruments. We generally use the same methodology to reserve for losses on these instruments as we do for loans.

5. Premises and equipment

Under Japanese GAAP, a company can elect to allocate entity-wide long-lived assets that do not have identifiable cash flows that are largely independent of the cash flows of other assets and liabilities, among individual divisions within an entity, whereas U.S. GAAP does not have such an election. Under Japanese GAAP, we have been making this election since the fiscal year ended March 31, 2019.

Under U.S. GAAP, the fair value of a non-monetary asset acquired in exchange for another non-monetary asset is generally deemed to be the new cost of the asset acquired in the exchange, and a gain or loss is recognized on the exchange. Under Japanese GAAP, the cost of the asset surrendered is assigned to the newly acquired asset in certain types of exchange transactions, resulting in no gains or losses.

With regard to internal-use software, under U.S. GAAP, the costs to develop or obtain software that allow for access to or conversion of old data by new systems are capitalized and amortized once the software is ready for its intended use, while they are expensed after full implementation across the company under Japanese GAAP. On the other hand, the general and administrative costs and the overhead costs are expensed as the costs of internal-use software under U.S. GAAP, but they are capitalized under Japanese GAAP.

6. Land revaluation

Under Japanese GAAP, we revalued our holdings of land during the fiscal year ended March 31, 1998 pursuant to the Act Concerning Revaluation of Land (Act No. 34 of 1998). The revaluation gains are recorded directly in equity, and the related deferred tax liabilities are also recognized. Under U.S. GAAP, there is no applicable provision that allows for the revaluation of land other than for impairments, and accordingly the revaluation gains are reversed.

7. Business combinations

Under U.S. GAAP, goodwill is not amortized and an impairment loss is recorded to the extent the carrying amount of the goodwill exceeds its estimated fair value at the measurement date. Under Japanese GAAP, goodwill is amortized over an appropriate period not to exceed 20 years and an impairment loss is recorded only if the effects of the goodwill are no longer expected.

8. Pension liabilities

Under Japanese GAAP, we adopted as of April 1, 2000 pension accounting that is based on the actuarial present value of accrued benefit obligations. The cumulative effect of the accounting change was amortized over a specified number of years, and actuarial gains and losses are amortized over a specified number of years. Under U.S. GAAP, we recalculated the benefit obligation at April 1, 2004 and accounted for the obligation as if we had adopted the accounting method in accordance with ASC 715, "Compensation—Retirement Benefits," beginning in the fiscal year ended March 31, 1990, as permitted for a foreign private issuer. The cumulative effect of the accounting change, as well as actuarial gains and losses since the adoption, had been fully amortized by April 1, 2004.

Under both Japanese GAAP and U.S. GAAP, an employer is required to recognize the overfunded or underfunded status of a defined benefit plan as an asset or liability in its consolidated balance sheets. Actuarial gains or losses and prior service costs or benefits that have not yet been recognized through earnings as net periodic benefit cost are recognized in other comprehensive income, net of tax, until they are amortized as a component of net periodic benefit cost. Actuarial gains or losses are amortized based on the corridor approach according to ASC 715 under U.S. GAAP, while they are amortized over a specified number of years under Japanese GAAP. Due mainly to the differences in the balances of actuarial gains or losses and prior service costs or benefits and in amortization methods, there are differences in the amounts of shareholders' equity and net income between U.S. GAAP and Japanese GAAP.

Under U.S. GAAP, we enhanced the calculation of the benefit obligations by refining the anticipated future mortality rate assumption improvement in the calculation.

During the fiscal year ended March 31, 2021, a subsidiary of ours partially withdrew assets from employee retirement benefit trusts, which were established for the payment of employees' severance pay and retirement pensions. Under U.S. GAAP, no gains or losses have been recognized as a consequence of this transaction.

See note 20 to our consolidated financial statements included elsewhere in this annual report for further discussion.

9. Consolidation of variable interest entities

Under U.S. GAAP, variable interest entities are to be consolidated if we are deemed to be the primary beneficiary of the variable interest entity. Under Japanese GAAP, consolidation is not based on variable interests. We consolidate certain variable interest entities, such as entities related to asset-backed securitizations, investments in securitization products and investment funds. See note 24 to our consolidated financial statements included elsewhere in this annual report for further discussion.

10. Deferred taxes

Under U.S. GAAP, all available evidence, both positive and negative, must be considered to determine whether, based on the weight of that evidence, deferred tax assets are realizable or whether a valuation allowance is needed. Possible sources of taxable income, which are considered to determine whether deferred tax assets are realizable, include net unrealized gains on available-for-sale securities. Under Japanese GAAP, the assessment as to whether deferred tax assets are realizable is primarily based on estimates of future taxable income.

Additionally, differences in the carrying amount of assets and liabilities between U.S. GAAP and Japanese GAAP create temporary differences that result in differences in deferred tax assets and liabilities.

11. Foreign currency translation

Under Japanese GAAP, the income statement items of our foreign entities are translated into yen, our presentation currency, using the respective fiscal-year-end exchange rates, while under U.S. GAAP, they are translated into the presentation currency using the average rates of exchange for the respective fiscal years.

12. Other

This adjustment reflects the effects of miscellaneous items.

ITEM 6. DIRECTORS, SENIOR MANAGEMENT AND EMPLOYEES

6.A. Directors and Senior Management

Directors

Shown below is information regarding the directors of Mizuho Financial Group as of July 1, 2021:

			Chair		Committee Me	mbership	
Name	Age	Director Type	of the Board	Nominating	Compensation	Audit	Risk ⁽⁴⁾
Tatsufumi Sakai	61	Executive ⁽¹⁾	_				
Seiji Imai	59	Executive ⁽¹⁾			_	_	_
Makoto Umemiya	56	Executive ⁽¹⁾				_	_
Motonori Wakabayashi	56	Executive ⁽¹⁾				_	_
Nobuhiro Kaminoyama	53	Executive ⁽¹⁾				_	_
Yasuhiro Sato	69	Non-executive ⁽²⁾				_	_
Hisaaki Hirama	58	Non-executive ⁽²⁾				Member	Chair
Tatsuo Kainaka	81	Independent ⁽³⁾		Chair	Member	Member	_
Yoshimitsu Kobayashi	74	Independent ⁽³⁾		Member		_	_
Ryoji Sato	74	Independent ⁽³⁾				Member	_
Takashi Tsukioka	70	Independent ⁽³⁾		Member	Member	Chair	_
Masami Yamamoto	67	Independent ⁽³⁾		Member	Chair	_	_
Izumi Kobayashi	62	Independent ⁽³⁾	Chair	Member	—	—	Member

Notes:

(1) Directors concurrently serving as executive officers.

- (2) Directors not concurrently serving as executive officers, employees or executive directors of Mizuho Financial Group or its subsidiaries.
- (3) Directors satisfying the requirements for outside directors, as defined in the Companies Act of Japan, and those for independent directors, as defined both by the Tokyo Stock Exchange and by Mizuho Financial Group.
- (4) Risk Committee consists of the two directors and two outside experts, who are not directors.

The directors' current positions, key business experiences in the past and major concurrent offices (if any) are as follows:

Mr. Tatsufumi Sakai has been the President & Group CEO (Representative Executive Officer) and Member of the Board of Directors since April 2018 and June 2018, respectively. Previously, he had been President & CEO of Mizuho Securities from April 2016 to April 2018; Head of International Banking Unit from April 2014 to April 2016; and Head of Investment Banking Unit from April 2013 to April 2014. He concurrently serves as Member of the Board of Directors at each of Mizuho Bank, Mizuho Trust & Banking, and Mizuho Securities.

Mr. Seiji Imai has been Deputy President & Senior Executive Officer / Head of Global Corporate Company and Member of the Board of Directors since April 2021 and June 2021, respectively; and has been Head of Corporate & Institutional Company and Representative Executive Officer since April 2020. Previously, he had been Head of Global Products Unit from April 2020 to April 2021; Head of Global Corporate Company from April 2018 to April 2020; and Head of Asia & Oceania from April 2016 to April 2018.

Mr. Makoto Umemiya has been Senior Executive Officer / Head of Financial Control & Accounting Group (Group CFO) and Member of the Board of Directors since April 2017 and June 2017, respectively. Previously, he had been General Manager of Financial Planning Department from April 2014 to April 2017. He concurrently serves as Deputy President & Executive Officer of Mizuho Bank and Mizuho Trust & Banking.

Mr. Motonori Wakabayashi has been Senior Executive Officer / Head of Risk Management Group (Group CRO) and Member of the Board of Directors since April 2019 and June 2019, respectively. Previously, he had been Head of Research & Consulting Unit or in charge of similar responsibilities from April 2016 to April 2020; and in charge of business promotion of Mizuho Bank from April 2016 to April 2018. He concurrently serves as Deputy President & Executive Officer of Mizuho Bank and Mizuho Trust & Banking; and Member of the Board of Directors of Mizuho Research & Technologies, Ltd.

Mr. Nobuhiro Kaminoyama has been Senior Executive Officer / Head of Human Resources Group (Group CHRO) and Member of the Board of Directors since April 2021 and June 2021, respectively. Previously, he had been General Manager of Corporate Secretariat from June 2018 to June 2021; and General Manager of Corporate Banking Department No.9 from April 2017 to April 2018. He concurrently serves as Managing Executive Officer of Mizuho Bank and Mizuho Trust & Banking.

Mr. Yasuhiro Sato has been a non-executive Member of the Board of Directors and Chairman (*Kaicho*) since June 2018. Previously, he had been President & Group CEO from June 2011 to April 2018; and President & CEO of Mizuho Bank / the former Mizuho Corporate Bank from April 2009 to April 2014.

Note: Chairman (Kaicho) Sato engages in the company's external activities, but does not chair the Board meetings. The Board meetings are chaired by the independent director chair Izumi Kobayashi.

Mr. Hisaaki Hirama has been a non-executive Member of the Board of Directors since June 2019. Previously, he had been Head of Internal Audit Group of Mizuho Bank from April 2017 to April 2019; Executive Officer, General Manager of Nagoya Corporate Branch of Mizuho Bank from April 2015 to April 2017; and Executive Officer, General Manager of Marunouchi-Chuo Branch Division No.1 of Mizuho Bank from April 2014 to April 2015.

Mr. Tatsuo Kainaka has been Member of the Board of Directors since June 2014. Previously, he had been Superintending Prosecutor of the Tokyo High Public Prosecutors Office and Justice of the Supreme Court. He concurrently serves as Attorney-at-law at Takusyou Sogo Law Office and Corporate Auditor (External) of Oriental Land Co., Ltd.

Mr. Yoshimitsu Kobayashi has been Member of the Board of Directors since June 2020. Previously, he had been Chairperson and Representative Director, President of Mitsubishi Chemical Holdings Corporation. He concurrently serves as Director of the Board of Mitsubishi Chemical Holdings Corporation; and Member of the Board of The KAITEKI Institute, Inc.; and Chairman of the Board of Directors (Outside Director) of Tokyo Electric Power Company Holdings, Inc.

Mr. Ryoji Sato has been Member of the Board of Directors since June 2020. Previously, he had been CEO of Deloitte Touche Tohmatsu LLC. He concurrently serves as Audit & Supervisory Board Member of Nippon Life Insurance Company.

Mr. Takashi Tsukioka has been Member of the Board of Directors since June 2021. Previously, he had been Representative Director, Chairman / Chief Executive Officer of Idemitsu Kosan Co.,Ltd. He concurrently serves as Special Advisor of Idemitsu Kosan Co.,Ltd.

Mr. Masami Yamamoto has been Member of the Board of Directors since June 2019. Previously, he had been Representative Director, Chairman / President of FUJITSU LIMITED. He concurrently serves as Director, Senior Advisor of FUJITSU LIMITED and Outside Director of JFE Holdings, Inc.

Ms. Izumi Kobayashi has been Member of the Board of Directors since June 2017. Previously, she had been President and Representative Director of Merrill Lynch Japan Securities Co., Ltd.; and Executive Vice President of the Multilateral Investment Guarantee Agency of the World Bank Group. She concurrently serves as Outside Director of ANA HOLDINGS INC.; Outside Director of MITSUI & CO., LTD.; and Outside Director of OMRON Corporation.

Executive Officers

Shown below are information regarding the executive officers of Mizuho Financial Group as of July 1, 2021:

Name	Age	Title	Area of Oversight
Tatsufumi Sakai ⁽¹⁾	61	President & CEO ⁽²⁾	Chief Executive Officer of Mizuho group (Group CEO)
Seiji Imai ⁽¹⁾	59	Deputy President & Senior Executive Officer ⁽²⁾	Head of Corporate & Institutional Company / Head of Global Corporate Company
Satoshi Ishii	57	Senior Executive Officer ⁽²⁾	Group Chief Digital Innovation Officer (Group CDIO)/ Head of IT & Systems Group (Group CIO)/ Head of Operations Group (Group COO)
Masahiro Otsuka	59	Senior Executive Officer	Head of Retail & Business Banking Company
Naofumi Fuke	63	Senior Executive Officer	Co-Head of Retail & Business Banking Company
Masatoshi Yoshihara	58	Senior Executive Officer	Co-Head of Global Markets Company
Yasuhiro Shibata	57	Senior Executive Officer	Co-Head of Global Markets Company
Masamichi Ishikawa	57	Senior Executive Officer	Head of Asset Management Company / Deputy Head of Strategic Planning Group
Masahiro Kihara	55	Senior Executive Officer	Head of Global Products Unit / Deputy Head of Corporate & Institutional Company / Deputy Head of Global Corporate Company
Yasuhiko Ushikubo	54	Senior Executive Officer	Head of Research & Consulting Unit
Naoshi Inomata	54	Senior Executive Officer	Head of Strategic Planning Group (Group CSO)
Makoto Umemiya ⁽¹⁾	56	Senior Executive Officer	Head of Financial Control & Accounting Group (Group CFO)
Motonori Wakabayashi ⁽¹⁾	56	Senior Executive Officer	Head of Risk Management Group (Group CRO)
Nobuhiro Kaminoyama ⁽¹⁾	53	Senior Executive Officer	Head of Human Resources Group (Group CHRO)
Koji Yonei	59	Senior Executive Officer	Co-Head of IT & Systems Group
Masaomi Takada	54	Senior Executive Officer	Head of Compliance Group (Group CCO)
Hisashi Kikuchi	55	Senior Executive Officer	Head of Internal Audit Group (Group CA)

Notes:

(1) Executive officers concurrently serving as directors.

(2) Representative Executive Officer.

The executive officers' current positions, key business experiences in the past and major concurrent offices (if any) are as follows:

For information on Messrs. Tatsufumi Sakai, Seiji imai, Makoto Umemiya, Motonori Wakabayash, and Nobuhiro Kaminoyama, see "—Directors."

Mr. Satoshi Ishii has been Senior Executive Officer / Group Chief Digital Innovation Officer (Group CDIO), Head of IT & Systems Group (Group CIO) and Head of Operations Group (Group COO) since June 2019 and has been Representative Executive Officer since April 2020. Previously, he had been Head of Business Promotion of Mizuho Bank from April 2017 to April 2019; and Head of Human Resources Group (Group CHRO) from April 2015 to April 2017. He concurrently serves as Deputy President & Executive Officer of Mizuho Bank and Member of the Board of Directors of Mizuho Research & Technologies, Ltd.

Mr. Masahiro Otsuka has been Senior Executive Officer / Head of Retail & Business Banking Company since April 2019. Previously, he had been Deputy President of Mizuho Research Institute Ltd. from May 2017 to

April 2019; Deputy Head of Retail & Business Banking Company or in charge of similar responsibilities from April 2015 to April 2017; and General Manager of Retail Banking Coordination Division from April 2012 to April 2015. He concurrently serves as President & CEO of Mizuho Research & Technologies, Ltd.

Mr. Naofumi Fuke has been Senior Executive Officer / Co-Head of Retail & Business Banking Company since April 2020. Previously, he had been Head of Retail & Business Banking Division of Mizuho Securities or in charge of similar responsibilities from May 2016 to April 2021; Chairman (Representative Director) of Nikko Systems Solutions, Ltd. from April 2014 to April 2016; and Senior Executive Managing Director of Nikko Cordial Securities Inc. / SMBC Nikko Securities Inc. from December 2008 to April 2014.

Mr. Masatoshi Yoshihara has been Senior Executive Officer / Co-Head of Global Markets Company since April 2020. Previously, he had been Deputy Head of Global Markets Company or in charge of similar responsibilities; and Executive Officer, General Manager of International Treasury Division of Mizuho Bank.

Mr. Yasuhiro Shibata has been Senior Executive Officer / Co-Head of Global Markets Company since April 2020. Previously, he had been Head of Global Markets Division of Mizuho Securities from April 2019 to April 2020; Deputy President of Mizuho Securities USA LLC from December 2017 to April 2019; and Co-Head of Fixed Income Business Division of Mizuho Securities from April 2016 to December 2017. He concurrently serves as Managing Executive Officer of Mizuho Bank and Mizuho Trust & Banking.

Mr. Masamichi Ishikawa has been Senior Executive Officer / Head of Asset Management Company since April 2020 and Deputy Head of Strategic Planning Group. Previously, he had been Director, Managing Executive Officer of Asset Management One Co., Ltd. from October 2016 to April 2020; and General Manager of Asset Management Coordination Division or in charge of similar responsibilities from April 2015 to October 2016. He concurrently serves as Managing Executive Officer of Mizuho Bank.

Mr. Masahiro Kihara has been Senior Executive Officer / Head of Global Products Unit, Deputy Head of Corporate & Institutional Company and Deputy Head of Global Corporate Company since April 2021. Previously, he had been Head of Strategic Planning Group of Mizuho Securities from April 2020 to April 2021 and Head of Financial Control & Accounting Group of Mizuho Securities or in charge of similar responsibilities from April 2018 to April 2021. He concurrently serves as Managing Executive Officer of Mizuho Bank.

Mr. Yasuhiko Ushikubo has been Senior Executive Officer / Head of Research & Consulting Unit since April 2020. Previously, he had been Deputy Head of Research & Consulting Unit from April 2019 to April 2020; and General Manager of Industry Research Department from April 2016 to April 2019. He concurrently serves as Managing Executive Officer of Mizuho Bank; and Member of the Board of Directors, Deputy President & Executive Officer of Mizuho Research & Technologies, Ltd.

Mr. Naoshi Inomata has been Senior Executive Officer / Head of Strategic Planning Group (Group CSO) since April 2020. Previously, he had been In charge of Specially Assigned Matters from April 2019 to April 2021. He concurrently serves as Managing Executive Officer of Mizuho Bank and Mizuho Trust & Banking.

Mr. Koji Yonei has been Senior Executive Officer / Co-Head of IT & Systems Group since July 2021. Previously, he had been Vice President, COO of MI Digital Services Co., Ltd; and Deputy Head of IT & Systems Group or in charge of similar responsibilities from April 2013 to April 2020. He concurrently serves as Deputy President & Executive Officer of Mizuho Bank.

Mr. Masaomi Takada has been Senior Executive Officer / Head of Compliance Group (Group CCO) since April 2020. Previously, he had been General Manager of Executive Secretariat from April 2016 to April 2020. He concurrently serves as Managing Executive Officer of Mizuho Bank and Mizuho Trust & Banking.

Mr. Hisashi Kikuchi has been Senior Executive Officer / Head of Internal Audit Group (Group CA) since April 2020. Previously, he had been Head of Strategic Planning Group (Group CSO) from April 2018 to April

2020; Member of the Board of Directors from June 2018 to June 2019; and General Manager of Corporate Secretariat from April 2015 to June 2018. He concurrently serves as Member of the Board of Directors (Audit & Supervisory Committee Member) of Mizuho Bank, Mizuho Trust & Banking and Mizuho Securities; and Audit & Supervisory Board Member of Mizuho Research & Technologies, Ltd.

No family relationship exists among any of the directors and executive officers.

6.B. Compensation

Mizuho Financial Group transformed from a Company with Audit & Supervisory Board into a Company with Three Committees on June 24, 2014. The following provides information before and after the transformation.

Before the transformation, in accordance with the Companies Act, as a Company with Audit & Supervisory Board, compensation for directors and audit & supervisory board members, including bonuses, retirement allowances and incentive stock options, needed to be approved at general meetings of shareholders, as the articles of incorporation did not specify otherwise. The shareholders' approval specified the upper limit of the aggregate amount of compensation and included the description of benefits in kind. Compensation for a director or audit & supervisory board member was fixed by the Board of Directors or by consultation among audit & supervisory board members in accordance with Mizuho Financial Group's internal regulations and practice and, in the case of retirement allowances, generally reflected the position of the director or audit & supervisory board member at the time of retirement, the length of his service as a director or audit & supervisory board member and his contribution to the company's performance.

After the transformation, in accordance with the Companies Act, as a Company with Three Committees, compensation for each individual director and executive officer as defined in the Companies Act, including bonuses, retirement allowances, incentive stock options, performance payments and stock compensation, needs to be determined at the Compensation Committee, which is required to consist of at least three directors and the majority of which is required to consist of outside directors. See "Item 6. C. Board Practices" for more information regarding Mizuho Financial Group's corporate governance.

The aggregate compensation paid by Mizuho Financial Group and its subsidiaries to the directors and executive officers as defined in the Companies Act of Mizuho Financial Group for the fiscal years ended March 31, 2021 (basic salaries, stock compensation I (paid or expected to be paid at the time of retirement) and others) and March 31, 2020 (performance payments and stock compensation II (paid during the term in office)) are shown on the following table:

				Aggregate Amounts of Compensation by T					Type (in millions of yen)				
				For the fiscal year ended March 31, 2021				For the fiscal year ended March 31, 2020					
		Aggregate Amount of Compensation	Basic S	alaries	Comper (pai expecte paid at	ock isation I d or ed to be the time rement)	Oth	her	Perfor Payn		Compen (paid du	ock sation II uring the office)	
C1 101 11	Persons	(in millions of yen)	of		Number of		Number of		Number of		Number of		
Classification	(Note 2)	(Note 3)	Persons	Amount	Persons	Amount	Persons	Amount	Persons	Amount	Persons	Amount	
Directors Executive officers as defined in the	10	242	10	210	8	31	10	0	_				
Companies Act	20	1,054	16	674	16	71	16	0	12	165	12	142	

Notes:

- (1) Fractions are rounded down.
- (2) With respect to the number of persons, the directors and executive officers as defined in the Companies Act who were actually paid or expected to be paid for the fiscal years ended March 31, 2020 and 2021 are stated.
- (3) With respect to the amounts, the aggregate amounts paid or expected to be paid for the fiscal years ended March 31, 2020 and 2021 are stated.
- (4) The aggregate compensation paid to directors who concurrently serve as executive officers as defined in the Companies Act is included in the above table as those of "Executive officers as defined in the Companies Act."
- (5) Two directors who resigned as of June 25, 2020 are included in the number of directors in the "Basic Salaries" and "Other" columns for the fiscal year ended March 31, 2021. Four executive officers as defined in the Companies Act who retired as of April 1, 2020 are included in the number of executive officers in the "Performance Payments" and "Stock Compensation II" columns for the fiscal year ended March 31, 2020.
- (6) With respect to the Stock Compensation I for the directors and the executive officers as defined in the Companies Act, the amounts given are obtained by multiplying the stock ownership points granted by the Compensation Committee of Mizuho Financial Group in July 2020 based on each position, as the stock ownership points granted for the fiscal year ended March 31, 2021 (one (1) point translates into one (1) share of common stock of Mizuho Financial Group) by the book value of Mizuho Financial Group stock (¥1,369.231 per share).
- (7) The condolence money premiums subsidies concerning the fiscal year ended March 31, 2021 are included in the above table as "Other," which are based on the decision by the Compensation Committee.
- (8) Because the amount of the performance payments and stock compensation II to be paid with respect to the fiscal year ended March 31, 2021 has not yet been determined at present, the aggregate compensation above does not include the amount of such performance payments and stock compensation II; however, the necessary reserve is recorded for accounting purposes. The metric for such performance payments and stock compensation II for the fiscal year ended March 31, 2021 was our consolidated net business profits and net gains or losses related to ETFs and others. The target amount and result of such metric were ¥570.0 billion and ¥799.7 billion, respectively.
- (9) With respect to the performance payments for executive officers as defined in the Companies Act, the amounts decided by the Compensation Committee of Mizuho Financial Group in July 2020 as the performance payments for the fiscal year ended March 31, 2020 are stated.
- (10) With respect to the Stock Compensation II for the executive officers as defined in the Companies Act, the amounts given are obtained by multiplying the stock ownership points granted by the Compensation Committee of Mizuho Financial Group in July 2020 based on each position and performance, as the stock ownership points granted for the fiscal year ended March 31, 2020 by the book value of Mizuho Financial Group stock (¥1,369.231 per share). Stock Compensation for the fiscal year ended March 31, 2020 is expected to be paid as deferred payments over three years from the fiscal year ending March 31, 2022.

Listed companies in Japan are required under Cabinet Office Ordinance on Disclosure of Corporate Affairs, etc., to disclose the compensation provided to their directors, audit & supervisory board members and executive officers as defined in the Companies Act for the relevant fiscal year if the aggregate annual compensation per the director / audit & supervisory board member / executive officer as defined in the Companies Act equals or exceeds ¥100 million (including any compensation provided by major subsidiaries of such listed company as directors and audit & supervisory board members of such subsidiaries). The following table sets forth the relevant information that Mizuho Financial Group has disclosed pursuant to such regulations:

			Aggregate Amounts of Compensation by Type (in millions of yen				
			For the fiscal year ended March 31,2021			cal year ended h 31, 2020	
Name (Classification)	Aggregate Amount of Compensation (in millions of yen)	Company	Basic Salaries	Stock Compensation I (paid or expected to be paid at the time of retirement)			Stock Compensation II (paid during the term in office)
Tatsufumi Sakai (Executive officer as defined in the Companies Act)	151	Mizuho Financial Group Mizuho Bank Mizuho Trust & Banking Mizuho Securities	74 4 1 2	13 0 0 0	0 	23 1 0 0	23 1 0 0

Note:

(1) Fractions are rounded down.

Mizuho Financial Group and some of its subsidiaries, including the former Mizuho Bank and the former Mizuho Corporate Bank, abolished their respective retirement allowance programs for directors, audit & supervisory board members and officers. At the ordinary general meeting of shareholders held in June 2008, Mizuho Financial Group and such subsidiaries obtained shareholders' approval for a payment of lump sum retirement allowances for directors and audit & supervisory board members (other than those elected after such shareholders' meeting) at the time of their respective retirement.

In conjunction with the abolishment of the retirement allowance program, Mizuho Financial Group obtained shareholders' approval for the introduction of stock acquisition rights for directors (excluding outside directors) at the ordinary general meeting of shareholders held on June 26, 2008. On January 30, 2009, the Board of Directors resolved to issue stock acquisition rights to directors and executive officers and subsequently allotted an aggregate of 5,409 stock acquisition rights on February 16, 2009. As the directors of Mizuho Financial Group, the directors received 435 stock acquisition rights. Each stock acquisition right represents a right to purchase 100 shares of the common stock at \$1 per share of common stock. The period during which the stock acquisition rights or her status as director or executive officer. The book value of each stock acquisition right was \$190,910 as of March 31, 2021.

On September 3, 2009, the Board of Directors resolved to issue stock acquisition rights to directors and executive officers and subsequently allotted an aggregate of 5,835 stock acquisition rights on September 25, 2009. As the directors of Mizuho Financial Group, the directors received 500 stock acquisition rights. Each stock acquisition right represents a right to purchase 100 shares of the common stock at ¥1 per share of common stock. The period during which the stock acquisition rights may be exercised shall be until September 25, 2029. Their exercise is conditioned on the holder losing his or her status as director or executive officer. The book value of each stock acquisition right was ¥168,690 as of March 31, 2021.

On July 30, 2010, the Board of Directors resolved to issue stock acquisition rights to directors and executive officers and subsequently allotted an aggregate of 6,808 stock acquisition rights on August 26, 2010. As the directors of Mizuho Financial Group, the directors received 500 stock acquisition rights. Each stock acquisition right represents a right to purchase 100 shares of the common stock at ¥1 per share of common stock. The period

during which the stock acquisition rights may be exercised shall be until August 26, 2030. Their exercise is conditioned on the holder losing his or her status as director or executive officer. The book value of each stock acquisition right was ¥119,520 as of March 31, 2021.

On November 18, 2011, the Board of Directors resolved to issue stock acquisition rights to directors and executive officers, and subsequently allotted an aggregate of 12,452 stock acquisition rights on December 8, 2011. As the directors of Mizuho Financial Group, the directors received 500 stock acquisition rights. Each stock acquisition right represents a right to purchase 100 shares of the common stock at ¥1 per share of common stock. The period during which the stock acquisition rights may be exercised shall be until December 8, 2031. Their exercise is conditioned on the holder losing his or her status as director or executive officer. The book value of each stock acquisition right was ¥91,840 as of March 31, 2021.

On July 31, 2012, the Board of Directors resolved to issue stock acquisition rights to directors and executive officers, and subsequently allotted an aggregate of 11,776 stock acquisition rights on August 31, 2012. As the directors of Mizuho Financial Group, the directors received 498 stock acquisition rights. Each stock acquisition right represents a right to purchase 100 shares of the common stock at \$1 per share of common stock. The period during which the stock acquisition rights may be exercised shall be until August 31, 2032. Their exercise is conditioned on the holder losing his or her status as director or executive officer. The book value of each stock acquisition right was \$113,250 as of March 31, 2021.

On January 31, 2014, the Board of Directors resolved to issue stock acquisition rights to directors and executive officers, and subsequently allotted an aggregate of 7,932 stock acquisition rights on February 17, 2014. As the directors of Mizuho Financial Group, the directors received 184 stock acquisition rights. Each stock acquisition right represents a right to purchase 100 shares of the common stock at \$1 per share of common stock. The period during which the stock acquisition rights may be exercised shall be until February 17, 2034. Their exercise is conditioned on the holder losing his or her status as director or executive officer. The book value of each stock acquisition right was \$192,610 as of March 31, 2021.

On May 14, 2014, the Board of Directors determined to delegate to the President & CEO the authority to determine to issue stock acquisition rights to directors and executive officers, provided that Mizuho Financial Group would transform from a Company with Audit & Supervisory Board into a Company with Three Committees. Later, on June 24, 2014, the transformation was approved at the ordinary general meeting of shareholders.

On November 14, 2014, the President & CEO determined to issue stock acquisition rights to directors and executive officers and subsequently allotted an aggregate of 9,602 stock acquisition rights on December 1, 2014. As the directors of Mizuho Financial Group, the directors received 126 stock acquisition rights. Each stock acquisition right represents a right to purchase 100 shares of the common stock at ¥1 per share of common stock. The period during which the stock acquisition rights may be exercised shall be until December 1, 2034. Their exercise is conditioned on the holder losing his or her status as director or executive officer. The book value of each stock acquisition right was ¥186,990 as of March 31, 2021.

Mizuho Financial Group's Compensation Committee resolved, at the meeting held on May 15, 2015, to discontinue the incentive stock option program along with the introduction of performance payments and stock compensation for directors and officers. In addition, the Compensation Committee resolved, at the meeting held on June 14, 2018, to amend the compensation system in order to further clarify the linkage between business performance and compensation. For further information on the current compensation system, including performance payments and stock compensation, see "Mizuho Financial Group Basic Policy for Executive Compensation" below.

"Mizuho Financial Group Basic Policy for Executive Compensation"

Mizuho Financial Group set out the "Mizuho Financial Group Basic Policy for Executive Compensation" (the "Basic Policy for Executive Compensation") concerning the determination of compensation for each individual director, executive officer and specialist officer ("Officers, etc.") of Mizuho Financial Group as well as Mizuho Bank, Mizuho Trust & Banking and Mizuho Securities (the "Three Core Companies").

Basic Principle

Executive compensation shall be provided as compensation for the responsibilities assigned to and the performance of each individual director and executive officer (the "Officers") and function as an incentive for each of the Officers to exercise their designated function to the fullest in our effort to realize management that contributes to value creation for various stakeholders and improve corporate value through continuous and stable corporate growth, based on our basic management policies under our corporate philosophy.

Executive Compensation System

- 1. Executive compensation for each Officer shall be determined based on a pre-determined executive compensation system.
- 2. The executive compensation system shall include systems and rules related to, among other factors, payment compensation standard (standard amounts), structure (such as fixed and variable portions), form (such as cash or stocks) and timing (such as regular payment or payment at resignation).
- 3. The executive compensation system shall be established in accordance with both domestic and foreign rules and guidelines concerning executive compensation.
- 4. The executive compensation system shall reflect our economic and social environment as well as our group's medium- and long-term business performance, and we shall establish our system appropriately by referring to such systems of other companies, including our competitors, in its establishment.

Control

- 1. Part of an Officer's executive compensation shall be provided on a deferred payment basis over multiple years in order to mitigate risks stemming from actions taken for short-term gains that are excessively risky or could compromise value creation for various stakeholders.
- We shall introduce, as necessary, methods to decrease or compel forfeiture of such deferred amounts or to compel forfeiture of, in whole or in part, compensation already paid.

Governance

- 1. In order to effectively secure objectivity, appropriateness and fairness with respect to executive compensation, the Compensation Committee shall determine important related matters such as this policy, the design of the executive compensation system and the executive compensation for each of director and executive officer as defined in the Companies Act.
- 2. All members of the Compensation Committee shall be in principle appointed from among outside directors (or at least non-executive directors), and the Chairman thereof shall be an outside director.

Disclosure

In order to effectively secure transparency with respect to executive compensation, this policy, the executive compensation system and executive compensation that has been decided, shall be disclosed in a lawful, appropriate manner through suitable means.

Compensation System

Compensation for Officers, etc., shall, in principle, consist of a "Basic Salary," "Performance Payment" and "Stock Compensation."

- (1) "Basic Salaries" shall factor in the function and responsibility of each Officer, etc., in addition to the standard amount for each position, and payment will be made monthly in cash.
- (2) "Performance Payments" shall be made as a monetary incentive for Officers, etc., to achieve the annual budget and as compensation for their achievement. The payment thereof shall reflect the results of organizations (our in-house companies and units, etc.) that each Officer, etc., is in charge of and the performance of each Officer, etc., in addition to the standard amount for each position. A system shall be adopted which, based on resolution by the Compensation Committee, etc., enables certain amounts of deferred payments of the performance payments over three years, as well as a decrease or forfeiture of the deferred amount depending on performance, etc., of the company or the individual.
- (3) "Stock Compensation" shall be paid in the form of shares of common stock of Mizuho Financial Group consisting of "Stock Compensation I" and "Stock Compensation II," (together "Stock Compensation I and II") acquired from the stock market through a trust with an aim to align the interests of Officers, etc., with those of the shareholders and increase the incentive to enhance corporate value.
 - (a) "Stock Compensation I" shall be paid at the time of retirement of each Officer, etc., in the form of shares of common stock of Mizuho Financial Group calculated based on each position. A system shall be adopted which enables a decrease or forfeiture of the amount by resolution of the Compensation Committee, etc., depending on performance of the company or the individual.
 - (b) "Stock Compensation II" shall be paid in accordance with the status of achieving our Five-Year Business Plan in addition to the standard amount for each position. A system shall be adopted which enables the entire amount of deferred payments over three years, as well as a decrease or forfeiture of the deferred amount by resolution of the Compensation Committee, etc., depending on performance of the company or the individual.

Among the Officers, etc., the compensation system for the directors, the executive officers as defined in the Companies Act, the executive officers as defined in our internal regulations (the "Officers Responsible for Business Execution") shall be separate from the compensation system for the directors responsible for management supervision ("Non-Executive Officers Responsible for Management Supervision").

- 1) The basic compensation system for Officers Responsible for Business Execution shall be a "Basic Salary," "Performance Payment" and "Stock Compensation I and II."
 - (a) The composition ratio of compensation is determined in accordance with the roles and responsibilities of Officers and is determined so that the composition ratio of fixed compensation for Group CEO is minimized.
 - (b) "Performance Payment" shall be paid, in principle, within the range of 0% to 170% of the standard amount for each position.
 - (c) "Stock Compensation II" shall be paid, in principle, within the range of 0% to 130% of the standard amount for each position.
- 2) The compensation for Non-Executive Officers Responsible for Management Supervision, in principle, shall be in the form of fixed compensation from the perspective of ensuring the effectiveness of the supervisory function. The compensation system shall consist of "Basic Salaries" and "Stock Compensation I," and the composition shall, in principle, be 85% and 15% for "Basic Salaries" and "Stock Compensation I," respectively.

There are cases where compensation for some personnel, including those officers recruited locally in countries other than Japan, may be designed individually in compliance with local compensation regulations while taking into consideration local compensation practices, compensation levels of our competitors and the responsibilities, business characteristics and market value, etc., of each respective officer. For cases where compensation is designed individually, payment of compensation is also made in accordance with the

performance of the company or the individual. Payment of compensation is designed to avoid excessive risktaking through a system which enables certain amount or a portion of deferred payments and non-monetary payments such as stock, as well as a decrease or forfeiture of the deferred amount depending on the performance, etc., of the company or the individual. The following diagram shows our executive compensation structure.

«Composition of Compensation»

	Towned	Type of Detail of compensation Non-executive officers responsible for management supervision		ition of	Example of composition of compensation officers responsible for business executi				
	compensation			responsi manage	Non-executive officers responsible for management		officer as ur internal tions	Group CEO	
Fixed	Basic Salaries (Monetary compensation)	and responsibility of in addition to the s	actor in the function 'each of the Officers, tandard amount for d payment will be sh.	Only fixed co	mpensation			42.5%	
compensation	Stock Compensation I (Non-monetary compensation)	resignation of each the form of shares of	nade at the time of of the Officers, in of common stock of froup, in accordance	85.0%		60.0%	65.0%	con 7.5%	50.0% Stock upensation ratio 32.5%
Corporate performance	Stock Compensation II (Non-monetary compensation)	The payment shall reflect the status of achievement of the 5-Year Business Plan, the results of each of the organizations (in- house companies and units) that each of the Officers is in charge of, and the performance of each of the Officers in addition to the	Deferred payments over three years will be made in the form of shares of common stock of Mizuho Financial Group.		100.0%	5.0% 10.5%	Stock pensation ratio 15.5% Stock Compen sation	25.0%	Stock Compen sation
linked compensation and others	Performance Payment (Monetary compensation)	in addition to the standard amount for each position.	A certain amount of deferred payment over three years will be made.	15.0%	Stock Compen sation	24.5%	35.0%	25.0%	

Compensation Determination Process

The Compensation Committee shall determine the executive compensation system, including the compensation system set out in "Compensation System," taking into account the Basic Policy for Executive Compensation. In addition, in order to ensure fairness and objectivity concerning the compensation for each of the Officers, the Compensation Committee shall determine the compensation for each individual director and executive officer of Mizuho Financial Group as defined in the Companies Act and approve the compensation of each individual director of the Three Core Companies.

The President & CEO, pursuant to this policy and regulations and detailed rules, etc., shall determine the compensation for each executive officer as defined in our internal regulations, and approve the compensation of each individual executive officer of the Three Core Companies.

The Compensation Committee shall verify the validity of the compensation system and standards based on economic and social conditions and survey data with respect to management compensation provided by external specialized organizations.

The Compensation Committee may have officers who are not members of the committee (including officers of the Three Core Companies) such as the President & CEO and external experts, etc., attend its meetings and provide their opinion in order to facilitate adequate and appropriate discussions and determinations.

Revision and Abolishment of the Policy

Revision and abolishment of the Basic Policy for Executive Compensation shall be resolved by the Compensation Committee of Mizuho Financial Group.

6.C. Board Practices

Under the Companies Act, Companies with Three Committees are required to establish a nominating committee, a compensation committee and an audit committee and the majority of the respective committee members must be outside directors, as defined under the Companies Act. Such companies are also required to appoint executive officers under the Companies Act.

Mizuho Financial Group transformed into a Company with Three Committees from a Company with Audit & Supervisory Board in June 2014. We believe that, under the current legal system, a Company with Three Committees is the most effective as a system to realize the basic policy regarding our corporate governance system for the following reasons:

- To allow executive officers to make swift and flexible decisions on business execution delegated by the Board of Directors and to implement business execution, and to allow the Board of Directors to focus on determining matters such as basic management policies and effectively supervising management.
- To secure to the fullest extent possible a checks and balances function that fully utilizes the viewpoints of outside parties and objectively secure appropriateness and fairness in decision-making through members of the Nominating Committee, the Compensation Committee and the Audit Committee, which consist mainly of outside directors.
- To make possible the creation of systems that are necessary to realize the fundamental perspectives regarding our corporate governance in a form that takes into account what we aim to be and our challenges.
- To be in line with governance systems that are required globally with a strong recognition that we operate globally and are in a position in which we should play a leading role in the industry as a financial group that is a G-SIFI to continue constructing an even stronger governance system that will agilely respond to domestic and global structural changes and overcome a highly competitive environment; and as a result, to allow us to fulfill our social role and mission, which is to realize

continuous and stable corporate growth and improved corporate value and shareholder interests and contribute to domestic and global economic and industrial development and prosperity of society, in response to the demands of our stakeholders.

Pursuant to its articles of incorporation, Mizuho Financial Group has established general meetings of shareholders, individual directors, the Board of Directors, the Nominating Committee, the Compensation Committee, the Audit Committee and an independent accounting auditor as the primary components of its corporate governance system.

Board of Directors

Under the Companies Act, directors are elected by resolution of the general meetings of shareholders, and their term of office ends at the close of the ordinary general meeting of shareholders relating to the fiscal year ending within a year following their appointment.

In addition, under the Companies Act, the duties of the board of directors include making decisions on business execution and supervision of the execution of duties of directors and executive officers, and by its resolution, it may delegate making decisions on business execution (excluding certain specified matters) to the executive officers.

The main roles of the Board of Directors are making decisions on business execution such as basic management policies, which are legally matters to be determined solely by the Board of Directors, and supervising the execution of duties by directors and executive officers. In order to fulfill the roles mentioned above, the Board of Directors shall appropriately establish and supervise the operation of the internal control systems (regarding matters such as risk management, compliance and internal auditing) and risk governance systems of our group. The Board of Directors shall, in principle, delegate to the President & CEO, who is also the Group CEO, decisions on business execution (excluding matters that are legally required to be determined solely by the Board of Directors), for the purpose of realizing swift and flexible decision-making and expeditious corporate management and strengthening the supervision of directors and executive officers by the Board of Directors.

Pursuant to the articles of incorporation, Mizuho Financial Group may have no more than 15 directors. Mizuho Financial Group maintains the following structure in order to manage the Board of Directors in an effective and stable manner. In light of the role of the Board of Directors to supervise management, (i) outside directors and internal directors who do not concurrently serve as persons performing executive roles ("Internal Non-Executive Directors," and together with outside directors, "Non-Executive Directors") comprise a majority of the directors in the Board of Directors and (ii) at least a third of the members of the Board of Directors are outside directors. Currently, the Board of Directors consists of a total of 13 directors (six outside directors, two Internal Non-Executive Directors and five directors concurrently serving as executive officers).

The Chairman of the Board of Directors shall, in principle, be an outside director (or at least a Non-Executive Director) in light of the role of the Board of Directors to supervise management. Currently, Ms. Izumi Kobayashi serves as the Chairman of the Board of Directors.

The Board of Directors held 15 meetings in the fiscal year ended March 31, 2021. In particular, the Board had discussions for the progress of our structural reforms and our sustainability initiatives. The average attendance rate was 100%.

Nominating Committee

Under the Companies Act, the nominating committee is required to consist of at least three directors, and the majority of its members is required to consist of outside directors. The duties of the nominating committee include the determination of the contents of proposals regarding the appointment and dismissal of directors to be submitted to the general meetings of shareholders.

The main roles of the Nominating Committee of Mizuho Financial Group are determining the contents of proposals regarding the appointment and dismissal of directors of Mizuho Financial Group to be submitted to the general meetings of shareholders, exercising the approval rights held by Mizuho Financial Group with respect to the appointment and dismissal of directors of each of the Three Core Companies, and exercising the approval rights held by Mizuho Financial Group with respect to the appointment and removal of representative directors and senior directors of the Three Core Companies.

The Chairman of the Nominating Committee shall be an outside director, and in principle its members shall be appointed from among outside directors (or at least Non-Executive Directors) in order to ensure objectivity and transparency in the appointment of directors. Currently, all members of the Nominating Committee, including the Chairman, are outside directors. As of June 23, 2021, the members of the Nominating Committee are Mr. Tatsuo Kainaka (Chairman), Mr. Yoshimitsu Kobayashi, Mr. Takashi Tsukioka, Mr. Masami Yamamoto and Ms. Izumi Kobayashi.

The Nominating Committee held seven meetings in the fiscal year ended March 31, 2021. In particular, the Committee received reports on the status of formulation and operation of the succession plan as well as the human resources development and had discussions on director nomination and appointment for the fiscal year ending March 31, 2022 at Mizuho Financial Group and the Three Core Companies. The average attendance rate was 100%.

Compensation Committee

Under the Companies Act, the compensation committee is required to consist of at least three directors, and the majority of its members is required to consist of outside directors. The duties of the compensation committee include the determination of the compensation for each individual director and executive officer.

The main roles of the Compensation Committee of Mizuho Financial Group are determining the compensation for each individual director and executive officer of Mizuho Financial Group, exercising the approval rights held by Mizuho Financial Group regarding compensation of each individual director of the Three Core Companies, and determining the basic policies and compensation system for directors and executive officers of Mizuho Financial Group and the Three Core Companies.

The Chairman of the Compensation Committee shall be an outside director, and in principle its members shall be appointed from among the outside directors (or at least Non-Executive Directors) in order to ensure objectivity and transparency in the compensation of directors and executive officers. Currently, all members of the Compensation Committee, including the Chairman, are outside directors. As of June 23, 2021, the members of the Compensation Committee are Mr. Masami Yamamoto (Chairman), Mr. Tatsuo Kainaka and Mr. Takashi Tsukioka.

The Compensation Committee held five meetings in the fiscal year ended March 31, 2021. In particular, the Committee reviewed the revision of the basic policy on executive compensation in light of domestic and international regulations, as well as economic and social conditions, and discussed the ideal form of executive compensation in order to maximize the roles that each director and executive officer should fulfill. The average attendance rate was 100%.

Audit Committee

Under the Companies Act, the audit committee is required to consist of at least three Non-Executive Directors, and the majority of its members is required to consist of outside directors. The duties of the audit committee include the audit of the execution of duties by directors and executive officers and preparation of audit reports.

The main roles of the Audit Committee of Mizuho Financial Group are auditing the execution of duties by the directors and executive officers, monitoring and inspecting the establishment and management of the internal

control system of Mizuho Financial Group and its subsidiaries, monitoring and inspecting the condition of the execution of duties with respect to corporate management of subsidiaries and others by executive officers, preparing audit reports, and determining the contents of proposals regarding the appointment, dismissal and non-reappointment of independent accounting auditors to be submitted to the general meetings of shareholders, and adopting resolutions regarding the approval of basic internal audit plans, as well as the Internal Audit Group's budget, commission of Group Chief Auditor, and appointment of the General Manager of the Internal Audit Group.

Given that it is necessary for the Audit Committee to gather information through internal directors who are familiar with the financial business and related regulations, share information among the Audit Committee and to have sufficient coordination with internal control departments, Mizuho Financial Group shall in principle appoint one or two Internal Non-Executive Directors as full-time members of the Audit Committee. The majority of its members including the Chairman shall be outside directors. Currently, among the four members of the Audit Committee, one member is appointed among Internal Non-Executive Directors as full-time members of the Audit Committee, and three members including the Chairman are appointed among outside directors. As of June 23, 2021 the members of the Audit Committee are Mr. Takashi Tsukioka (Chairman), Mr. Tatsuo Kainaka, Mr. Ryoji Sato and Mr. Hisaaki Hirama.

The Audit Committee held 17 meetings in the fiscal year ended March 31, 2021. In particular, the Committee confirmed the effectiveness of the Structure for Ensuring Appropriate Conduct of Operations (internal control system) and provided relevant opinions. The average attendance rate was 100%.

The members of the Audit Committee shall meet independence requirements under the U.S. securities laws and regulations as may from time to time be applicable to the Company. Further, at least one member of the Audit Committee shall be a "financial expert" as defined under U.S. laws.

Mizuho Financial Group has established committees and other organizations on a voluntary basis in addition to the above legally-required three committees as set forth below:

Risk Committee

The Risk Committee shall advise the Board of Directors regarding decision-making and supervision relating to risk governance and supervision of matters such as the status of risk management.

The Risk Committee shall, in principle, comprise no less than three members who shall be Non-Executive Directors or outside experts. Currently, the Risk Committee comprises Internal Non-Executive Director, who serves as the Chairman, an outside director, and two outside experts.

The Risk Committee held eight meetings in the fiscal year ended March 31, 2021. In particular, the Committee had discussions on the risks of climate change, acknowledgement of overseas risks by region and the operation of risk appetite framework in the fiscal year ending March 31, 2022. The average attendance rate was 100%.

Human Resources Review Meeting

The Human Resources Review Meeting shall deliberate over plans for the appointment and dismissal of Mizuho Financial Group's executive officers as defined in the Companies Act and plans for the appointment and removal of or commission to Mizuho Financial Group's executive officers (as defined in the Companies Act or our internal regulations) with special titles, such plans to be decided upon by the Board of Directors. Additionally, the Human Resources Review Meeting shall deliberate over plans for the appointment and removal of or commission to the Three Core Companies' executive officers as defined in our internal regulations with special titles, such plans to be approved by the Board of Directors.

The Human Resources Review Meeting shall comprise the members of the Nominating Committee, the members of the Compensation Committee, and the Group CEO from the perspective of ensuring transparency and fairness in the appointment of executive officers.

The Human Resources Review Meeting was held 10 times in the fiscal year ended March 31, 2021. In particular, the Meeting received reports on the status of formulation and operation of the succession plan and had discussions on the appointment of executive officers for the fiscal year ending March 31, 2022 at Mizuho Financial Group and the Three Core Companies. The average attendance rate was 100%.

Outside Director Session

The Outside Director Session shall comprise only outside directors and exchange information and share understanding with each other and provide objective and candid opinions to management based on the outside directors' perspectives as outsiders.

The Outside Director Session was held once in the fiscal year ended March 31, 2021. In particular, the Session had discussions on the management of the Board of Directors and the medium-to long-term issues. The average attendance rate was 100%.

Executive Officers

Under the Companies Act, Companies with Three Committees are required to appoint at least one executive officer by resolution of the board of directors, and its term of office ends at the close of the meeting of the board of directors initially convened following the close of the ordinary general meeting of shareholders relating to the fiscal year ending within a year following appointment. Executive officers shall decide on the business execution delegated by a resolution of the board of directors and implement business execution.

Executive officers of Mizuho Financial Group take charge of making decisions on business execution delegated by a resolution of the Board of Directors and implementing business execution of Mizuho Financial Group.

Mizuho Financial Group shall appoint as executive officers the Group CEO and, in principle, all heads of In-house Companies, Units and Groups based on the policy that it is necessary to appoint as executive officers people who make decisions on business execution delegated by the Board of Directors as managers of Mizuho Financial Group and who assume a comprehensive role of business execution.

While the President & CEO is responsible for business execution at Mizuho Financial Group, after the President & CEO makes decisions on matters delegated by the Board of Directors, determined matters shall be reported to the Board of Directors at least once every three months as part of the status of the execution of duties.

Agreements with Directors, etc.

None of the directors has service contracts with Mizuho Financial Group providing for benefits upon termination of service.

Mizuho Financial Group's articles of incorporation, in accordance with the Companies Act, allows the company to enter into an agreement with outside directors that limits their liabilities incurred in connection with their service. The limitation of liabilities under such agreement, if the outside director performed his/her duty in good faith without gross negligence, must be the higher of either (i) a pre-determined amount not less than ¥20 million or (ii) the amount prescribed in laws and regulations, which is currently equivalent to two times the annual compensation of such outside director. Pursuant to the provisions in its articles of incorporation, Mizuho Financial Group has entered into such agreements with all of its outside directors that are in office.

Based on the rules of the Tokyo Stock Exchange, listed companies are required to have at least one member of the board of directors or one member of the audit & supervisory board to be "independent." Further, listed companies that have less than two independent outside directors must disclose the reason for it. Currently, all of Mizuho Financial Group's outside directors meet such independence requirements.

For additional information on directors and the board practices, see "Item 6.A. Directors and Senior Management—Directors" and "Item 10.B. Additional Information—Memorandum and Articles of Association" in this annual report.

The rights of holders of American Depositary Receipts, or ADRs, which evidence ADSs, including such ADR holders' rights relating to corporate governance practices, are governed by the deposit agreement, which is included as Exhibit 2.2 to this annual report.

Corporate Governance Practices

Companies listed on the New York Stock Exchange, or NYSE, must comply with certain standards regarding corporate governance under Section 303A of the NYSE Listed Company Manual. However, NYSE-listed companies that are foreign private issuers meeting certain criteria, such as Mizuho Financial Group, are permitted to follow home country practices in lieu of certain provisions of Section 303A, and the company is relying on this exemption. See "Item 16.G. Corporate Governance" for a summary of significant ways in which corporate governance practices of Mizuho Financial Group differ from those followed by NYSE-listed U.S. companies.

6.D. Employees

As of March 31, 2019, 2020 and 2021, we had 59,132, 57,264 and 54,492 employees, respectively, on a consolidated basis, including overseas local staff but excluding advisers and temporary employees. We also had an average of approximately 15,309 temporary employees during the fiscal year ended March 31, 2021.

The following tables show our full-time employees as of March 31, 2021 and the average number of temporary employees for the fiscal year ended March 31, 2021, each broken down based on business segment and geographical location:

Business segment	Number of full-time employees	Average number of temporary employees
Retail & Business Banking Company	22,522	9,456
Corporate &Institutional Company	2,259	287
Global Corporate Company	9,181	59
Global Markets Company		65
Asset Management Company		119
Others	17,656	5,323
Total	54,492	15,309

Location	Percentage of full-time employees	Average percentage of temporary employees
Japan	90.4%	99.7%
Americas	3.5%	0.0%
Europe	1.6%	0.2%
Asia/Oceania (excluding Japan) and others	4.5%	0.1%
Total	100.0%	100.0%

Most of our full-time non-management employees in Japan are members of a labor union. Outside Japan, some of our employees are members of local unions. We consider our labor relations with employees to be good.

6.E. Share Ownership

Shown below are two types of numbers of shares of Mizuho Financial Group's common stock held by its directors and executive officers as of July 1, 2021: One column shows the actual number of shares held; and the other shows the potential number of additional shares to be held (i.e., the number of shares that are scheduled to be delivered equivalent to the stock ownership points granted by the current stock compensation system and upon exercise of the stock acquisition rights granted by the former stock option system).

Directors	Actual number of shares held	Potential number of additional shares to be held
Tatsufumi Sakai	39,740	49,152
Seiji Imai	21,908	27,758
Makoto Umemiya	9,686	17,600
Motonori Wakabayashi	8,730	19,394
Nobuhiro Kaminoyama	570	8,054
Yasuhiro Sato	105,452	61,540
Hisaaki Hirama	19,953	10,095
Tatsuo Kainaka	4,017	4,070
Yoshimitsu Kobayashi	1,256	1,700
Ryoji Sato	1,128	1,700
Takashi Tsukioka	—	—
Masami Yamamoto	7,334	2,950
Izumi Kobayashi	2,778	4,070

Executive Officers	Actual number of shares held	Potential number of additional shares to be held
Tatsufumi Sakai	See above	See above
Seiji Imai	See above	See above
Satoshi Ishii	35,783	26,867
Masahiro Otsuka	16,473	18,307
Naofumi Fuke	12,602	36,720
Masatoshi Yoshihara	16,877	17,426
Yasuhiro Shibata	2,906	21,142
Masamichi Ishikawa	7,984	2,360
Masahiro Kihara	2,194	13,772
Yasuhiko Ushikubo	1,852	13,612
Naoshi Inomata	—	9,479
Makoto Umemiya	See above	See above
Motonori Wakabayashi	See above	See above
Nobuhiro Kaminoyama	See above	See above
Koji Yonei	24,240	6,953
Masaomi Takada	1,691	11,405
Hisashi Kikuchi	10,104	16,917

None of the directors or executive officers is the owner of more than one percent of Mizuho Financial Group's common stock, and no director or executive officer has voting rights with respect to our common stock that are different from any other holder of our common stock.

For information on our former stock option system and current stock compensation system for directors and executive officers, see "Item 6.B Compensation."

We maintain an employee stock ownership plan under which participating employees of the companies listed below are able to contribute funds deducted from their salary and bonus payments to purchase our shares. The plan administrator makes open-market purchases of our shares for the account of the plan on a monthly basis. The companies contribute matching funds equivalent to 5% of the amounts contributed by the participating employees. The following table shows the number of shares that the plan held as of March 31, 2021:

	As of March 31, 2021	
Plan	Employer companies	Number of shares owned
Mizuho Employee Stock Ownership Plan	Mizuho Financial Group	
	Mizuho Bank	
	Mizuho Trust & Banking	
	Mizuho Research Institute	
	Mizuho Information & Research Institute	
Total		11,698,881

ITEM 7. MAJOR SHAREHOLDERS AND RELATED PARTY TRANSACTIONS

7.A. Major Shareholders

The following table sets forth information about the ten largest holders of shares of our common stock appearing on the register of shareholders as of March 31, 2021:

	As of March 31, 2021		
Name	Number of shares owned	Percentage of outstanding shares	
The Master Trust Bank of Japan, Ltd. (trustee account)	210,539,400	8.29	
Custody Bank of Japan, Ltd. (trustee account)	114,941,800	4.53	
State Street Bank West Client – Treaty 505234	41,977,995	1.65	
Custody Bank of Japan, Ltd. (trustee account 5)	41,106,300	1.62	
Custody Bank of Japan, Ltd. (trustee account 6)	36,427,700	1.43	
Custody Bank of Japan, Ltd. (trustee account 7)	33,474,400	1.32	
Custody Bank of Japan, Ltd. (trustee account 1)	32,692,100	1.29	
JP Morgan Chase Bank 385781	30,723,102	1.21	
Custody Bank of Japan, Ltd. (trustee account 4)	26,582,760	1.05	
Custody Bank of Japan, Ltd. (taxable trust money account)	26,416,350	1.04	
Total	594,881,907	23.43	

As of March 31, 2021, there were 215 record holders of our common stock with addresses in the United States, whose shareholdings represented approximately 9% of our outstanding common stock on that date. Because some of these shares were held by brokers or other nominees, the number of record holders with addresses in the United States might not fully reflect the number of beneficial owners in the United States.

7.B. Related Party Transactions

We and our subsidiary banks had, and expect to have in the future, banking transactions and other transactions in the ordinary course of business with our related parties. Although, for the fiscal year ended March 31, 2021, such transactions included, but were not limited to, call money, loans, deposits, guarantees and foreign exchange transactions, those transactions were immaterial and were made on substantially the same terms, including interest rates and collateral, as those prevailing at the time for comparable transactions with third parties and did not involve more than the normal risk of collectability or present other unfavorable features.

During the fiscal year ended March 31, 2021, none of the directors or executive officers, and none of the close members of their respective families, had any transactions that are material or any transactions that are unusual in their nature or conditions, involving goods, services or tangible or intangible assets, to which we were, are or will be a party, and there were no such transactions proposed as of March 31, 2021.

During the fiscal year ended March 31, 2021, no loans were made to the directors or executive officers other than loans in the ordinary course of business, on substantially the same terms, including interest rates and collateral, as those prevailing at the time for comparable transactions with other persons, and involving no more than the normal risk of collectability or presenting other unfavorable features.

7.C. Interests of Experts and Counsel

Not applicable.

ITEM 8. FINANCIAL INFORMATION

8.A. Consolidated Statements and Other Financial Information

Financial Statements

Our consolidated financial statements are set forth in this annual report under "Item 18. Financial Statements."

Legal Proceedings

We are involved in normal collection proceedings initiated by us and other legal proceedings in the ordinary course of our business, none of which is currently expected to have a material adverse effect on our financial condition or results of operations. However, there can be no assurance that an adverse decision in one or more of these lawsuits will not have a material adverse effect.

Shareholder Return Policy

We implemented disciplined capital management by pursuing the optimal balance between strengthening of stable capital base and steady returns to shareholders. Our shareholder return policy was maintaining the current level of dividends for the time being while aiming to strengthen our capital base further to enhance returns to shareholders at an early stage.

Based on the above policy, annual cash dividends for the fiscal year ended March 31, 2021 were ¥75 per share of common stock (each of interim and year-end cash dividends was ¥37.5 per share of common stock (interim cash dividends reflected the impact from the share consolidation of the shares of common stock on the basis of one post-consolidation share per ten pre-consolidation shares effective as of October 1, 2020)), which was the same amount as the previous fiscal year.

We intend to issue dividends twice per year to shareholders recorded in the shareholder register as of March 31 and September 30 in each year as year-end dividends and as interim dividends, respectively, to return profits to shareholders in a timely way.

In accordance with our articles of incorporation, we may decide to issue dividends by a resolution of the Board of Directors unless otherwise stipulated by laws or regulations. Annual cash dividends for the fiscal year ended March 31, 2021 were decided by a resolution of our Board of Directors.

In response to the development of our capital accumulation, we changed our thoughts with regard to capital management and decided to pursue the optimum balance between capital adequacy, growth investment and enhancement of shareholder return. Our new shareholder return policy is progressive dividends being our principal approach while executing flexible and intermittent share buybacks. As for the dividends, we will decide

them based on the steady growth of our stable earnings base, taking 40% of the dividend payout ratio as a guide into consideration. As for share buybacks, we will determine them with considering our business results and capital adequacy, our stock price and the opportunities for growth investment.

8.B. Significant Changes

Except as described in this annual report, no significant change in our financial position has occurred since the date of the financial statements included in this annual report.

ITEM 9. THE OFFER AND LISTING

9.A. Listing Details

The principal trading market for our shares of common stock is the First Section of the Tokyo Stock Exchange. Our shares have been listed on the First Section of the Tokyo Stock Exchange, under the code "8411," since our establishment as the holding company of the Mizuho group on March 12, 2003, as the successor to Mizuho Holdings.

Our ADSs have been listed on the New York Stock Exchange since November 8, 2006 and are quoted under the ticker symbol "MFG."

9.B. Plan of Distribution

Not applicable.

9.C. Markets

See "Item 9.A. The Offer and Listing-Listing Details."

9.D. Selling Shareholders

Not applicable.

9.E. Dilution

Not applicable.

9.F. Expenses of the Issue

Not applicable.

ITEM 10. ADDITIONAL INFORMATION

10.A. Share Capital

Not applicable.

10.B. Memorandum and Articles of Association

Objects and Purposes in our Articles of Incorporation

Our corporate purpose, as specified in Article 2 of our articles of incorporation, which is included in this annual report as Exhibit 1.1, is to engage in the following businesses as a bank holding company:

- operation and management of bank holding companies, banks, specialized securities companies and other companies which we may own as our subsidiaries under the Banking Act, and any other business incidental thereto; and
- any other business that a bank holding company may engage in under the Banking Act.

Our Board of Directors

Under the Companies Act (Kaisha Hou) (Act No. 86 of 2005, as amended), because we have adopted the "Company with Three Committees" system, our directors have no power to execute our business except in limited circumstances as permitted by law. If a director also serves concurrently as an executive officer, then he or she can execute our business in the capacity of executive officer. There is no provision in our articles of incorporation as to our directors' power to vote on a proposal, arrangement or contract in which a director is materially interested. The Companies Act, however, requires such director to refrain from voting on such matters at meetings of the board of directors.

The amount of compensation to each our director is determined by the Compensation Committee, which consists of our directors, the majority of whom are outside directors (See "Item 6.C. Board Practices").

The borrowing powers have been delegated to the executive officers by the Board of Directors in accordance with the Companies Act.

Neither the Companies Act nor our articles of incorporation set a mandatory retirement age for our directors.

There is no requirement concerning the number of shares an individual must hold to qualify as a director under the Companies Act or our articles of incorporation.

Common Stock

General

Unless otherwise specified, set forth below is information concerning our shares of common stock as of the date hereof, including brief summaries of certain provisions of our articles of incorporation, our share handling regulations and the Companies Act relating to joint stock corporations (kabushiki kaisha) and certain related legislation, all as currently in effect.

Under our articles of incorporation, we are authorized to issue 4,800,000,000 shares of common stock.

As of March 31, 2021, 2,539,249,894 shares of common stock were issued.

The ordinary general meeting of shareholders held on June 25, 2020 approved the share consolidation in respect of common stock on the basis of one post-consolidation share per ten pre-consolidation shares and a partial amendment to the articles of incorporation to decrease the number of shares of common stock authorized to be issued to 4,800,000,000, and such share consolidation and the decrease of the number of shares of common stock authorized to be issued became effective on October 1, 2020.

Where relevant to the common stock, provisions of our preferred stock are also described below.

Distribution of Surplus

General

Under the Companies Act, distribution of cash or other assets by a joint stock corporation to its shareholders, including dividends, takes the form of distribution of Surplus (as defined in "—Restriction on Distribution of Surplus"). We are permitted to make distributions of Surplus to our shareholders any number of times per fiscal year, subject to certain limitations described in "—Restriction on Distribution of Surplus." Under the Companies Act and our articles of incorporation, distributions of Surplus are in principle permitted by a resolution of the Board of Directors as long as our non-consolidated annual financial statements and certain

documents for the latest fiscal year fairly present our assets and profit and loss, as required by an ordinance of the Ministry of Justice.Distributions of Surplus are, however, required to be authorized by a resolution of a general meeting of shareholders if the aforementioned condition is not met, and even if the aforementioned condition is met, distribution of Surplus may be authorized by a resolution of a general meeting of shareholders.

Distributions of Surplus may be made in cash or in kind in proportion to the number of shares of common stock held by each shareholder. A resolution of the Board of Directors or a general meeting of shareholders authorizing a distribution of Surplus must specify the kind and aggregate book value of the assets to be distributed, the manner of allocation of such assets to shareholders, and the effective date of the distribution. If a distribution of Surplus is to be made in kind, we may, pursuant to a resolution of the Board of Directors or (as the case may be) a general meeting of shareholders, grant the right to our shareholders to require us to make such distribution in cash instead of in kind. If no such right is granted to shareholders, the relevant distribution of Surplus must be approved by a special resolution of a general meeting of shareholders (see "—Voting Rights" with respect to a "special resolution").

Under our articles of incorporation, the record date for annual dividends and interim dividends is March 31 and September 30, respectively, in each year. In Japan, the "ex-dividend date" (the date from which purchasers of shares through Japanese stock exchanges will not be entitled to the dividends to be paid to registered shareholders as of any record date) and the record date for dividends precede the date of determination of the amount of the dividend to be paid. The ex-dividend date of the shares of common stock is generally the first business day prior to the record date.

Restriction on Distribution of Surplus

Payment of annual dividends on shares of common stock is subject to the prior payment of annual preferred dividends on the shares of any series of preferred stock. Payment of an interim dividend on shares of our common stock is also subject to the prior payment of an interim preferred dividend of one-half the annual preferred dividend amount on the shares of any series of preferred stock. In making a distribution of Surplus, we must set aside in our additional paid-in capital and/or legal reserve an amount equal to one-tenth of the amount of Surplus so distributed, until the sum of its additional paid-in capital and legal reserve reaches one-quarter of its stated capital.

The amount of Surplus at any given time must be calculated in accordance with the following formula:

$$A + B + C + D - (E + F + G)$$

In the above formula:

"A" = the total amount of other capital surplus and other retained earnings, each such amount being that appearing on our non-consolidated balance sheet as of the end of the last fiscal year

"B" = (if we have disposed of our treasury stock after the end of the last fiscal year) the amount of the consideration for such treasury stock received by us less the book value thereof

"C" = (if we have reduced our stated capital after the end of the last fiscal year) the amount of such reduction less the portion thereof that has been transferred to additional paid-in capital or legal reserve (if any)

"D" = (if we have reduced our additional paid-in capital or legal reserve after the end of the last fiscal year) the amount of such reduction less the portion thereof that has been transferred to stated capital (if any)

"E" = (if we have cancelled our treasury stock after the end of the last fiscal year) the book value of such treasury stock

"F" = (if we have distributed Surplus to our shareholders after the end of the last fiscal year) the total book value of the Surplus so distributed

"G" = certain other amounts set forth in an ordinance of the Ministry of Justice, including:

- if we have reduced Surplus and increased our stated capital, additional paid-in capital or legal reserve after the end of the last fiscal year, the amount of such reduction; and
- if we have distributed Surplus to shareholders after the end of the last fiscal year, the amount set aside in our additional paid-in capital or legal reserve, if any, as required by ordinances of the Ministry of Justice.

The aggregate book value of Surplus distributed by us may not exceed a prescribed distributable amount (the "Distributable Amount"), as calculated on the effective date of such distribution. The Distributable Amount at any given time shall be the amount of Surplus less the aggregate of (a) the book value of our treasury stock, (b) the amount of consideration for any of our treasury stock disposed of by us after the end of the last fiscal year and (c) certain other amounts set forth in an ordinance of the Ministry of Justice, including (if the sum of one-half of our goodwill and deferred assets exceeds the total of the stated capital, additional paid-in capital and legal reserve, each such amount being the amount in our non-consolidated balance sheet as of the end of the last fiscal year) all or certain part of such exceeding amount as calculated in accordance with the ordinances of the Ministry of Justice.

If we have become at our option a company with respect to which its consolidated balance sheet should also be considered in the calculation of the Distributable Amount (renketsu haito kisei tekiyo kaisha), we shall further deduct from the amount of Surplus the excess amount, if any, of (x) the total amount of the shareholders' equity appearing on our non-consolidated balance sheet as of the end of the last fiscal year and certain other amounts set forth by an ordinance of the Ministry of Justice over (y) the total amount of the shareholders' equity and certain other amounts set forth by an ordinance of the Ministry of Justice appearing on our consolidated balance sheet as of the end of the last fiscal year. We did not opt for becoming such a company with respect to the fiscal year ended March 31, 2021.

If we have prepared interim financial statements as described below, and if such interim financial statements have been approved by the Board of Directors or (if so required by the Companies Act) by a general meeting of shareholders, then the Distributable Amount must be adjusted to take into account the amount of profit or loss, and the amount of consideration for any of our treasury stock disposed of by us, during the period in respect of which such interim financial statements have been prepared. We may prepare non-consolidated interim financial statements consisting of a balance sheet as of any date subsequent to the end of the last fiscal year and an income statement for the period from the first day of the current fiscal year to the date of such balance sheet. Interim financial statements so prepared by us must be audited by our corporate auditors and/or outside accounting auditor, as required by an ordinance of the Ministry of Justice.

Capital and Reserves

We may reduce our additional paid-in capital or legal reserve generally by resolution of a general meeting of shareholders and, if so decided by the same resolution, may account for the whole or any part of the amount of such reduction as stated capital. On the other hand, we may reduce our stated capital generally by special resolution of a general meeting of shareholders and, if so decided by the same resolution, may account for the whole or any part of the amount of such reduction as additional paid-in capital or legal reserve. In addition, we may reduce our Surplus and increase either (i) stated capital or (ii) additional paid-in capital and/or legal reserve by the same amount, in either case by resolution of a general meeting of shareholders.

Stock Splits

We may at any time split shares of common stock into a greater number of shares of common stock by determination by executive officers under the authority delegated by resolution of the Board of Directors. When a stock split is to be made, so long as our only class of outstanding stock is the common stock, we may increase

the number of authorized shares in the same ratio as that of such stock split by amending our articles of incorporation, of which amendment may be effected by resolution of the Board of Directors without approval by shareholders.

Share Consolidation

We may at any time consolidate shares of common stock into a smaller number of shares of common stock by special resolution of a general meeting of shareholders. When a share consolidation is to be made, we must give public notice at least two weeks (or, in the case where any fractions of shares are left as a result of the share consolidation, 20 days) prior to the effective date of the share consolidation. We must disclose the reason for the share consolidation at the general meeting of shareholders.

During the fiscal year ended March 31, 2021, the share consolidation on the basis of one post-consolidation share per ten pre-consolidation shares was approved at the ordinary general meeting of shareholders held on June 25, 2020. As a result, the shares of our common stock held by the shareholders recorded in the shareholder register as of September 30, 2020 was consolidated on October 1, 2020.

After such share consolidation, shareholders who owned fewer than 10 shares as of September 30, 2020, lost their status as shareholders. In addition, shareholders who owned 100 to fewer than 1,000 shares as of September 30, 2020, became owners of shares constituting less than one unit of shares. See "—Unit Share System."

Unit Share System

We have adopted the unit share system under which shareholders will have one voting right for each unit of shares consisting of 100 shares held by them at general meetings of shareholders or at meetings of holders of a particular class of shares, and shares constituting less than a full unit will carry no voting rights. See "-Preferred Stock—Voting Rights" for information on the voting rights that holders of preferred stock may have at general meetings of shareholders. Our articles of incorporation provide that the holders of shares constituting less than a full unit will not have shareholder rights, except for those specified in an ordinance of the Ministry of Justice which include rights (i) to receive dividends, (ii) to receive cash or other assets in case of a consolidation or split of shares, share exchange or share transfer, or merger or (iii) to be allotted rights to subscribe for free for new shares and stock acquisition rights when such rights are granted to shareholders. Holders of shares constituting less than a full unit may at any time request us to purchase such shares constituting less than a full unit (a) at the current market price as determined pursuant to the Companies Act in cases of such shares having a market price (such as our common stock) or (b) at the price as determined through negotiations between the holders of shares constituting less than a full unit and us in cases where such shares have no market price (such as our preferred stock), which request may not be withdrawn without our consent. In addition, holders of shares constituting less than a full unit may require us to sell them such number of shares, which, when combined with the number of shares already held by such holder, shall constitute a whole unit of shares; provided that we will be obliged to comply with such request only when we own a sufficient number of shares to accommodate such request. As prescribed in our share handling regulations, such requests shall be made through an account managing institution at which such shareholder has its account and Japan Securities Depository Center, Inc. ("JASDEC") pursuant to the rules of JASDEC, without going through the notification procedure required for the exercise of shareholders' rights entitled regardless of record dates as described in "-Transfer of Shares." The executive officers under the authority delegated by the Board of Directors may reduce the number of shares constituting one unit of shares or cease to use the unit share system by amendments to the articles of incorporation without a special resolution of the general meeting of shareholders which would otherwise be required.

General Meetings of Shareholders

The ordinary general meeting of shareholders shall be held no later than three months from the last day of each business year and is normally held in June of each year. In addition, we may hold an extraordinary general

meeting of shareholders whenever necessary. Notice of a general meeting of shareholders stating the place, the time and the purpose thereof must be given to each shareholder having voting rights (or, in the case of a non-resident shareholder, to its standing proxy or mailing address in Japan) at least two weeks prior to the date set for the meeting. The record date for an ordinary general meeting of shareholders is March 31 of each year.

Any shareholder holding at least 300 voting rights or 1% of the total number of voting rights for six months or longer may propose a matter to be considered at a general meeting of shareholders, and request to include the proposal in a notice of a general meeting of shareholders, by submitting a request to a representative executive officer at least eight weeks prior to the date of such meeting. However, the number of proposals that such shareholder may request to be included in such notice is limited up to 10 proposals, and we are able to decline to include the excessive proposals in such notice in the case where the number of proposal requested by each shareholder exceeds 10. Any of the minimum percentages, time periods and number of voting rights necessary for exercising the minority shareholder rights described above may be decreased or shortened if our articles of incorporation so provide.

Voting Rights

Our shareholders have one voting right for each unit of shares held by them (regarding the voting rights held by holders of preferred stock, see "—Preferred Stock—Voting Rights").

Except as otherwise provided by law or in our articles of incorporation, a resolution shall be adopted at a general meeting of shareholders by a majority of the voting rights held by the shareholders present at the meeting. Our articles of incorporation provide that the quorum for election of directors is one-third of the total number of voting rights. Our shareholders are not entitled to cumulative voting in the election of directors. A shareholder may exercise its voting rights in writing or through a proxy, provided that the proxy shall also be a holder of our shares having voting rights at such meeting.

The Companies Act provides that certain important matters shall be approved by a "special resolution" of a general meeting of shareholders. Under our articles of incorporation, the quorum for a special resolution is one-third of the total number of voting rights, and the approval of not less than two-thirds of the voting rights held by the shareholders present at the meeting is required for adopting a special resolution. Such important matters include:

- any amendment to our articles of incorporation (except for such amendments that may be authorized by executive officers under the authority delegated by the board of directors under the Companies Act such as (i) an increase of the number of authorized shares in the same ratio as that of a stock split, (ii) a reduction of the number of shares per unit of shares and (iii) abolishing the unit share system);
- 2. our dissolution, merger or consolidation requiring shareholders' approval;
- 3. establishment of a parent and wholly-owned subsidiary relationship by way of a share transfer (kabushiki-iten) or share exchange (kabushiki-kokan), or establishment of a parent and subsidiary relationship by way of a partial share exchange (kabushiki-kofu), requiring shareholders' approval;
- 4. transfer of the whole or a substantial part of our business;
- 5. transfer of the whole or a part of our shares in any of our subsidiaries requiring shareholders' approval;
- 6. taking over of the whole of the business of another company requiring shareholders' approval;
- 7. our corporate split requiring shareholders' approval;
- 8. consolidation of shares of common stock;
- 9. acquisition of shares of common stock by us from a specific shareholder other than our subsidiary;
- 10. distribution of Surplus in kind (except when shareholders are granted the right to require to make such distribution in cash instead of in kind);

- 11. issuance or transfer of new shares or existing shares held by us as treasury stock to persons other than the shareholders at a "specially favorable" price; and
- 12. issuance of stock acquisition rights (including those incorporated in bonds with stock acquisition rights) to persons other than the shareholders at a "specially favorable" price or under "specially favorable" conditions.

Liquidation Rights

In the event of our liquidation, the assets remaining after payment of all debts, liquidation expenses, taxes and distributions of residual assets relating to the then outstanding preferred stock will be distributed among holders of common stock in proportion to the respective numbers of shares held by them. Regarding distributions of residual assets relating to the then outstanding preferred stock, see "—Preferred Stock—Liquidation Rights."

Issue of Additional Shares and Pre-emptive Rights

Holders of the common stock have no pre-emptive rights. Authorized but unissued shares of common stock may be issued at such times and upon such terms as executive officers under the authority delegated by the Board of Directors determine, subject to the limitations as to the issuance of new shares of common stock at a "specially favorable" price mentioned in "—Voting Rights."

In the case of an issuance or transfer of shares or stock acquisition rights by way of an allotment to a third party whereby the third party will hold more than 50% of the voting rights of all shareholders, we shall give notice (including a public notice) to our shareholders in advance, and if shareholders who hold one-tenth or more of the voting rights of all shareholders dissent from the third-party allotment, the approval by an ordinary resolution of a general meeting of shareholders is generally required before the payment date for such issuance or transfer pursuant to the Companies Act. In addition, pursuant to the regulations of the stock exchanges in Japan, in the case of an issuance or transfer of shares or stock acquisition rights by way of an allotment to a third party which would dilute the outstanding voting shares by 25% or more or change the controlling shareholder, in addition to a determination by the executive officers, the approval of the shareholders or an affirmative opinion from a person independent of our management is generally required.

Executive officers under the authority delegated by the Board of Directors may, however, determine that shareholders of a particular class of stock shall be given subscription rights to new shares of the same class, in which case they must be given on uniform terms to all shareholders of that class as of a record date of which not less than two weeks' prior public notice must be given. Each of the shareholders to whom such rights are given must also be given at least two weeks' prior notice of the date on which such rights expire (but see "—Preferred Stock—Issue of Additional Shares and Pre-emptive Rights" regarding our preferred stock).

Stock Acquisition Rights

We may issue stock acquisition rights (*shinkabu yoyakuken*). Holders of stock acquisition rights are entitled to acquire shares from us, upon payment of the applicable exercise price, and subject to other terms and conditions thereof. We may also issue bonds with stock acquisition rights (*shinkabu yoyakuken-tsuki shasai*). The issuance of stock acquisition rights and bonds with stock acquisition rights may be authorized by executive officers under the authority delegated by the Board of Directors unless it is made at a "specially favorable" price or under "specially favorable" conditions, as described in "—Voting Rights" and subject to the approval of the shareholders or an affirmative opinion from an independent person in certain cases, as described in "—Issue of Additional Shares and Pre-emptive Rights."

Record Date

As mentioned above, March 31 is the record date for the payment of annual dividends and the determination of shareholders entitled to vote at the ordinary general meeting of shareholders. September 30 is the record date

for the payment of interim dividends. In addition, by a determination by executive officers under the authority delegated by the Board of Directors and after giving at least two weeks' prior public notice, we may at any time set a record date in order to determine the shareholders who are entitled to certain rights pertaining to our stock.

JASDEC is required to give us notice of the names and addresses of our shareholders, the numbers of shares held by them and other relevant information as of such record date promptly after we set each record date.

Acquisition by Us of Common Stock

We may acquire shares of common stock:

- by way of purchase on any Japanese stock exchange on which the shares of our common stock are listed or by way of tender offer (in either case pursuant to a resolution of the Board of Directors as long as our non-consolidated annual financial statements and certain documents for the latest fiscal year fairly present our assets and profit and loss, as required by an ordinance of the Ministry of Justice);
- 2. from a specific shareholder other than any of our subsidiaries (pursuant to a special resolution of a general meeting of shareholders); or
- 3. from any of our subsidiaries (pursuant to a determination by executive officers under the authority delegated by the Board of Directors).

In the case of 2. above, any other shareholder may make a request to us to be included as a seller in the proposed purchase, unless the purchase price or any other consideration to be received by the relevant specific shareholder will not exceed the last trading price of the shares on the relevant stock exchange on the day immediately preceding the date on which the resolution mentioned in 2. above was adopted (or, if there is no trading in the shares on the stock exchange or if the stock exchange is not open on such day, the price at which the shares are first traded on such stock exchange thereafter).

The total amount of the purchase price of shares of common stock may not exceed the Distributable Amount, as described in "—Distribution of Surplus—Restriction on Distribution of Surplus."

We may hold the shares of common stock acquired, and may generally transfer or cancel such shares by a determination by executive officers under the authority delegated by the Board of Directors.

Disposal of Shares of Common Stock Held by Shareholders whose Location is Unknown

We are not required to send notices to a shareholder if notices given by us to such shareholder fail to arrive for five consecutive years or more at its address registered in our register of shareholders or otherwise notified to us.

In the above case, if the relevant shareholder also fails to receive dividends on the shares continuously for five years or more at its address registered in our register of shareholders or otherwise notified to us, then we may in general dispose of such shares at their then market price and hold or deposit the proceeds of such disposition on behalf of the relevant shareholder.

Reporting of Substantial Shareholders

The Financial Instruments and Exchange Act and its related regulations require any person who has become, beneficially and solely or jointly, a holder of more than 5% of the total issued shares of capital stock of a company that is listed on any Japanese stock exchange to file a report with the Director of the relevant Local Finance Bureau of the Ministry of Finance within five business days. With certain exceptions, a similar report must also be filed in respect of any subsequent change of 1% or more in the holding or of any change in material

matters set forth in any previously filed reports. For this purpose, shares issuable to such person upon conversion of convertible securities or exercise of share subscription warrants or stock acquisition rights are taken into account in determining both the number of shares held by the holder and the company's total issued share capital. Any such report shall be filed with the Director of the relevant Local Finance Bureau of the Ministry of Finance through the Electronic Disclosure for Investors' Network (EDINET) system.

There are other reporting requirements under the Banking Act. See "Item 4.B. Information on the Company—Business Overview—Supervision and Regulation—Japan—Examination and Reporting Applicable to Shareholders."

Holding of Shares of Our Common Stock by Foreign Investors

There are no limitations imposed by the laws of Japan, our articles of incorporation or our other constituent documents on the rights of non-residents or foreign shareholders to hold or exercise voting rights on our shares of common stock or preferred stock.

Transfer of Shares

At present, JASDEC is the only institution that is designated by the relevant authorities as a clearing house which is permitted to engage in the clearing operations of listed shares under the Act on Book-Entry Transfer of Corporate Bonds, Stocks, etc. (Act No. 75 of 2001, including regulations promulgated thereunder; the "Bookentry Act"). Under the clearing system above, in order for any person to hold, sell or otherwise dispose of listed shares, such person must have an account at an account managing institution unless such person has an account at JASDEC. "Account managing institutions" are financial instruments business operators (i.e., securities companies), banks, trust companies and certain other financial institutions which meet the requirements prescribed by the Book-entry Act, and only those financial institutions that meet further stringent requirements of the Book-entry Act can open accounts directly at JASDEC. Under the Book-entry Act, any transfer of shares is effected through book entry, and title to the shares passes to the transferee at the time when the transferred number of the shares is recorded at the transferee's account at an account managing institution or JASDEC. The holder of an account at an account managing institution or JASDEC is presumed to be the legal owner of the shares held in such account. Under the Companies Act and the Book-entry Act, in order to assert shareholders' rights to which shareholders as of record dates are entitled (such as the rights to vote at a general meeting of shareholders or receive dividends) against us, a shareholder must have its name and address registered in our register of shareholders. Under the clearing system, such registration is made upon our receipt of necessary information from JASDEC. On the other hand, in order to assert shareholders' rights to which shareholders are entitled regardless of record dates such as minority shareholders' rights including the right to propose a matter to be considered at a general meeting of shareholders and to request to include the proposal in a notice of a general meeting of shareholders, except for shareholders' rights to request us to purchase or sell shares constituting less than a full unit (as described in "---Unit Share System"), upon the shareholder's request, JASDEC shall issue a notice of certain information, including the name and address of such shareholder, to us. Thereafter, such shareholder is required to present us a receipt of the request of the notice in accordance with our share handling regulations. Under the Book-entry Act, the shareholder shall exercise such shareholders' right within four weeks after the notice above. Non-resident shareholders are required to appoint a standing proxy in Japan or provide a mailing address in Japan. Each such shareholder must give notice of such standing proxy or mailing address to the relevant account managing institution. Such notice will be forwarded to us through JASDEC. Japanese securities companies and commercial banks customarily act as standing proxies and provide related services for standard fees. Notices from us to non-resident shareholders are delivered to such standing proxies or mailing addresses.

Under the clearing system, shares constituting less than one unit are transferable. Under the rules of the Japanese stock exchanges, however, shares constituting less than one unit do not comprise a trading unit, except in limited circumstances, and accordingly may not be sold on Japanese stock exchanges.

Our transfer agent is Mizuho Trust & Banking, located at 2-1, Yaesu 1-chome, Chuo-ku, Tokyo 103-8670, Japan.

The registered holder of deposited shares underlying the ADSs is the depositary for the ADSs. Accordingly, holders of ADSs will not be able to directly assert their shareholders' rights against us.

Preferred Stock

Unless otherwise specified, the following is a summary of information concerning the shares of our preferred stock as of the date hereof, including brief summaries of the relevant provisions of our articles of incorporation, our share handling regulations and the Companies Act and certain related legislation, all as currently in effect. The detailed rights of our preferred stock are set forth in our articles of incorporation and the resolutions of our Board of Directors or a determination by executive officer(s) under the authority delegated by the Board of Directors relating to the issuance of the relevant series of preferred stock.

General

Under our articles of incorporation, we are authorized to issue 90,000,000 shares of each of the first to fourth series of class XIV preferred stock (provided that the aggregate number of shares authorized to be issued with respect to the four series of class XIV preferred stock may not exceed 90,000,000 shares), 90,000,000 shares of each of the first to fourth series of class XV preferred stock (provided that the aggregate number of shares authorized to be issued with respect to the four series of class XV preferred stock (provided that the aggregate number of shares authorized to be issued with respect to the four series of class XV preferred stock may not exceed 90,000,000 shares), 150,000,000 shares of each of the first to fourth series of class XVI preferred stock (provided that the aggregate number of shares authorized to be issued with respect to the four series of class XVI preferred stock may not exceed 150,000,000 shares).

As of March 31, 2021, there was no outstanding preferred stock.

Preferred Dividends

Payment of annual dividends on shares of common stock is subject to the prior payment of the annual preferred dividends on shares of preferred stock. The amount of preferred dividends for each series of the preferred stock is as follows:

- Each of the first to fourth series of class XIV preferred stock (currently not in issue) bears an annual
 non-cumulative dividend of the amount to be determined by resolution of the Board of Directors or
 determination by executive officer(s) under the authority delegated by the Board of Directors at the time
 of issuance, up to a maximum of ¥1,000 per share, and in the event we pay an interim dividend, holders
 are entitled to receive one half of such amount per share in preference to common stock.
- Each of the first to fourth series of class XV preferred stock (currently not in issue) bears an annual noncumulative dividend of the amount to be determined by resolution of the Board of Directors or determination by executive officer(s) under the authority delegated by the Board of Directors at the time of issuance, up to a maximum of ¥1,000 per share, and in the event we pay an interim dividend, holders are entitled to receive one half of such amount per share in preference to common stock.
- Each of the first to fourth series of class XVI preferred stock (currently not in issue) bears an annual non-cumulative dividend of the amount to be determined by resolution of the Board of Directors or determination by executive officer(s) under the authority delegated by the Board of Directors at the time of issuance, up to a maximum of ¥1,000 per share, and in the event we pay an interim dividend, holders are entitled to receive one half of such amount per share in preference to common stock.

The amount of any interim preferred dividend will be deducted from the annual preferred dividend payable on preferred stock in respect of the same fiscal year. No payment of dividends on our preferred stock or any other stock may be made unless we have sufficient Distributable Amount and a resolution to pay such dividend is obtained at the Board of Directors or at the relevant general meeting of shareholders, as the case may be.

Dividends on our preferred stock are non-cumulative. If the full amount of any dividend is not declared on our preferred stock in respect of any fiscal year, holders of our preferred stock do not have any right to receive dividends in respect of the deficiency in any subsequent fiscal year, and we will have no obligation to pay the deficiency or to pay any interest regardless of whether or not dividends are paid in respect of any subsequent fiscal year. The holders of our preferred stock are not entitled to any further dividends or other participation in or distribution of surplus.

Liquidation Rights

In the event of our voluntary or involuntary liquidation, holders of our preferred stock will be entitled, equally in rank as among themselves and in preference over shares of common stock, to receive a distribution of \$10,000 per share out of our residual assets upon our liquidation.

Holders of our preferred stock are not entitled to any further dividends or other participation in or distribution of our residual assets upon our liquidation.

Voting Rights

No holder of preferred stock has a right to receive notice of, or to vote at, a general meeting of shareholders, except as otherwise specifically provided under the Companies Act or other applicable law or our articles of incorporation. Under our articles of incorporation, holders of units of our preferred stock will be entitled to receive notice of, and to vote at, general meetings of shareholders:

- from the commencement of any ordinary general meeting of shareholders if an agenda for approval to declare a preferred dividend is not submitted to such meeting (except in the case where a resolution of the Board of Directors to pay the preferred dividends is made pursuant to our articles of incorporation between the last day of the business year and the date of such meeting); or
- from the close of any ordinary general meeting of shareholders if a proposed resolution to declare a preferred dividend is not approved at such meeting,

until such time as a resolution of the Board of Directors to pay the preferred dividends is made pursuant to our articles of incorporation or a resolution of an ordinary general meeting of shareholders declaring a preferred dividend is approved.

A separate resolution of a meeting of the holders of the preferred stock is required in order to approve the following matters which would prejudice the interests of the holders of the relevant preferred stock:

- (i) an amendment to the articles of incorporation to add new classes of shares to be issued, alter the terms of the shares or increase the number of authorized number of shares or authorized number of any class of shares, with certain exceptions;
- (ii) consolidation or split of shares;
- (iii) pro rated allocation of shares or stock acquisition rights to shareholders without any consideration;
- (iv) granting pre-emptive rights for new shares or stock acquisition rights to shareholders;
- (v) amalgamations or mergers;
- (vi) certain corporate splits;
- (vii) share exchanges;

- (viii) share transfers;
- (ix) partial share exchanges; and
- (x) other matters set forth in the articles of incorporation.

Such separate resolution is not required when the articles of incorporation so provide, except in the case of (i) above.

A separate resolution of a meeting of the holders of the common stock is also required in cases where the above matters would prejudice the interests of the holders of the common stock.

Under our articles of incorporation, in cases where a matter to be resolved at an ordinary general meeting of shareholders is required to be approved by such separate resolution, the record date for the relevant meeting of the holders of the common stock or the preferred stock, as the case may be, is the same date as the record date for the ordinary general meeting of shareholders, when is March 31 of each year.

Ranking

We will not (unless the requisite sanction has been given by holders of preferred stock) create or issue any other shares ranking, as regards order of participation in the profits or assets of us on a liquidation or otherwise, in priority to the preferred stock in issue, but we may issue, without obtaining the consent of holders of the preferred stock in issue, other preferred stock ranking pari passu with the preferred stock in issue as regards the order of such participation in profits or assets of us and carrying such rights as to rates of preferred dividends or terms of conversion as the Board of Directors may determine, subject to the limitations set forth in our articles of incorporation and the Companies Act.

Acquisition of Preferred Stock

We may, if required, subject to regulatory approval, acquire any shares of the preferred stock then outstanding at any time out of the Distributable Amount (as defined in "—Common Stock—Restriction on Distribution of Surplus"). On or after the date to be determined by a resolution of the Board of Directors or a determination by executive officer(s) under the authority delegated by the Board of Directors relating to the issuance of the relevant preferred stock, we may also acquire all or a portion of each series of the first to fourth series of class XV (currently not in issue) or the first to fourth series of class XVI preferred stock (currently not in issue) at the acquisition price to be determined by a resolution of the Board of Directors or a determination by executive officer(s) under the authority delegated by the Board of Directors or a determination by executive officer(s) under the authority delegated by the Board of Directors or a determination by executive officer(s) under the authority delegated by the Board of Directors or a determination by executive officer(s) under the authority delegated by the Board of Directors or a determination by executive officer(s) under the authority delegated by the Board of Directors or a determination by executive officer(s) under the authority delegated by the Board of Directors, without consent of the holders of such preferred stock. When a portion of a certain class of preferred stock is acquired, such acquisition shall be made from each holder thereof in number of shares determined by way of a lot or pro rata allocation.

Stock Splits

Our articles of incorporation provide that no stock split, stock consolidation or free distribution of stock shall be made in respect of the preferred stock unless otherwise provided for in any law or regulation.

Issue of Additional Shares and Pre-emptive Rights

Our articles of incorporation provide that no holder of our preferred stock has any pre-emptive right to subscribe for or purchase shares, stock acquisition rights or bonds with stock acquisition rights in the event of an issuance of additional shares or bonds and that no free distribution of stock acquisition rights may be made to the holders of our preferred stock.

Conversion

Our articles of incorporation provide that holders of the first to fourth series of class XIV (currently not in issue) or the first to fourth series of class XV (currently not in issue) preferred stock may, at their option, convert their shares to common stock by requesting us to acquire such shares and issue or transfer common stock to them. Other classes of our preferred stock are non-convertible.

Our articles of incorporation also provide that the first to fourth series of class XIV (currently not in issue) or the first to fourth series of class XV (currently not in issue) preferred stock outstanding on the last day of the acquisition period will be mandatorily acquired by us on the immediately following day (the "mandatory conversion date") in consideration of shares of common stock of which number shall be calculated at the thencurrent market price per share of our common stock (the "mandatory conversion price").

Acquisition of Preferred Stock without Consideration or in Exchange for Common Stock

In order to enable the relevant preferred stock to meet the criteria for inclusion in Additional Tier 1 capital under the capital adequacy guidelines of the Financial Services Agency under the Basel III rules, the first to fourth series of class XIV (currently not in issue), the first to fourth series of class XV (currently not in issue) and the first to fourth series of class XVI (currently not in issue) preferred stock have the following feature.

In respect of the first and second series of class XIV (currently not in issue), the first and second series of class XV (currently not in issue) and the first and second series of class XVI (currently not in issue) preferred stock, upon the occurrence of an event determined by a resolution of the Board of Directors or a determination by executive officer(s) under the authority delegated by the Board of Directors relating to the issuance of the relevant preferred stock as an event where a write-off of the relevant preferred stock or a conversion of the relevant preferred stock into common stock, or financial support or other similar measures taken by a public sector, without which we would become non-viable, is determined to be necessary, we shall mandatorily acquire the relevant preferred stock, in whole, free of consideration, on a date which falls after the occurrence of such event as determined by the resolution of the Board of Directors or a determination by executive officer(s) under the authority delegated by the Board of Directors relating to the issuance of the relevant preferred stock and which date shall be separately determined by a resolution of the Board of Directors or a determination by executive officer(s) under the authority delegated by the Board of Directors after the issuance of the relevant preferred stock, or a date which falls after the occurrence of the relevant certain event and which date shall be determined by the resolution of the Board of Directors or a determination by executive officer(s) under the authority delegated by the Board of Directors relating to the issuance of the relevant preferred stock, giving due consideration to the capital adequacy requirements applicable to us and other factors.

In respect of the third and fourth series of class XIV (currently not in issue), the third and fourth series of class XV (currently not in issue) and the third and fourth series of class XVI (currently not in issue) preferred stock, upon the occurrence of an event determined by a resolution of the Board of Directors or a determination by executive officer(s) under the authority delegated by the Board of Directors relating to the issuance of the relevant preferred stock as an event where a write-off of the relevant preferred stock or a conversion of the relevant preferred stock into common stock, or financial support or other similar measures taken by a public sector, without which we would become non-viable, is determined to be necessary, we shall mandatorily acquire the relevant preferred stock, in whole, on a date which falls after the occurrence of such event as determined by the Board of Directors relating to the issuance of the resolution of the Board of Directors relating to the issuance of the relevant preferred stock, and which date shall be separately determined by a resolution of the Board of Directors or a determination by executive officer(s) under the authority delegated by the Board of Directors after the issuance of the relevant preferred stock, or a date which falls after the occurrence of stock, or a date which falls after the occurrence of the relevant preferred stock, or a date which falls after the occurrence of the relevant of Directors or a determination by executive officer(s) under the authority delegated by the Board of Directors after the issuance of the relevant preferred stock, or a date which falls after the occurrence of the relevant certain event and which date shall be determined by the resolution of the Board of Directors or a determination by executive officer(s) under the authority delegated by the Board of Directors or a determined by the resolution of the Board of Directors or a determined by the resolution of the Board of Directors or a determined by the resolution of the B

requirements applicable to us and other factors, and instead, we shall deliver our own common stock to holders of the relevant preferred stock. In this case, the terms of acquisition, including the number of shares of the common stock to be delivered in exchange for the acquisition of one (1) share of the relevant preferred stock, shall be determined by the resolution of the relevant Board of Directors or the determination by relevant executive officer(s) under the authority delegated by the Board of Directors relating to the issuance of the relevant preferred stock, giving due consideration to the market price of common stock, the subscription price of the relevant preferred stock and other factors.

10.C. Material Contracts

There were no material contracts entered into by us for the two years preceding the filing of this annual report that were not entered into in the ordinary course of business.

10.D. Exchange Controls

Foreign Exchange and Foreign Trade Act

The following is a general summary of major Japanese foreign exchange controls regulations applicable to holders of our shares, voting rights or ADSs who are non-residents of Japan or foreign investors, each as described below. The statements regarding Japanese foreign exchange control regulations set forth below are based on the laws and regulations in force and as interpreted by the Japanese authorities as of the date of this annual report and are subject to subsequent changes in the applicable Japanese laws or interpretations thereof. This summary is not exhaustive of all possible foreign exchange controls considerations that may apply to a particular investor, and potential investors are advised to satisfy themselves as to the overall foreign exchange controls consequences of the acquisition, ownership and disposition of our shares, voting rights or ADSs by consulting their own advisors.

The Foreign Exchange and Foreign Trade Act of Japan (Act No. 228 of 1949, as amended) and the cabinet orders and ministerial ordinances incidental thereto, collectively the Foreign Exchange Act, set forth, among other matters, the regulations relating to the receipt by non-residents of Japan of payment with respect to shares to be issued by us and the acquisition and holding of our shares and voting rights by non-residents of Japan and the inward direct investment by foreign investors, each as described below. It also applies to the acquisition and holding of ADSs representing authority to exercise our voting rights by foreign investors that constitutes an inward direct investment. Generally, the Foreign Exchange Act currently in effect does not affect the right of a non-resident of Japan to purchase or sell ADSs outside Japan for non-Japanese currency unless such transaction constitutes an inward direct investment and requires prior notification filing.

"Non-residents of Japan" are defined as individuals who are not resident in Japan and corporations whose principal offices are located outside Japan. Generally, the branches and offices of non-resident corporations that are located in Japan are regarded as residents of Japan while the branches and offices of Japanese corporations located outside Japan are regarded as non-residents of Japan.

"Foreign investors" are the following persons who make "inward direct investments," which is described below:

- individuals not resident in Japan;
- judicial persons or other organizations that are organized under the laws of foreign countries or whose principal offices are located outside Japan;
- corporations of which 50% or more of the voting rights are held by (i) individuals not resident in Japan, (ii) judicial persons or other organizations that are organized under the laws of foreign countries or whose principal offices are located outside Japan, (iii) corporations of which 50% or more of the capital are held by such individuals falling within (i) above and/or judicial persons or other organizations

falling within (ii) above, and/or (iv) subsidiary corporations (as defined under the Japan's Companies Act, but excluding judicial persons or other organizations that are organized under the laws of foreign countries or whose principal offices are located outside Japan) of such corporation falling within (iii) above;

- partnerships under the Civil Code of Japan (Act No. 89 of 1896, as amended) established to invest in corporations, limited partnerships for investment under the Limited Partnership Act for Investment of Japan (Act No. 90 of 1998, as amended) or any other similar partnerships under the laws of foreign countries of which (i) 50% or more of the contributions are made by individuals not resident in Japan, judicial persons or other organizations that are organized under the laws of foreign countries or whose principal offices are located outside Japan and/or any other persons or organizations prescribed in the Foreign Exchange Act, or (ii) a majority of the general partners are individuals not resident in Japan, judicial persons or other organizations that are organized under the laws of foreign countries or whose principal offices are located outside Japan and/or any other persons or organizations prescribed in the Foreign Exchange Act, or (ii) a majority of the general partners are individuals not resident in Japan, judicial persons or other organizations that are organized under the laws of foreign countries or whose principal offices are located outside Japan and/or any other persons or organizations prescribed in Foreign Exchange Act; and
- judicial persons or other organizations, a majority of officers (or a majority of officers having the power of representation) of which are not resident in Japan.

An "inward direct investment" is a certain action defined in the Foreign Exchange Act and includes the following actions conducted by a foreign investor:

- acquisition of shares or voting rights of a corporation listed on a Japanese stock exchange (the "listed corporation"), including authority to exercise, either directly or through instructions, such voting rights owned by others, that result in such foreign investor, together with parties that have a special relationship with that foreign investor, holding or having authority to exercise 1% or more of the total issued shares or voting rights;
- acceptance of authority to exercise proxy voting rights on behalf of another shareholder of a listed corporation in respect of certain matters controlling or having material influence on its management (as prescribed in the Foreign Exchange Act), including election or removal of directors or transfer of its business, that result in such foreign investor, together with parties that have a special relationship with that foreign investor, holding or having authority to exercise 10% or more of the total voting rights;
- obtaining consent from another foreign investor holding the voting rights of a listed corporation to exercise, either directly or through instructions, voting rights jointly, that result in such foreign investor obtaining such consent and such other foreign investor making such consent, together with parties that have a special relationship with those foreign investors, respectively, holding or having authority to exercise 10% or more of the total voting rights;
- making consents at the general meeting of shareholders of a listed corporation to certain proposals
 having material influence on its management (as prescribed in the Foreign Exchange Act), including
 (a) election of the foreign investor making such consent or its related persons (as defined in the Foreign
 Exchange Act) as its directors or corporate auditors, or (b) transfer or discontinuation of its business, if
 such foreign investor, together with parties that have a special relationship with that foreign investor,
 holds or has authority to exercise 1% or more of the total voting rights.

Dividends and Proceeds of Sales

Under the Foreign Exchange Act, dividends paid on, and the proceeds of sales in Japan of, shares held by non-residents of Japan may in general be converted into any foreign currency and repatriated abroad. The acquisition of our shares by non-residents of Japan by way of a stock split is not subject to any notification or reporting requirements.

Acquisition of Shares

In general, a non-resident of Japan who acquires shares from a resident of Japan is not subject to any prior filing requirement, although the Foreign Exchange Act empowers the Minister of Finance of Japan to require prior approval for any such acquisition in certain limited circumstances. While such prior approval is not required in general, in the case where a resident of Japan transfers shares of a Japanese company for consideration exceeding 100 million yen to a non-resident of Japan, the resident of Japan that transfers the shares is required to report the transfer to the Minister of Finance of Japan within 20 days from the date of the transfer or the date of the payment for such transfer, whichever is later, unless the transfer is made through a bank or financial instruments business operator licensed or registered under Japanese law.

Inward Direct Investment

Prior Notification Requirements

If a foreign investor intends to consummate an action in respect of a listed corporation that constitutes an inward direct investment as described above, in certain circumstances, such as where the foreign investor is in a country that is not listed on an exemption schedule in the Foreign Exchange Act, or where that listed corporation is engaged in certain businesses designated by the Foreign Exchange Act (the "Designated Businesses"), prior notification of the relevant inward direct investment must be filed with the Minister of Finance and any other competent Ministers.

However, a foreign investor seeking to acquire shares or voting rights, including authority to exercise, either directly or through instructions, voting rights owned by others, of a listed corporation that constitutes an inward direct investment may be eligible for the exemptions, if certain conditions as described below are met. In the case of an acquisition of shares or voting rights, including authority to exercise, either directly or through instructions, voting rights owned by others, of a listed corporation engaged in certain Designated Businesses designated by the Foreign Exchange Act as core sector businesses (the "Core Sector Designated Businesses"), the foreign investor may be exempted from the prior notification requirement if, as a result of such acquisition, the foreign investor, together with parties that have a special relationship with that foreign investor, holds or has authority to exercise less than 10% of the total issued shares or voting rights of such corporation, and such foreign investor complies with the following conditions (the "Exemption Conditions"):

- the foreign investor or its closely-related persons (as defined in the Foreign Exchange Act) will not become directors or corporate auditors of such corporation;
- the foreign investor will not make certain proposals (as prescribed in the Foreign Exchange Act) at the general meeting of shareholders, including transfer or discontinuation of the Designated Businesses of such corporation;
- the foreign investor will not access non-public technical information in relation to the Designated Businesses of such corporation, or take certain other actions that may lead to the leak of such non-public technical information (as prescribed in the Foreign Exchange Act);
- the foreign investor will not attend, or not cause any persons designated by it to attend, meetings of such corporation's board of directors, or meetings of committees having authority to make important decisions, in respect of the Core Sector Designated Businesses of such corporation; and
- the foreign investor will not make, or not cause any persons designated by it to make, proposals to such board or committees or their members in writing or electronic form requesting any response or actions by certain deadlines in respect of the Core Sector Designated Businesses of such corporation.

Notwithstanding the above, if a foreign investor falls under a category of disqualified investors designated by the Foreign Exchange Act (including (a) investors who have records of certain sanctions due to violations of the Foreign Exchange Act and (b) certain investors who are state-owned enterprises or other related entities excluding those who are accredited by the Minister of Finance), in no event may such foreign investor be eligible for the exemptions described above. On the other hand, if a foreign investor, excluding the disqualified investors described in the foregoing sentence, falls under a category of certain foreign financial institutions (as prescribed in the Foreign Exchange Act) and complies with the first three conditions included in the Exemption Conditions, such foreign investor may be eligible for the exemptions, even if, as a result of acquisition of shares or voting rights, including authority to exercise, either directly or through instructions, voting rights owned by others, such foreign investor, together with parties that have a special relationship with that foreign investor, holds or has authority to exercise 10% or more of the total issued shares or voting rights of a listed corporation engaged in the Core Sector Designated Businesses.

A subsidiary of ours currently engages in the businesses of software designed for cybersecurity business and such businesses fall into the category of the Core Sector Designated Businesses. For reference purposes only, the Minister of Finance publishes, and may update from time to time, a list that classifies listed corporations into the following categories: (i) corporations engaged only in businesses other than the Designated Businesses; (ii) corporations engaged in the Designated Businesses other than the Core Sector Designated Businesses; and (iii) corporations engaged in the Core Sector Designated Businesses. According to the list published by the Minister of Finance as of July 10, 2020, we are classified within category (iii) above.

In addition, if a foreign investor intends to (i) accept authority to exercise proxy voting rights on behalf of another shareholder of a listed corporation engaged in the Designated Businesses, or (ii) obtain consent from another foreign investor holding the voting rights of such corporation to exercise voting rights jointly, or (iii) consent to a proposal at the general meeting of shareholders of such corporation, in each case, that constitutes an inward direct investment as described above, prior notification of the relevant inward direct investment must be filed with the Minister of Finance and any other competent Ministers. In such cases, the newly introduced exemptions from the prior notification requirements may not be available, except for cases where a foreign investor obtains consent from another foreign investor holding the voting rights jointly in respect of matters other than certain matters controlling or having a material influence on the management of such corporation (as prescribed in the Foreign Exchange Act), including election or removal of directors or transfer of business.

If such prior notification is filed, the proposed inward direct investment may not be consummated until after 30 days have passed from the date of filing, although this screening period may be shortened to two weeks unless the Minister of Finance and any other competent Ministers deem it necessary to review the proposed inward direct investment. The Ministers may extend the screening period up to five months if they deem it necessary to review the proposed inward direct investment and may recommend any modification or prohibition of the proposed inward direct investment and, if the foreign investor does not accept such recommendation, the Ministers may order the modification or prohibition of such inward direct investment. In addition, if a foreign investor (i) consummates such inward direct investment without filing the prior notification described above, (ii) makes false statements in the prior notification described above or (iv) does not follow the recommendation or order issued by the Ministers to modify or prohibit such inward direct investment, the Ministers may order such foreign investor to dispose of all or part of the shares acquired or take other necessary measures.

If a foreign investor who consummated an inward direct investment without filing the prior notification due to the exemptions from such prior notification requirements as described above does not comply with any Exemption Conditions, the Ministers may recommend to take necessary measures and, if the foreign investor does not accept such recommendation, the Ministers may order to take such measures. If such foreign investor does not follow the order issued by the Ministers to take such measures, the Ministers may order such foreign investor to dispose of all or part of the shares acquired or take other necessary measures.

Post Facto Reporting Requirements

A foreign investor who consummates an inward direct investment as described above through an acquisition of shares or voting rights, including authority to exercise, either directly or through instructions, voting rights owned by others, of a listed corporation engaged in the Designated Businesses, including us (as of the date of this annual report), but is not subject to the prior notification requirements described above due to the exemptions from such prior notification requirements, in general, must file a report of the relevant inward direct investment with the Minister of Finance and any other competent Ministers within 45 days of the date when, as a result of such acquisition, the foreign investor (excluding, in the cases of (i) and (ii) below, a foreign investor who falls under a category of certain foreign financial institutions (as prescribed in the Foreign Exchange Act)), together with parties that have a special relationship with that foreign investor, holds or has authority to exercise (i) 1% or more but less than 3% of the total issued shares or voting rights, for the first time, or (iii) 10% or more of the total issued shares or voting rights.

Acquisition of ADSs and Deposit and Withdrawal under American Depositary Facility

In respect of the acquisition of ADSs upon the deposit of shares with Mizuho Bank, in its capacity as custodian and agent for the depositary, in Tokyo, or otherwise, or the withdrawal of the underlying shares upon the surrender of the ADR, in each case by a foreign investor, where such acquisition of ADSs or withdrawal of the underlying shares constitutes an inward direct investment, in general, a prior notification will be required unless the exemption is available, as noted above, and if such prior notification is not required due to the exemption, a report will be required, as noted above.

10.E. Taxation

Japanese Taxation

The following is a general summary of major Japanese tax consequences (limited to national tax) to holders of shares of our common stock or ADSs representing shares of our common stock who are non-residents of Japan or non-Japanese corporations without a permanent establishment in Japan, which we refer to as "non-resident holders" in this section. The statements regarding Japanese tax laws set forth below are based on the laws and treaties in force and as interpreted by the Japanese tax authorities as at the date of this Annual Report and are subject to changes in the applicable Japanese laws or tax treaties, conventions or agreements, or interpretations thereof, occurring after that date. This summary is not exhaustive of all possible tax considerations that may apply to a particular investor, and potential investors are advised to satisfy themselves as to the overall tax consequences of the acquisition, ownership and disposition of shares of our common stock or ADSs, including specifically the tax consequences under Japanese law, the laws of the jurisdiction of which they are resident, and any tax treaty, convention or agreement between Japan and their country of residence, by consulting their own tax advisers.

For the purpose of Japanese tax law and the tax treaty between the United States and Japan, a U.S. holder of ADSs will generally be treated as the owner of the shares underlying the ADSs evidenced by the ADRs.

Generally, a non-resident holder of shares of our common stock or ADSs is subject to Japanese income tax collected by way of withholding on dividends paid by us, and such tax will be withheld prior to payment of dividends. Stock splits are, in general, not a taxable event.

In the absence of any applicable tax treaty, convention or agreement reducing the maximum rate of Japanese withholding tax or allowing exemption from Japanese withholding tax, the rate of Japanese withholding tax applicable to dividends paid by Japanese corporations on their shares of stock to non-resident holders is generally 20.42% under Japanese tax law. However, with respect to dividends paid on listed shares issued by a Japanese corporation (such as shares of our common stock or ADSs) to non-resident holders, other than any individual

shareholder who holds 3% or more of the total number of shares issued by the relevant Japanese corporation, the aforementioned 20.42% withholding tax rate is reduced to 15.315% for dividends due and payable on or before December 31, 2037. Due to the imposition of a special additional withholding tax (2.1% of the original withholding tax amount) to secure funds for reconstruction from the Great East Japan Earthquake, the original withholding tax rate of 15% and 20%, as applicable, has been effectively increased, respectively, to 15.315% and 20.42%, during the period beginning on January 1, 2013 and ending on December 31, 2037.

Under the income tax treaty between the United States and Japan, the maximum rate of Japanese withholding tax which may be imposed on dividends paid to a qualified United States resident eligible to enjoy treaty benefits that is either a corporation owning, directly or indirectly, less than 10% of the voting stock of a Japanese corporation or an individual is generally reduced to 10% of the gross amount actually distributed, except where such United States resident conducts business in Japan through a permanent establishment situated therein and the holding in respect of which the dividends are paid is effectively connected with such permanent establishment. Dividends paid to pension funds which are qualified United States residents eligible to enjoy treaty benefits are exempt from Japanese income taxation by way of withholding or otherwise unless such dividends are derived from the carrying on of a business, directly or indirectly, by such pension funds. Under Japanese tax law, any reduced maximum rate applicable under a tax treaty shall be available when such maximum rate is below the rate otherwise applicable under the Japanese tax law referred to in the preceding paragraph with respect to the dividends to be paid by us on shares of our common stock or ADSs. A non-resident holder of shares of our common stock who is entitled, under any applicable tax treaty, to a reduced rate of Japanese withholding tax, or exemption therefrom, as the case may be, is required to submit an Application Form for Income Tax Convention Regarding Relief from Japanese Income Tax and Special Income Tax for Reconstruction on Dividends (together with any other required forms and documents) in advance, through the withholding agent, to the relevant tax authority before payment of dividends. A standing proxy for a non-resident holder may provide such application service. In addition, a certain simplified special filing procedure is available for non-resident holders to claim treaty benefits of exemption from or reduction of Japanese withholding tax, by submitting a Special Application Form for Income Tax Convention Regarding Relief from Japanese Income Tax and Special Income Tax for Reconstruction on Dividends of Listed Stocks (together with any other required forms and documents). With respect to ADSs, this reduced rate or exemption will be applicable to non-resident holders of ADSs if the depositary or its Agent submits two Application Forms (one before payment of dividends and the other within eight months after the record date concerning such payment of dividends), together with certain other documents. To claim this reduced rate or exemption, non-resident holders of ADSs will be required to file a proof of taxpayer status, residence and beneficial ownership, as applicable, and to provide other information or documents as may be required by the depositary. Non-resident holders who are entitled, under any applicable tax treaty, to a reduced rate of Japanese withholding tax below the rate otherwise applicable under Japanese tax law, or exemption therefrom, as the case may be, but fail to submit the required application in advance may nevertheless be entitled to claim a refund from the relevant Japanese tax authority of withholding taxes withheld in excess of the rate under an applicable tax treaty (if such non-resident holders are entitled to a reduced treaty rate under the applicable tax treaty) or the full amount of tax withheld (if such non-resident holders are entitled to an exemption under the applicable tax treaty), as the case may be, by complying with a certain subsequent filing procedure.

We do not assume any responsibility to ensure withholding at the reduced rate, or exemption therefrom, for non-resident holders who would be so eligible under an applicable tax treaty but where the required procedures as stated above are not followed.

Gains derived from the sale or other disposition of shares of our common stock or ADSs outside Japan by a non-resident holder, who is a portfolio investor, are not, in general, subject to Japanese income tax or corporation tax.

Any deposits or withdrawals of shares of our common stock by a non-resident holder in exchange for ADSs are, in general, not subject to Japanese income or corporation tax.

Japanese inheritance and gift taxes, at progressive rates, may be payable by an individual who has acquired our shares of our common stock or ADSs from an individual, as a legatee, heir or donee, even if none of the acquiring individual, the decedent or the donor is a Japanese resident.

U.S. Taxation

The following sets forth the material United States federal income tax consequences of the ownership of shares and ADSs as of the date hereof. The discussion set forth below is applicable to U.S. holders (as defined below) (i) who are residents of the United States for purposes of the current income tax treaty between Japan and the United States (the "Treaty"), (ii) whose shares or ADSs are, for purposes of the Treaty, neither effectively connected with nor attributable to a permanent establishment in Japan and (iii) who otherwise qualify for the full benefits of the Treaty.

The following summary is not a complete analysis or description of all potential U.S. federal income tax consequences to a particular U.S. holder. It does not address all U.S. federal income tax considerations that may be relevant to all categories of potential purchasers, certain of which (such as banks or other financial institutions, insurance companies, dealers in securities or currencies, tax-exempt entities, non-U.S. persons, persons holding a share or an ADS as part of a "straddle," "hedge," conversion or integrated transaction, partnerships or other pass-through entities for U.S. federal income tax purposes, traders in securities who have elected the mark-to-market method of accounting for their securities, regulated investment companies, real estate investment trusts, holders whose "functional currency" is not the U.S. dollar, holders liable for alternative minimum tax, persons required to accelerate the recognition of any item of gross income with respect to shares or ADSs as a result of such income being recognized on an applicable financial statement and holders of 10% or more of our shares by vote or value) are subject to special tax treatment. This summary does not address the Medicare tax on net investment income or any foreign, state, local or other tax consequences of investments in our shares or ADSs.

This summary addresses only shares or ADSs held as capital assets.

As used herein, a "U.S. holder" is a beneficial owner of shares or ADSs, as the case may be, that is, for U.S. federal income tax purposes:

- an individual citizen or resident of the United States;
- a corporation (or other entity treated as a corporation for U.S. federal income tax purposes) created or organized in or under the laws of the United States or any political subdivision thereof;
- an estate, the income of which is subject to U.S. federal income tax regardless of its source; or
- a trust if it (1) is subject to the primary supervision of a court within the United States and the control of one or more U.S. persons as described in Section 7701(a)(30) of the Code or (2) has a valid election in effect under applicable U.S. Treasury regulations to be treated as a U.S. person.

If a partnership holds shares or ADSs, the tax treatment of a partner will generally depend on the status of the partner and the activities of the partnership. If you are a partner of a partnership holding shares or ADSs, you should consult your tax advisor.

The discussion below is based upon the provisions of the Internal Revenue Code of 1986, as amended (the "Code"), and regulations, rulings and judicial decisions thereunder as of the date hereof, and such authorities may be replaced, revoked or modified so as to result in U.S. federal income tax consequences different from those discussed below. In addition, this summary is based, in part, upon representations made by the depositary to us and assumes that the deposit agreement, and all other related agreements, will be performed in accordance with their terms.

We urge U.S. holders to consult their own tax advisors concerning the U.S. federal, state and local and other tax consequences to them of the purchase, ownership and disposition of shares or ADSs.

ADSs

If a U.S. holder holds ADSs, for U.S. federal income tax purposes, such holder will generally be treated as the owner of the underlying shares that are represented by such ADSs. Accordingly, deposits or withdrawals of shares in exchange for ADSs are not subject to U.S. federal income tax.

Taxation of Dividends

Subject to the discussion under "-U.S. Taxation-Passive Foreign Investment Company Rules" below, the gross amount of any distribution received with respect to our shares or ADSs (including amounts withheld to reflect Japanese withholding taxes) will be taxable as dividends, to the extent paid out of our current or accumulated earnings and profits (as determined for U.S. federal income tax purposes). The amount of distribution of property other than cash will be the fair market value of such property on the date of the distribution. Such cash or non-cash income, including withheld taxes, will be includable in a U.S. holder's gross income as ordinary income on the day actually or constructively received by such U.S. holder in the case of shares, or by the depositary in the case of ADSs. Such dividends received by a U.S. holder will not be eligible for the "dividends-received deduction" allowed to U.S. corporations in respect of dividends received from other U.S. corporations. To the extent that an amount received by a U.S. holder exceeds such holder's allocable share of our current and accumulated earnings and profits, such excess will be applied first to reduce such holder's tax basis in its shares or ADSs, thereby increasing the amount of gain or decreasing the amount of loss recognized on a subsequent disposition of the shares or ADSs. Then, to the extent such distribution exceeds such U.S. holder's tax basis, such excess will be treated as capital gain. However, we do not expect to keep earnings and profits in accordance with U.S. federal income tax principles. Therefore, U.S. holders should expect that a distribution will generally be treated as a dividend.

The amount of the dividend paid in yen will be the U.S. dollar value of the yen payments received. This value will be determined at the spot yen/U.S. dollar rate on the date the dividend is received by the depositary in the case of U.S. holders of ADSs, or by the shareholder in the case of U.S. holders of shares, regardless of whether the dividend payment is in fact converted into U.S. dollars at that time. If the yen received as a dividend are not converted into U.S. dollars on the date of receipt, a U.S. holder will have basis in such yen equal to their dollar value on the date of receipt, and any foreign currency gains or losses resulting from the conversion of the yen will generally be treated as U.S. source ordinary income or loss.

The maximum rate of withholding tax on dividends paid to you pursuant to the Treaty is 10%. As discussed under "—Japanese Taxation" above, if the Japanese statutory rate applicable to you is higher than the maximum Treaty rate, you will be required to properly demonstrate to the Japanese tax authorities your entitlement to the reduced withholding rate under the Treaty. Subject to certain limitations, the Japanese tax withheld may be creditable against the U.S. holder's U.S. federal income tax liability or may be claimed as a deduction from the U.S. holder's federal adjusted gross income provided that the U.S. holder elects to deduct all foreign taxes paid or accrued in the same taxable year. For foreign tax credit limitation purposes, the dividend will be income from sources outside the United States. The limitation on foreign taxes eligible for credit is calculated separately with respect to specific classes of income. For this purpose, dividends we pay will generally constitute "passive category income." Further, in certain circumstances, if a U.S. holder:

- has held shares or ADSs for less than a specified minimum period during which such U.S. holder is not
 protected from the risk of loss; or
- is obligated to make payments related to the dividends,

such U.S. holder will not be allowed a foreign tax credit for foreign taxes imposed on dividends paid on shares or ADSs. The rules governing U.S. foreign tax credits are very complex and U.S. holders should consult their tax advisors regarding the availability of foreign tax credits under their particular circumstances.

With respect to non-corporate U.S. investors, certain dividends received from a qualified foreign corporation may be subject to reduced rates of taxation. A qualified foreign corporation includes a corporation that is eligible for the benefits of a comprehensive income tax treaty with the United States which the U.S. Treasury Department determines to be satisfactory for these purposes and which includes an exchange of information provision. The U.S. Treasury Department has determined that the Treaty meets these requirements. In addition, it is expected that we will be eligible for the benefits of the Treaty. A foreign corporation is also treated as a qualified foreign corporation with respect to dividends paid by that corporation on shares (or ADSs backed by such shares) that are readily tradable on an established securities market in the United States. United States Treasury Department guidance indicates that our ADSs (which are listed on the New York Stock Exchange), but not the shares, are readily tradable on an established securities market in the United States. There can be no assurance that our ADSs will be considered readily tradable on an established securities market in later years. Non-corporate holders who do not meet a minimum holding period requirement during which they are not protected from a risk of loss or that elect to treat the dividend income as "investment income" pursuant to Section 163(d)(4) of the Code will not be eligible for the reduced rates of taxation. In addition, the rate reduction will not apply to dividends if the recipient of a dividend is obligated to make related payments with respect to positions in substantially similar or related property. This disallowance applies even if the minimum holding period has been met. U.S. holders should consult their own tax advisors regarding the application of the foregoing rules to their particular circumstances.

Taxation of Capital Gains

Upon a sale or other disposition of shares or ADSs, a U.S. holder will recognize gain or loss in an amount equal to the difference between the U.S. dollar value of the amount realized and the U.S. holder's tax basis, determined in U.S. dollars, in such shares or ADSs. Subject to the discussion under "—U.S. Taxation—Passive Foreign Investment Company Rules" below, such gain or loss will be capital gain or loss and will be long-term capital gain or loss if the U.S. holder's holding period for such shares or ADSs exceeds one year. A U.S. holder's tax basis in its shares or ADSs will generally be the cost to the holder of such shares or ADSs. Any such gain or loss realized by a U.S. holder upon disposal of the shares or ADSs will generally be income or loss from sources within the United States for foreign tax credit limitation purposes. The deductibility of capital losses is subject to limitations.

Passive Foreign Investment Company Rules

Based on our past and projected composition of income and assets and the valuation of our assets, including goodwill, we do not believe that we were a passive foreign investment company ("PFIC") for our most recent taxable year and do not expect to become one in the current taxable year or the foreseeable future, although there can be no assurance in this regard. However, PFIC status is a factual determination that is made annually. Accordingly, it is possible that we may become a PFIC in the current or any future taxable year due to changes in the composition of our income or assets or the valuation of our assets. In addition, this determination is based in part upon certain proposed U.S. Treasury regulations that are not yet in effect (the "Proposed Regulations") and are subject to change in the future. The Proposed Regulations and other administrative pronouncements from the Internal Revenue Service (the "IRS") provide special rules for determining the character of income and assets derived in the banking business for purposes of the PFIC rules. Although we believe we have adopted a reasonable interpretation of the Proposed Regulations and administrative pronouncements, there can be no assurance that the IRS will follow the same interpretation.

In general, a foreign corporation is considered a PFIC for any taxable year if either:

- at least 75% of its gross income is passive income; or
- at least 50% of the value of its assets is attributable to assets that produce or are held for the production of passive income.

The 50% of value test is based on the average of the value of our assets for each quarter during the taxable year. If we own at least 25% by value of another company's stock, we will be treated, for purposes of the PFIC rules, as owning the proportionate share of the assets and receiving our proportionate share of the income of that company.

If we are a PFIC for any taxable year during which a U.S. holder holds shares or ADSs, the U.S. holder will be subject to special tax rules with respect to any "excess distribution" that the U.S. holder receives and any gain the U.S. holder realizes from the sale or other disposition (including a pledge) of shares or ADSs. Additionally, non-corporate U.S. holders will not be eligible for reduced rates of taxation on any dividends received from us if we are a PFIC in the taxable year in which such dividends are paid or in the preceding taxable year.

These special tax rules generally will apply even if we cease to be a PFIC in future years. Distributions U.S. holders receive in a taxable year that are greater than 125% of the average annual distributions they received during the shorter of the three preceding taxable years or their holding period for shares or ADSs will be treated as excess distributions. Under these special tax rules:

- the excess distribution or gain will be allocated ratably over the U.S. holder's holding period for shares or ADSs;
- the amount allocated to the current taxable year, and any taxable year prior to the first taxable year in which we were a PFIC, will be treated as ordinary income; and
- the amount allocated to each other year will be subject to tax at the highest tax rate in effect for that year for individuals or corporations, as applicable, and the interest charge generally applicable to underpayments of tax will be imposed on the resulting tax attributable to each such year.

Alternatively, a U.S. holder could make a mark-to-market election provided that shares or ADSs are regularly traded on a qualified exchange. Under current law, the mark-to-market election may be available to U.S. holders of ADSs because the ADSs are listed on the New York Stock Exchange which constitutes a qualified exchange, although there can be no assurance that the ADSs will be "regularly traded" for purposes of the mark-to-market election. Under current law, the mark-to-market election may be available to U.S. holders of shares because the shares are listed on the Tokyo Stock Exchange, which constitutes a qualified exchange, although there can be no assurance that the shares will be "regularly traded" for purposes of the mark-to-market election. U.S. holders of the shares will be "regularly traded" for purposes of the mark-to-market election. U.S. holders should consult their own tax advisors regarding the potential availability and consequences of a mark-to-market election. In addition, a U.S. holder of shares or ADSs in a PFIC can sometimes avoid the rules described above by electing to treat the company as a "qualified electing fund" under Section 1295 of the Code. This option is not available to U.S. holders of shares or ADSs because we do not intend to comply with the requirements necessary to permit U.S. holders to make this election.

If a U.S. holder holds shares or ADSs in any year in which we are classified as a PFIC, such holder may be required to file IRS Form 8621.

U.S. holders should consult their own tax advisors concerning the determination of our PFIC status and the U.S. federal income tax consequences of holding shares or ADSs if we are considered a PFIC in any taxable year.

Information Reporting and Backup Withholding

In general, information reporting requirements will apply to dividends in respect of the shares or ADSs or the proceeds from the sale, exchange or other disposition of the shares or ADSs paid within the United States, and, in some cases, outside of the United States, to you, unless you are an exempt recipient. In addition, backup withholding tax may apply to those amounts if you fail to provide an accurate taxpayer identification number or fail either to report interest and dividends required to be shown on your U.S. federal income tax returns or to

make certain certifications. The amount of any backup withholding from a payment to you will be allowed as a refund or credit against your U.S. federal income tax liability, provided you furnish the required information to the IRS.

Certain U.S. holders are required to report information with respect to their investment in shares or ADSs not held in an account maintained by certain financial institutions to the IRS. Investors who fail to report required information by attaching a complete IRS Form 8938, Statement of Specified Foreign Financial Assets, on their tax return for each year in which they hold shares or ADSs could become subject to substantial penalties. Potential investors are urged to consult with their own tax advisors regarding the possible implications of these rules on their investment in shares or ADSs.

10.F. Dividends and Paying Agents

Not applicable.

10.G. Statement by Experts

Not applicable.

10.H. Documents on Display

We file annual reports on Form 20-F with, and furnish periodic reports on Form 6-K to, the U.S. Securities and Exchange Commission via the Electronic Data Gathering, Analysis, and Retrieval system. These reports, including this annual report on Form 20-F and the exhibits thereto, and other information can be inspected on the Commission's website (https://www.sec.gov).

10.I. Subsidiary Information

Not applicable.

ITEM 11. QUANTITATIVE AND QUALITATIVE DISCLOSURES ABOUT CREDIT, MARKET AND OTHER RISK

Amid the growing diversity and complexity of banking operations, financial institutions are exposed to various risks, including credit, market, operations, information technology, legal, settlement and other risks. We recognize the conducting of operations tailored to the risks and managing such risks as a key issue relating to overall management. In order to implement our business strategy while maintaining our financial stability, we maintain comprehensive risk management and control measures. Mizuho Financial Group maintains basic policies for risk management established by our Board of Directors that are applicable to the entire Mizuho group. These policies clearly define the kinds of risks to be managed, set forth the organizational structure and provide for the human resources training necessary for appropriate levels of risk management. The policies also provide for audits to measure the effectiveness and suitability of the risk management structure. In line with these basic policies, we maintain various measures to strengthen and enhance the sophistication of our risk management system.

All yen figures and percentages in this item are truncated. Accordingly, the total of each column of figures may not be equal to the total of the individual items.

Overview of Risk Management

Risk Management Structure

Each of our subsidiaries adopts appropriate risk management measures for its business based on the size and nature of its risk exposures, while Mizuho Financial Group controls risk management for the Mizuho group as a whole. At Mizuho Financial Group, the Risk Management Committee, which is one of the Business Policy Committees of Mizuho Financial Group and chaired by the Group Chief Risk Officer, provides integrated monitoring and management of the overall risk for the Mizuho group. The Group Chief Risk Officer reports the risk management situation to the Board of Directors, the Risk Committee and the Executive Management Committee, etc., on a regular basis and as needed. Mizuho Financial Group regularly receives reports and applications concerning the risk management situation from our principal banking subsidiaries and other core group companies each maintain their own systems for managing various types of risk, receiving reports on the status of risk at their respective subsidiaries, and gives them appropriate instructions concerning risk management as necessary.

Basic Approach

We classify the risks arising from the group's businesses into different types of risk such as credit risk, market risk, liquidity risk and operational risk according to their risk factors, and manage each type of risk depending on its characteristics. Furthermore, each group entity manages such risks according to the characteristics of its business operations (i.e., management of risks associated with settlement and trust businesses, etc.). In addition to managing each type of risk individually, we have established a comprehensive risk management structure to identify and evaluate overall risk and to keep risk within limits that are managerially acceptable. In line with the basic policies relating to overall risk management laid down by Mizuho Financial Group, companies within the Mizuho group identify risk broadly and take a proactive and sophisticated approach to risk management.

Risk Capital Allocation

We endeavor to obtain a clear grasp of the group's risk exposure and have implemented measures to control such risks within the group's financial base in accordance with the risk capital allocation framework. More specifically, we allocate risk capital to our principal banking subsidiaries, including their respective subsidiaries, and other core group companies to control risk within the limits set for each company. We also control risk

within managerially acceptable limits by working to ensure that the overall risk we hold on a consolidated basis does not exceed our financial strength. To ensure the ongoing financial soundness of Mizuho Financial Group, our principal banking subsidiaries and other core group companies, we regularly monitor the manner in which risk capital is being used in order to obtain a proper grasp of the risk profile within this framework. Reports are also submitted to the Board of Directors and other committees of each company. Risk capital is allocated to Mizuho Bank, Mizuho Trust & Banking, Mizuho Securities and Mizuho Americas by risk category, and is further allocated within their respective business units based on established frameworks.

Stress Testing

For the purpose of verifying the appropriateness of the Mizuho group's risk appetite and the adequacy of its business plans, we carry out stress testing on our entire portfolio by measuring and assessing the impacts on our capital ratio and financial performance of the stress events assumed in the scenarios set by the group. Stress testing is carried out to confirm that the required capital ratio and financial performance can be secured on the occurrence of any of the assumed stress events. When our capital ratio or financial performance falls below the required level, we will consider and carry out a revision of our risk appetite and business plans. We also calculate the impacts of assumed stress events on risk volumes, including interest rate risk related to our banking book that is not covered by regulatory capital, to confirm whether the risk volumes balance with the group's capital adequacy. Risk scenarios are set considering the current and projected economic conditions, as well as vulnerabilities in the group's business and financial structure. Moreover, we have established a robust risk management framework under which stress testing is respectively carried out for each risk category, including market risk. Through such stress testing, we deepen our understanding of the distinctive features of our businesses and portfolios, and proactively determine action to be taken if a stress event happens. In this way, we are committed to enhancing our risk management capabilities on a continued basis.

Credit Risk Management

Basic Approach

We define credit risk as the Mizuho group's exposure to the risk of losses that may be incurred due to a decline in, or total loss of, the value of assets (including off-balance-sheet instruments), as a result of deterioration in obligors' financial position. Mizuho Financial Group manages credit risk for the group as a whole. Specifically, Mizuho Financial Group establishes the group's fundamental credit risk policy to manage major group companies, and monitors and manages the credit risks of the group as a whole.

Credit Risk Management Structure

Our Board of Directors determines the Mizuho group's basic matters pertaining to credit risk management. In addition, the Risk Management Committee broadly discusses and coordinates matters relating to basic policies and operations in connection with credit risk management and matters relating to credit risk monitoring for the Mizuho group. Under the control of the Group Chief Risk Officer of Mizuho Financial Group, the Credit Risk Management Department and the Risk Management Department jointly monitor, analyze and submit suggestions concerning credit risk and formulate and execute plans in connection with basic matters pertaining to credit risk management.

Our principal banking subsidiaries and other core group companies manage their credit risk according to the scale and nature of their exposures in line with basic policies set forth by Mizuho Financial Group. The Board of Directors of each company determines key matters pertaining to credit risk management.

The Balance Sheet & Risk Management Committee and the Credit Committee, each of which is a Business Policy Committee of our principal banking subsidiaries, are responsible for discussing and coordinating overall management of their individual credit portfolios and transaction policies towards obligors. The respective Chief Risk Officers of our principal banking subsidiaries are responsible for matters relating to planning and implementing credit risk management. The credit risk management departments of our principal banking subsidiaries are in charge of planning and administering credit risk management and conducting credit risk measuring and monitoring. Such departments regularly present reports regarding their risk management situation to Mizuho Financial Group. The credit departments of our principal banking subsidiaries determine policies and approve/disapprove individual transactions in terms of credit review, credit management and collection from obligors in accordance with the lines of authority set forth respectively by our principal banking subsidiaries. In addition, our principal banking subsidiaries have established internal audit groups that are independent of the business departments in order to ensure appropriate credit risk management.

Method of Credit Risk Management

We have adopted two different but mutually complementary approaches to credit risk management. The first approach is "individual credit management," in which we manage the process for each individual transaction and individual obligor from execution until collection, based on our assessment of the credit quality of the obligor. Through this process, we curb losses in the case of a credit event. The second is "credit portfolio management," in which we utilize statistical methods to assess the potential for losses related to credit risk. Through this process, we identify credit risks and respond appropriately.

Individual Credit Management

Credit Codes

The basic code of conduct for all of our officers and employees engaged in the credit business is set forth in our credit code. Seeking to fulfill the bank's mission and social responsibilities, our basic policy for credit business is determined in light of fundamental principles focusing on public welfare, safety, growth and profitability.

Internal Rating System

One of the most important elements of the risk management infrastructure of our principal banking subsidiaries is the use of an internal rating system that consists of credit ratings and pool allocations. Credit ratings consist of obligor ratings which represent the level of credit risk of the obligor, and transaction ratings which represent the possibility of ultimately incurring losses related to each individual claim by taking into consideration the nature of any collateral or guarantee and the seniority of the claim. In principle, obligor ratings apply to all obligors and are subject to regular reviews at least once a year to reflect promptly the fiscal period end financial results of the obligors, as well as special reviews as required whenever an obligor's credit standing changes. This enables our principal banking subsidiaries to monitor both individual obligors and the status of the overall portfolio in a timely fashion. Because we consider obligor ratings to be an initial phase of the self-assessment process regarding the quality of our loans and off-balance-sheet instruments, such obligor ratings are closely linked to the obligor classifications and are an integral part of the process for determining the provision for credit losses on loans and charge-offs in our self-assessment of loans and off-balance-sheet instruments.

To assign obligor ratings, we have a quantitative evaluation system (rating model) in place to enable proper assessment of an obligor's credit standing. The system gives a quantitative rating to an obligor based on obligor-specific characteristics such as type of business (corporation or individual) and geography (in Japan or outside Japan). We categorize our rating models for companies in Japan into those for large companies and those for small and medium-sized companies. The former consist of 13 models according to industry-specific factors, while the latter consist of three models. For companies outside Japan, we utilize nine models.

These were developed by the Credit Risk Management Department based on a statistical methodology and approved by the Chief Risk Officer.

Pool allocations are applied to small claims that are less than a specified amount by pooling obligors and claims with similar risk characteristics and assessing and managing the risk for each such pool. Our principal banking subsidiaries efficiently manage credit risk and credit screening by dispersing a sufficient number of small claims within each pool. Our principal banking subsidiaries generally review the appropriateness and effectiveness of our approach to obligor ratings and pool allocations once a year in accordance with predetermined procedures, which is audited by the Internal Audit Group.

Mizuho Financial Group defines a Restructured Loan as a loan extended to a Watch Obligor when the following conditions are met: an obligor is experiencing financial difficulties; and lending conditions were amended favorably to the obligor such as allowing interest rate reduction, postponement of principal repayment/ interest payment, debt forgiveness, etc.

An overdue loan is defined as a loan for a Watch Obligor of which the loan principal or interest is overdue for three months or more following the contractual payment date.

Self-assessment, Provision for Credit Losses on Loans and Off-Balance-Sheet Instruments and Charge-Offs

We conduct self-assessment of assets to ascertain the status of assets both as an integral part of credit risk management and in preparation for appropriate accounting treatment, including provision for credit losses on loans and off-balance-sheet instruments and charge-offs. During the process of self-assessment, obligors are categorized into certain groups taking into consideration their financial condition and their ability to make payments, and credit ratings are assigned to all obligors, in principle, to reflect the extent of their credit risks. The related assets are then categorized into certain classes based on the risk of impairment. This process allows us to identify and control the actual quality of assets and determine the appropriate accounting treatment, including provision for credit losses on loans and off-balance-sheet instruments and charge-offs. Specifically, the credit risk management department of each of our principal subsidiaries is responsible for the overall control of the self-assessment of assets of the respective banking subsidiaries, cooperating with the administrative departments specified for each type of asset, including loan portfolios and securities, in executing and managing self-assessments. In our assessment of the probability of obligor bankruptcy, we deem an obligor that is rated as being insolvent or lower as being bankrupt.

Credit Review

Prevention of new nonaccrual loans through routine credit management is important in maintaining the quality of our overall loan assets. Credit review involves analysis and screening of each potential transaction within the relevant business department. In case the screening exceeds the authority of the department, the credit department in charge at headquarters carries out the review. We have specialist departments for different industries, business sizes and regions, carries out timely and specialized examinations based on the characteristics of the obligor and its market, and provides appropriate advice to the business department. In addition, in the case of obligors with low credit ratings and high downside risks, the business department and credit department jointly clarify their credit policy and in appropriate cases assist the obligors at an early stage in working towards credit soundness.

Credit Portfolio Management

Risk Measurement

We use statistical methodologies that involve a risk measurement system (enterprise value corporate valuation model, holding period of one year) to manage the possibility of losses by measuring the expected average loss for a one-year risk horizon ("Expected Loss") and the maximum loss within a certain confidence interval ("credit VAR"). The difference between Expected Loss and credit VAR is measured as the credit risk amount ("Unexpected Loss"). The risk measurement system covers the following account items reported by each

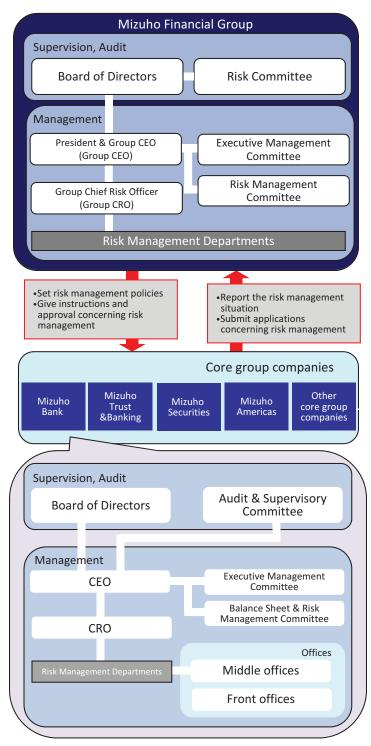
Mizuho Financial Group company: credit transactions including loans and discounts; securities; obligor's liabilities for acceptances and guarantees; deposits and foreign exchange; derivatives including swaps and options; off-balance-sheet items including commitments; and other assets involving credit risk.

In establishing transaction spread guidelines for credit transactions, we aim to ensure an appropriate return from the transaction in light of the level of risk by utilizing credit cost data as a reference. Also, we monitor our credit portfolio from various perspectives and set guidelines noted below so that losses incurred through a hypothetical realization of the full credit VAR would be within the amount of risk capital and loan loss reserves.

Risk Control Methods

Our principal banking subsidiaries have established guidelines to manage "credit concentration risk," which stems from granting excessive credit to certain corporate groups. Our principal banking subsidiaries also set the credit limit based on verification of status of capital adequacy. In cases where the limit is exceeded, our principal banking subsidiaries will formulate a handling policy and/or action plan. In addition to the above, our principal banking subsidiaries monitor total credit exposure, credit exposure per rating, credit concentration per corporate group, geographic area and business sector to make a periodical report to the Balance Sheet & Risk Management Committee and the Credit Committee.

The following diagram shows our risk management structure:



Market Risk Management

Basic Approach

We define market risk as the risk of losses incurred by the group due to fluctuations in interest rates, stock prices, foreign exchange rates, etc. Market risk includes market liquidity risk; i.e., the risk that we will suffer a loss due to market disruptions or other disorders that prevent us from conducting transactions in the market or require us to pay significantly higher prices than normal to conduct transactions. Mizuho Financial Group manages market risk for the Mizuho group as a whole. Specifically, Mizuho Financial Group establishes the fundamental risk management policy for the entire group, manages the market risk of our principal banking subsidiaries and other core group companies and monitors how the group's market risk is being managed as a whole.

Market Risk Management Structure

Our Board of Directors determines basic matters pertaining to market risk management policies. The Risk Management Committee of Mizuho Financial Group broadly discusses and coordinates matters relating to basic policies in connection with market risk management, market risk operations and market risk monitoring. The Chief Risk Officer of Mizuho Financial Group is responsible for matters relating to market risk management planning and operations.

The Risk Management Department of Mizuho Financial Group is responsible for monitoring market risk, reporting and analyzing, making proposals, setting limits and guidelines, and formulating and implementing plans relating to market risk management.

The Risk Management Department submits reports regarding status of market risk to the President and Group CEO on a daily basis and to the Board of Directors on a regular basis. For the purpose of managing the market risk of our principal banking subsidiaries and other core group companies, the Department regularly receives reports from each of them to properly identify and manage their market risk. These subsidiaries and core group companies, which account for most of the Mizuho group's exposure to market risk, establish their basic policies based on ours, and their Boards of Directors determine important matters relating to market risk management.

Market Risk Management Method

To manage market risk, we set limits that correspond to risk capital allocations according to the risk profile of each of our principal banking subsidiaries and other core group companies and thereby prevent the overall market risk we hold from exceeding our financial strength represented by capital, etc. The amount of risk capital allocated to market risk corresponds to value-at-risk (the "VAR") and additional costs that may arise in order to close relevant positions.

Setting Limits

When the said limits are set, various factors are taken into account, including business strategies, historical limit usage ratios, risk-bearing capacity (profits, equity capital and risk management framework), profit targets and the market liquidity of the products involved. The limits are discussed and coordinated by the Risk Management Committee, discussed further by the Executive Management Committee and then determined by the President & Group CEO. For trading and banking activities, we set limits for VAR and for losses. For banking activities, we set position limits based on interest rate sensitivity (10 BPV) as needed. An excess over any of these limits is immediately reported and addressed according to a pre-determined procedure.

Monitoring

To provide a system of mutual checks and balances in market operations, we have established middle offices specializing in risk management that are independent of front offices which engage in market transactions

and of back offices which are responsible for book entries and settlements. When VAR is not adequate to control risk, the middle offices manage risk using additional risk indices, carry out stress testing and set stop loss limits as needed. We monitor market liquidity risk for individual financial products in the market while taking turnover and other factors into consideration.

Value-at-Risk

We use the VAR method, supplemented with stress testing, as our principal tool to measure market risk. The VAR method measures the maximum possible loss that could be incurred due to market movements within a certain time period (or holding period) and degree of probability (or confidence interval).

Trading Activities

VAR related to our trading activities is based on the following:

- historical simulation method;
- confidence interval: one-tailed 99.0%;
- holding period of one day; and
- historical observation period of three years.

The following tables show the VAR related to our trading activities by risk category for the fiscal years ended March 31, 2019, 2020 and 2021 and as of March 31, 2019, 2020 and 2021:

	Fiscal year ended March 31, 2019					As of		
Risk category	Daily	average	Ma	ximum	Mir	nimum		31, 2019
	(in billions of yen)				yen)			
Interest rate	¥	2.0	¥	2.9	¥	1.3	¥	2.0
Foreign exchange		0.8		2.8		0.1		0.3
Equities		0.6		7.7		0.2		0.5
Commodities		0.0		0.0		0.0		0.0
Total	¥	3.4	¥	9.2	¥	2.4	¥	2.6

	Fiscal year ended March 31, 2020					As of		
Risk category	Daily average		Maximum		num Minimum		March 31, 2020	
				(in billio	ns of	yen)		
Interest rate	¥	2.7	¥	7.2	¥	1.3	¥	6.7
Foreign exchange		0.4		1.1		0.1		0.8
Equities		0.6		4.5		0.2		1.7
Commodities		0.0		0.0		0.0		0.0
Total	¥	3.8	¥	11.8	¥	2.3	¥	8.3

	Fiscal year ended March 31, 2021						As of	
Risk category	Daily average		Maximum		Minimum		March 31, 2021	
				(in billio	ns of	yen)		
Interest rate	¥	4.3	¥	8.6	¥	1.7	¥	2.6
Foreign exchange		0.7		1.3		0.3		0.4
Equities		1.1		6.6		0.1		0.7
Commodities		0.0		0.0		0.0		0.0
Total	¥	5.4	¥	9.1	¥	2.4	¥	2.7



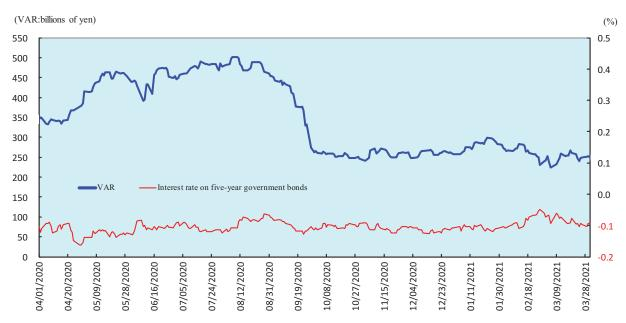
The following graph shows VAR figures of our trading activities for the fiscal year ended March 31, 2021:

The following table shows VAR figures of our trading activities for the fiscal years indicated:

	Fiscal years ended March 31			rch 31,
	2019	2020	2021	Change
		(in billio	ns of yer	ı)
As of fiscal year end	¥2.6	¥ 8.3	¥2.7	¥(5.5)
Maximum	9.2	11.8	9.1	(2.7)
Minimum	2.4	2.3	2.4	0.1
Average	3.4	3.8	5.4	1.6

Non-trading Activities

The VAR related to our banking activities is based on the same conditions as those of trading activities, but the holding period is one month. In addition, as for risk management of banking activities, it is important to properly measure interest rate risk so that we calculate interest risk using appropriate methods such as recognizing demand deposits as "core deposits."



The following graph shows the VAR related to our banking activities excluding our cross-shareholdings portfolio for the year ended March 31, 2021:

The following table shows the VAR figures relating to our banking activities for the fiscal years indicated:

	Fiscal years ended March 31,				
	2019	2020	2021	Change	
		(in billio	ns of yen)		
As of fiscal year end	¥194.4	¥361.4	¥249.4	¥(111.9)	
Maximum	298.5	361.4	501.7	140.3	
Minimum	194.4	167.9	224.0	56.0	
Average	255.5	215.7	346.5	130.7	

VAR is a commonly used market risk management technique. However, VAR models have the following shortcomings:

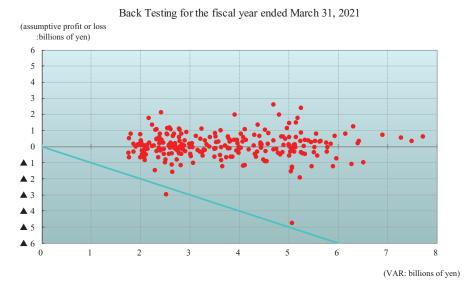
- By its nature as a statistical approach, VAR estimates possible losses over a certain period at a particular confidence level using past market movement data. Past market movement, however, is not necessarily a good indicator of future events, particularly potential future events that are extreme in nature.
- VAR may underestimate the probability of extreme market movements.
- The use of a 99.0% confidence level does not take account of, nor makes any statement about, any losses that might occur beyond this confidence level.
- VAR does not capture all complex effects of various risk factors on the value of positions and portfolios and could underestimate potential losses.

Cross-shareholdings Portfolio Management Activities

We take the market risk management approach with use of VAR and risk indices for cross-shareholdings portfolio management activities to properly manage stock price risk. Specifically, we monitor VAR measurements and the state of risk capital on a daily basis. Moreover, in order to control stock price risk, we are working on the reduction in cross-shareholdings through careful negotiations with counterparties.

Back Testing

In order to evaluate the effectiveness of market risk measurements calculated using the VAR method, we carry out regular back tests to compare VAR with assumptive profits and losses. Assumptive profits and losses accounts for general market risk. The graph below shows daily VAR of trading activities for the fiscal year ended March 31, 2021 and the corresponding paired distribution of profits and losses. We had one case where losses exceeded VAR during the period. In addition, we conduct evaluations of the assumptions related to the VAR models. Based on the number of times losses exceeded VAR through back testing and the results of the evaluation of the model assumptions, we will make adjustments to the models as appropriate. Changes to fundamental portions of the VAR models are subject to the approval of our Group Chief Risk Officer.



Note: We conduct our back testing and assess the number of cases where losses exceed VAR based on a 250 business day year. The expected average number of instances where one-day trading losses exceeded VAR at the 99% confidence level is 2.5.

Stress Testing

Because the VAR method is based on statistical assumptions, we conduct stress testing to simulate the levels of losses that could be incurred in cases where the market moves suddenly to levels that exceed these assumptions. The stress testing methods we use include the calculation of losses under scenarios in which stresses are applied to interest rate risk and stock price risk based on current and projected economic conditions, historical market events, etc.

Liquidity Risk Management

Basic Approach

We define liquidity risk as the risk of losses arising from funding difficulties due to a deterioration in our financial position that makes it difficult for us to raise necessary funds or that forces us to raise funds at significantly higher interest rates than usual. Mizuho Financial Group manages liquidity risk for the Mizuho group as a whole. Specifically, Mizuho Financial Group establishes the fundamental liquidity risk management policy for the entire group, manages the liquidity risk of our principal banking subsidiaries and other core group companies and monitors how the group's liquidity risk is being managed as a whole.

Liquidity Risk Management Structure

Our Board of Directors determines basic matters pertaining to liquidity risk management policies. The Risk Management Committee of Mizuho Financial Group broadly discusses and coordinates matters relating to basic policies in connection with liquidity risk management, operations, monitoring and proposes responses to emergencies such as sudden market changes. The Group Chief Risk Officer of Mizuho Financial Group is responsible for matters relating to liquidity risk management planning and operations. The Risk Management Department of Mizuho Financial Group is responsible for monitoring liquidity risk, reporting and analyzing making proposals, and formulating and implementing plans relating to liquidity risk management. In addition, the Group Chief Financial Officer of Mizuho Financial Group is additionally responsible for matters relating to planning and running cash flow management operations, and the Financial Planning Department is responsible for monitoring and adjusting cash flow management situation and for planning and implementing cash flow management to maintain appropriate funding liquidity. Reports on the liquidity risk management are submitted to the Risk Management Committee and the Balance Sheet Management Committee (each of which is a Business Policy Committee), the Executive Management Committee and the President & Group CEO on a regular basis.

Our principal banking subsidiaries and other core group companies also establish their basic policies on liquidity risk management to properly identify and manage liquidity risk.

Liquidity Risk Management Method

We manage liquidity risk with the use of "Liquidity Risk Management Indicators" and "Liquidity Categorization." The former is determined for the purpose of managing limits on funds raised in the market considering our fund raising capabilities, and the latter is determined based on our funding conditions. We also carry out liquidity stress testing to verify the sufficiency of liquidity reserve assets and the effectiveness of countermeasures against a possible outflow of funds during a stress event. The results of stress testing are used for cash flow management operations.

Liquidity Risk Management Indicators

Limits on funds raised in the market are set based on a number of time horizons taking into account characteristics and strategies of each of our principal banking subsidiaries and other core group companies. Such limits are discussed and coordinated by the Risk Management Committee, discussed further by the Executive Management Committee and determined by the President & Group CEO. An excess over any of these limits is immediately reported and addressed according to a pre-determined procedure.

Liquidity Categorization

We have established a group-wide framework of liquidity risk stages such as "Normal," "Anxious" and "Crisis," which reflects funding conditions. In addition, we set Early Warning Indicators ("EWIs") and monitor on a daily basis to manage funding conditions. As EWIs, we select stock prices, credit ratings, amount of liquidity reserve assets such as Japanese government bonds, our funding situations and others.

Liquidity Stress Testing

We carry out stress testing regularly based on market-wide factors, idiosyncratic factors of the group and a combination of both types of factors to verify the sufficiency of liquidity reserve assets and the effectiveness of our liquidity contingency funding plans. Furthermore, we utilize stress testing for evaluating the appropriateness of our annual funding plan.

Operational Risk Management

Basic Approach

We define operational risk as the risk of loss that we may incur resulting from inadequate or failed internal processes, people and systems or from external events. We control operational risk management for the Mizuho group as a whole. Considering that operational risk includes information technology risk, operations risk, legal risk, human resources risk, tangible asset risk, regulatory change risk and reputational risk, we have separately determined the fundamental risk management policies for these different types of risk. We manage the operational risk associated with our principal banking subsidiaries and other core group companies while monitoring the state of group-wide operational risk.

Operational Risk Management Structure

Our Board of Directors determines basic matters pertaining to operational risk management policies. The Risk Management Committee of Mizuho Financial Group broadly discusses and coordinates matters relating to basic policies in connection with operational risk management, operational risk operations and operational risk monitoring. The Group Chief Risk Officer of Mizuho Financial Group is responsible for matters relating to operational risk management planning and operations. The Risk Management Department of Mizuho Financial Group is responsible for monitoring market risk, reporting and analyzing making proposals, setting limits and guidelines, and formulating and implementing plans relating to operational risk management.

Our principal banking subsidiaries and core group companies establish their basic policies on operational risk management, and their Boards of Directors determine important matters relating to operational risk management.

Operational Risk Management Method

To manage operational risk, we set common rules for data gathering to develop various databases shared by the group and measure operational risk as operational VAR on a regular basis, taking into account possible future loss events and changes in the business environment and internal management.

We have established and are strengthening management methods and systems to appropriately identify, assess, measure, monitor and control the operational risks that arise from the growing sophistication and diversification of financial operations and developments relating to information technology by utilizing control self-assessments and improving measurement methods.

Definition of Risks and Risk Management Methods

As shown in the table below, we have defined each component of operational risk, and we apply appropriate risk management methods in accordance with the scale and nature of each risk.

	Definition		Principal Risk Management Methods
Information Technology Risk	Information technology risk ("IT risk") refers to the risk that problems (e.g. malfunctions, disruptions, etc.) with the computer systems or improper use of the computers in these systems, which cause disruptions of the services provided to customers, or have significant impact on settlement systems, etc., will result in losses for customers, and the incurrence of losses (tangible or intangible) by our group companies.	•	Identify and evaluate the risk by setting specific standards that need to be complied with and implementing measures tailored based on evaluation results to reduce the risk. Ensure ongoing project management in systems development and quality control. Strengthen security to prevent information leaks.

	Definition	Principal Risk Management Methods
		 Strengthen capabilities for rapidly and effectively dealing with cyberattacks. Improve effectiveness of emergency responses by improving backup systems and holding drills.
Operations Risk	The risk of customers incurring a loss or the risk of the Company Group incurring tangible and/or intangible losses due to the disruption of services to customers or major incidents affecting settlement systems, etc., as a result of inadequate operations caused by fraudulent acts, errors or negligence, etc., of senior executives or employees, or inadequacies in the operational structure itself.	 Establish clearly defined procedures for handling operations. Periodically check the status of operational processes. Conduct training and development programs by headquarters. Introduce information technology, office automation and centralization for operations. Improve the effectiveness of emergency responses by holding drills.
Legal Risk	Risk that the group may incur losses due to violation of laws and regulations, breach of contract, entering into improper contracts or other legal factors.	 Review and confirm legal issues, including the legality of material decisions, agreements and external documents, etc. Collect and distribute legal information and conduct internal training programs. Analyze and manage issues related to lawsuits.
Human Resources Risk	Risk that the group may incur losses due to drain or loss of personnel, deterioration of morale, inadequate development of human resources, inappropriate working schedule, inappropriate working and safety environment, inequality or inequity in human resource management or discriminatory conduct.	 Conduct employee satisfaction surveys. Understand the status of working hours. Understand the status of vacation days taken by personnel. Understand the status of voluntary resignations. Understand the status of the stress check system.
Tangible Asset Risk	Risk that the group may incur losses from damage to tangible assets or a decline in the quality of working environment as a result of disasters, criminal actions or defects in asset maintenance.	 Manage the planning and implementation of construction projects related to the repair and replacement of facilities. Identify and evaluate the status of damage to tangible assets caused by natural disasters, etc., and respond appropriately to such damage.
Regulatory Change Risk	Risk that the group may incur losses due to changes in various regulations or systems, such as those related to law, taxation and accounting.	 Understand important changes in regulations or systems that have significant influence on our business operations or financial condition in a timely and accurate manner. Analyze degree of influence of regulatory changes and establish countermeasures.

	Definition		Principal Risk Management Methods
		•	Continuously monitor our regulatory change risk management mentioned above.
Reputational Risk	Risk that the group may incur losses due to damage to our credibility or the value of the "Mizuho" brand when market participants or others learn about, or the media reports on, various adverse events, including actual materialization of risks or false rumors.	•	Establish framework to identify and manage, on an integrated basis, information that may have a serious impact on group management and respond to such risk in a manner appropriate to its scale and nature. Swiftly identify rumors and devise appropriate responses depending on the urgency and possible impact of the situation to minimize possible losses.

We also recognize and manage "Information Security Risk" and "Compliance Risk," which constitute a combination of more than one of the above components of operational risk, as operational risk.

Measurement of operational risk equivalent

Implementation of the AMA/Advanced Measurement Approach ("AMA")

We have adopted the AMA for the calculation of operational risk equivalent in association with capital adequacy ratios based on Basel Regulation. However, we use the Basic Indicator Approach for entities that are deemed to be less important in the measurement of operational risk equivalent.

The measurement results under the AMA are used not only as the operational risk equivalent in the calculation of capital adequacy ratios based on Basel Regulation, but also as operational VAR for internal risk management purposes for implementing action plans to reduce operational risk, etc.

Outline of the AMA

• Outline of measurement system

We have established the model by taking account of four elements: internal loss data; external loss data; scenario analysis; business environment and internal control factors (BEICFs). We calculate the operational risk amount by estimating the maximum loss, using a 99.9th percentile one-tailed confidence interval and a one-year holding period, etc., as operational risk equivalent, employing both internal loss data (i.e., actually experienced operational loss events) and scenario data to reflect unexperienced potential future loss events in the measurement.

In the measurement of operational risk equivalent as of March 31, 2021, we did not exclude expected losses and also did not recognize the risk mitigating impact of insurance. In addition, we did not take into account the events related to credit risk in measuring operational risk equivalent.

Outline of measurement model

Operational risk equivalent is calculated as a simple sum of those risk amounts related to the seven loss event types defined in the FSA's Capital Adequacy Notice, large-scale natural disasters and litigation. In the measurement of operational risk equivalent as of March 31, 2021, we did not reflect the correlation effects among operational risk related to each of the seven loss event types.

• Operational risk by loss event type

Loss Distribution (Compound Poisson Distribution) Approach (LDA) is adopted for the calculation of operational risk. LDA is based on the assumption that Poisson Distribution applies to the occurrence frequency of operational risk events, and loss severity is expressed through a separate distribution. Operational risk is calculated for each of the seven loss event types employing both internal loss data, based on our actual experience as operational loss severity, reflects external loss data and BEICFs, in order to estimate unexperienced potential future loss events (of low frequency and high severity).

"Frequency Distribution" and "Severity Distribution" are estimated employing the above mentioned internal loss data and scenario data, and Monte-Carlo simulations are then applied to these distributions to measure operational risk. The detailed steps of creation of scenario data are explained later in "Scenario Analysis."

• Estimation of "Frequency Distribution" and "Loss Severity Distribution"

"Frequency Distribution" is estimated by applying information on occurrence frequency of both internal loss data and scenario data to Poisson Distribution. "Loss Severity Distribution" is generated as the result of combining, through a statistical approach (Extreme Value Theory), of the actual distribution for the low severity distribution portion created by internal loss data and another loss distribution (Log-normal Distribution or Generalized Pareto Distribution) for the high severity distribution portion created by scenario data.

• Operational risk of large-scale natural disasters

Monte-Carlo simulation is applied to the datasets expressed as a combination of the probability of occurrence of large-scale natural disasters and the probable loss amount in case of such occurrence, as opposed to estimating "Frequency Distribution" and "Loss Severity Distribution."

• Operational risk of litigation

Each litigation is converted into data according to the profile of the individual litigation to which Monte-Carlo simulation is applied, as opposed to estimating "Frequency Distribution" and "Loss Severity Distribution."

• Verification

We confirm the appropriateness of the measurement model by verifying it, in principle, semi-annually.

Scenario Analysis

• Outline of scenario analysis

In the process of scenario analysis, scenario data is created as numerical values of occurrence frequency and loss severity reflecting external loss data and BEICFs, in order to estimate unexperienced potential future operational risk events (of low frequency and high severity).

As for external loss data, we refer to data publicly reported by domestic and overseas media, and such data are reflected in the estimation of occurrence frequency and loss severity distribution in the process of scenario analysis. In addition, BEICFs are utilized as indices to adjust occurrence frequency and loss severity distribution in the process of scenario analysis.

We categorize scenario analysis into four approaches in accordance with the characteristics of each loss event type and risk management structures.

Approach	Loss event type(s) to be applied
----------	----------------------------------

А	Internal fraud / External fraud / Clients, products and business practices /
	Execution, delivery and process management

- B Employment practices and workplace safety
- C Damage to physical assets
- D Business disruption and system failure

At Mizuho Financial Group, loss event types to which Approach A is applied account for a considerable amount of operational risk. The detailed process of Approach A is explained below as a typical example of scenario analysis.

Setting units for scenario analysis

In order to ensure completeness and sufficiency, we set units that are commonly applied across group entities that adopt AMA (the "Group Entities") by referencing and categorizing risk scenarios recognized through control self-assessment, internal loss data of the Group Entities and external loss data, etc. Then each of the Group Entities selects the unit on which scenario analysis is conducted from the units established on a group-wide basis in accordance with its business activities and operational risk profile.

Estimation of occurrence frequency

Basic occurrence frequency (once a year) is calculated for each scenario analysis unit. If a certain scenario analysis unit has relevant internal loss data of a pre-determined threshold amount or above, its basic occurrence frequency is calculated based on such data, and if not, the basic occurrence frequency (the occurrence frequency per year of losses at or above a pre-determined threshold) is calculated with reference to the situation of occurrence frequency is then adjusted within a pre-determined range for the purpose of reflecting the most recent BEICFs to determine the final occurrence frequency.

Estimation of loss severity distribution

In order to estimate loss severity distribution, we use a pre-determined series of severity ranges. Basic loss severity distribution is calculated for each scenario analysis unit as an occurrence ratio (in percentile figures) of loss at each severity range when losses at or above a pre-determined threshold occurred, with reference to transaction amount data, external loss data, etc. Then the basic severity distribution is adjusted, if necessary, from the viewpoint of statistical data processing to determine the final loss severity distribution.

Creation of scenario data

For each scenario analysis unit, scenario data is generated as a series of combinations of occurrence frequency per year at each severity range, based on the final occurrence frequency and the final loss severity distribution.

Compliance

As a leading Japanese financial services group with a global presence and a broad customer base, we remain conscious of the importance of our social responsibilities and public mission at all times. We define compliance as "the strict observance of all laws and regulations and the pursuit of fair and honest corporate activities that conform to the norms accepted by society" and view ongoing compliance as one of the basic principles of sound business management. Each of our group companies maintains its own compliance structure in line with the basic policies established by Mizuho Financial Group.

Compliance Structure

The chief executive officers of Mizuho Financial Group, Mizuho Bank, Mizuho Trust & Banking and Mizuho Securities generally oversee compliance matters of their respective companies, and the chief executive officer, etc., also head their respective compliance committees at which important matters concerning compliance are discussed. The four companies also have compliance divisions under their respective chief compliance officers. These divisions are responsible for compliance planning and implementation and control overall compliance management at their respective companies. At the organizational unit level (such as branches and divisions) at each of the four companies, the head of the unit is responsible for guidance and implementation related to compliance matters within such unit, and the compliance officer or the compliance administrator at each unit reviews the status of compliance within such unit.

Other core group companies have also established compliance structures adapted to the characteristics of their respective businesses.

Mizuho Financial Group monitors the status of compliance of the Mizuho group through reports submitted by our principal banking subsidiaries and other core group companies and adopts appropriate responses when necessary.

Compliance at subsidiaries of our principal banking subsidiaries and other core group companies is monitored and managed by their respective parents.

Compliance Activities

We have established the "Mizuho Code of Conduct," which sets forth clear and concrete standards of ethical behavior, and have distributed it to all directors, senior management and employees of the Mizuho group so that they are well aware of its content and act accordingly.

Each of our group companies has also prepared a compliance manual, which serves as a practical guidebook for rigorous compliance enforcement and clarifies the laws and regulations that the group companies must observe in pursuing their business activities and the compliance activities they are required to follow.

We conduct compliance training for directors, senior management and employees so that they are fully acquainted with the contents of the compliance manual.

We monitor the status of compliance levels through self-assessments conducted by individual organizational units and through monitoring conducted by the compliance division of each group company.

Every fiscal year, each of our group companies establishes a compliance program, which contains concrete measures for compliance enforcement such as measures related to the management of the compliance framework, training and assessments. Progress regarding the implementation of the compliance program is monitored every six months.

Internal Audit

Internal audit refers to the series of activities, ranging from the objective and comprehensive evaluation of the effectiveness and appropriateness of each process relating to governance, risk management and control, to providing recommendations and corrective guidance, etc., toward the resolution of problems from an independent standpoint of the departments and business processes that are subject to the audit, based on a plan approved by the board of directors of each of our group companies. Through these series of activities, internal audits assist the board of directors of each of our group companies to fulfill their managerial duties efficiently and effectively.

In line with the Basic Policy for Internal Audit established by Mizuho Financial Group, our principal banking subsidiaries and other core group companies conduct internal audits, which include the internal auditing

of their respective subsidiaries. In addition, with respect to the management of risks applicable across the Mizuho group, we coordinate internal audits throughout the group to assess the risk management status of the group as a whole.

Internal Audit Management Structure

Mizuho Financial Group

Our Internal Audit Committee determines all important matters concerning internal audits at Mizuho Financial Group. The committee is chaired by our President & Group CEO and is independent of our other business operations. The Head of the Internal Audit Group, a group established under our Internal Audit Committee, reports the progress of individual audits and plans to the Audit Committee, responds to requests for inspections, and receives specific instructions from the committee. In addition, our Internal Audit Committee monitors and manages internal audits at our principal banking subsidiaries and other core group companies through internal audit reports submitted by such subsidiaries. Our Internal Audit Committee discusses and makes decisions regarding internal audits at our principal banking subsidiaries and other core group companies and submits the results, together with the results of their examination of the internal audit reports, to the Audit Committee and our Board of Directors.

Mizuho Bank and Mizuho Trust & Banking

Each of Mizuho Bank and Mizuho Trust & Banking has also established an internal audit committee that is independent of their other business operations. In both banks, the Head of the Internal Audit Group reports the progress of individual audits and plans to the audit & supervisory committee, responds to requests for inspections, and receives specific instructions from the committee.

Both banks have established internal audit departments to conduct internal audits at their respective domestic and overseas business offices, head office departments and group companies. Specifically, the internal audit departments assess the suitability and effectiveness of business activities associated with compliance and risk management.

Other Core Group Companies

Other core group companies have also established effective and efficient internal audit structures adapted to the characteristics of their respective businesses.

ITEM 12. DESCRIPTION OF SECURITIES OTHER THAN EQUITY SECURITIES

12.A. Debt Securities

Not applicable.

12.B. Warrants and Rights

Not applicable.

12.C. Other Securities

Not applicable.

12.D. American Depositary Shares

The depositary collects its fees for delivery and surrender of ADSs directly from investors depositing shares or surrendering ADSs for the purpose of withdrawal or from intermediaries acting for them. The table below sets out such fees payable to the depositary:

Persons depositing or withdrawing shares must pay:	For:
\$5.00 (or less) per 100 ADSs (or portion of 100 ADSs)	- Delivery of ADRs and the surrender of ADRs
\$.05 (or less) per ADS	- Any cash distribution to ADS registered holders
A fee equivalent to the fee that would be payable if securities distributed to you had been shares and the shares had been deposited for issuance of ADSs	 Distribution of securities distributed to holders of deposited securities that are distributed by the depositary to ADS registered holders
\$.05 (or less) per ADS	- General depositary services
Registration or transfer fees	 Transfer and registration of shares on our share register to or from the name of the depositary or its agent when you deposit or withdraw shares
Expenses of the depositary	 Cable, telex and facsimile transmissions expenses (as are expressly provided in the deposit agreement)
	- Converting foreign currency to U.S. dollars
Taxes and other governmental charges	– As necessary
Any other charge incurred by the depositary or its agents in connection with the servicing of the deposited securities	– As necessary

The Bank of New York Mellon ("BNYM"), as depositary, has agreed to reimburse us annually for expenses related to the administration and maintenance of the depositary receipt facility including, but not limited to, investor relations expenses, legal fees, New York Stock Exchange continued listing fees or any other direct or non-direct depositary receipt program related expenses. There are limits on the amount of expenses for which the depositary will reimburse us. In the fiscal year ended March 31, 2021, the depositary reimbursed us \$500,000 for such expenses.

PART II

ITEM 13. DEFAULTS, DIVIDEND ARREARAGES AND DELINQUENCIES

None.

ITEM 14. MATERIAL MODIFICATIONS TO THE RIGHTS OF SECURITY HOLDERS AND USE OF PROCEEDS

None.

ITEM 15. CONTROLS AND PROCEDURES

Disclosure Controls and Procedures

We carried out an evaluation under the supervision and with the participation of our management, including our Chief Executive Officer and Chief Financial Officer, of the effectiveness of the design and operation of our disclosure controls and procedures (as defined in Rule 13a-15(e) under the Securities Exchange Act of 1934) as of March 31, 2021. There are inherent limitations to the effectiveness of any system of disclosure controls and procedures, including the possibility of human error and the circumvention or overriding of the controls and procedures. Accordingly, even effective disclosure controls and procedures can only provide reasonable, not absolute, assurance of achieving their control objectives. Also, projections of any evaluation of effectiveness to future periods are subject to the risk that controls may become inadequate because of changes in conditions, or that the degree of compliance with the policies or procedures may deteriorate. Based upon the evaluation referred to above, our Chief Executive Officer and Chief Financial Officer concluded that the design and operation of our disclosure controls and procedures as of March 31, 2021 were effective to provide reasonable assurance that information required to be disclosed in the reports that we file or submit under the Exchange Act is recorded, processed, summarized and reported within the time periods specified in the SEC's rules and forms.

Management's Annual Report on Internal Control over Financial Reporting

Our management is responsible for establishing and maintaining adequate internal control over financial reporting, as defined in Rule 13a-15(f) under the Securities Exchange Act of 1934. Our internal control over financial reporting is designed to provide reasonable assurance regarding the reliability of financial reporting and the preparation of financial statements for external purposes in accordance with applicable generally accepted accounting principles. Our internal control over financial reporting includes those policies and procedures that:

- (i) pertain to the maintenance of records that, in reasonable detail, accurately and fairly reflect the transactions and dispositions of our assets;
- (ii) provide reasonable assurance that transactions are recorded as necessary to permit preparation of financial statements in accordance with generally accepted accounting principles, and that our receipts and expenditures are being made only in accordance with authorizations of management and directors; and
- (iii) provide reasonable assurance regarding prevention or timely detection of unauthorized acquisition, use or disposition of our assets that could have a material effect on the financial statements.

Because of its inherent limitations, internal control over financial reporting may not prevent or detect misstatements. Also, projections of any evaluation of effectiveness to future periods are subject to the risk that controls may become inadequate because of changes in conditions, or that the degree of compliance with the policies or procedures may deteriorate.

Our management evaluated the effectiveness of our internal control over financial reporting as of March 31, 2021 based on the criteria established in "Internal Control—Integrated Framework" issued by the Committee of Sponsoring Organizations of the Treadway Commission (2013 framework) (COSO). Based on the evaluation, management has concluded that we maintained effective internal control over financial reporting as of March 31, 2021.

Our independent registered public accounting firm, Ernst & Young ShinNihon LLC has issued an attestation report on our internal control over financial reporting as of March 31, 2021, which appears on page F-6.

Attestation Report of the Registered Public Accounting Firm

See the attestation report of our independent registered public accounting firm, Ernst & Young ShinNihon LLC, which appears on page F-6.

Changes in Internal Control over Financial Reporting

During the period covered by this annual report, there were no changes in our internal control over financial reporting that have materially affected, or that are reasonably likely to materially affect, our internal control over financial reporting.

ITEM 16A. AUDIT COMMITTEE FINANCIAL EXPERT

Our board of directors has determined that Messrs. Ryoji Sato and Hisaaki Hirama each qualifies as an "audit committee financial expert" as defined in Item 16A of Form 20-F under the Securities Exchange Act of 1934, as amended. In addition, Mr. Ryoji Sato is determined to be "independent" as defined under the New York Stock Exchange ("NYSE") Corporate Governance Standards.

ITEM 16B. CODE OF ETHICS

Mizuho Financial Group has adopted a code of ethics, titled "Code of Ethics for Financial Professionals," which is applicable to all directors and executive officers, as well as all specialist officers and other employees of Mizuho Financial Group who engage in financial reporting, accounting or disclosure. The code of ethics of Mizuho Financial Group is included in this annual report as Exhibit 11.

ITEM 16C. PRINCIPAL ACCOUNTANT FEES AND SERVICES

Fees for Services provided by Ernst & Young ShinNihon LLC

The aggregate fees billed by Ernst & Young ShinNihon LLC, our independent registered public accounting firm, and its affiliates, for the fiscal years ended March 31, 2020 and 2021 are presented in the following table:

	Fiscal years ended March 31		
	2020	2021	
	(in millio	ns of yen)	
Audit fees ⁽¹⁾	¥4,962	¥4,924	
Audit-related fees ⁽²⁾	248	277	
Tax fees ⁽³⁾	80	93	
All other fees ⁽⁴⁾	3	6	
Total	¥5,293	¥5,300	

Notes:

(3) Tax fees primarily include fees for services relating to the preparation of tax returns and tax advice.

⁽¹⁾ Audit fees primarily include fees related to the audit of U.S. GAAP financial statements as well as Japanese GAAP financial statements used for home-country reporting purposes.

⁽²⁾ Audit-related fees primarily include fees for services relating to agreed-upon procedures on internal controls and advisory services relating to regulatory filings.

(4) All other fees primarily include fees for services relating to education to improve the financial business knowledge of our employees.

Pre-Approval Policies and Procedures

We established the pre-approval policies and procedures required by the Sarbanes-Oxley Act on April 1, 2006. Under the procedures, Mizuho Financial Group and its subsidiaries must apply to our audit committee for pre-approval before entering into an agreement regarding audit and permitted non-audit services with Ernst & Young ShinNihon LLC.

We follow two types of pre-approval policies and procedures:

General pre-approval	General pre-approval is required for services which are expected to be performed during a given fiscal year. Our audit committee reviews the specific maximum fee amount for new services and the maximum amount of increase/decrease from previous fee amounts for the same type of services as those performed in the past and authorizes pre-approval at the beginning of each fiscal year.
Specific pre-approval	For those services which have not been approved pursuant to the general pre-approval procedure, specific pre-approval by our audit committee is required prior to each engagement. With respect to such services, full-time audit committee member(s) must provide pre-approval and report such pre-approval at the monthly meeting of the audit committee.

ITEM 16D. EXEMPTIONS FROM THE LISTING STANDARDS FOR AUDIT COMMITTEES

Not applicable.

ITEM 16E. PURCHASE OF EQUITY SECURITIES BY THE ISSUER AND AFFILIATED PURCHASERS

The following table sets forth purchases of our common stock by us and our affiliated purchasers during the fiscal year ended March 31, 2021:

3.4.

	Total number of shares purchased ⁽²⁾	Average price paid per share ⁽²⁾	Total number of shares purchased as part of publicly announced plans or programs	Maximum number of shares that may yet be purchased under the plans or programs
April 1 to April 30, 2020	150	1,221.3	_	
May 1 to May 31, 2020	182	1,226.5	—	—
June 1 to June 30, 2020	154	1,354.0	—	—
July 1 to July 31, 2020	690	1,354.7	—	—
August 1 to August 31, 2020	563	1,388.0	—	
September 1 to September 30, 2020	489	1,421.5	—	—
October 1 to October 31, 2020	53,224	1,307.9	—	—
November 1 to November 30, 2020	43,137	1,395.1	—	—
December 1 to December 31, 2020	25,474	1,349.9	—	—
January 1 to January 31, 2021	26,850	1,409.5	—	—
February 1 to February 28, 2021	36,826	1,503.2	—	—
March 1 to March 31, 2021	54,389	1,619.6		
$Total^{(1)}$	242,128	1,439.3		

Note:

⁽¹⁾ A total of 242,128 shares were purchased other than through publicly announced plans or programs during the fiscal year ended March 31, 2021, due to (i) our purchase of shares constituting less than one (1) unit

from registered holders of such shares at the current market price of those shares and (ii) our purchase of all fractions of shares less than one shares resulting from the share consolidation effective as of October 1, 2020. For more information on the share consolidation, see "Item 10.B. Memorandum and Articles of Association—Common Stock—Share Consolidation."

(2) Mizuho Financial Group adopted the share consolidation of the shares of common stock on the basis of one post-consolidation share per ten pre-consolidation shares effective as of October 1, 2020. For purposes of the total number of shares purchased and the average price paid per share, we have assumed the effective date of the share consolidation to be April 1, 2020. For more information on the share consolidation, see "Item 10.B. Memorandum and Articles of Association—Common Stock—Share Consolidation."

ITEM 16F. CHANGE IN REGISTRANT'S CERTIFYING ACCOUNTANT

None.

ITEM 16G. CORPORATE GOVERNANCE

Mizuho Financial Group's corporate governance practices are governed by applicable Japanese laws, specifically the Companies Act and Financial Instruments and Exchange Act of Japan, and its articles of incorporation and corporate governance guidelines. The company transformed itself from a Company with Audit & Supervisory Board to a Company with Three Committees as of June 24, 2014.

Because Mizuho Financial Group's shares are registered with the U.S. Securities and Exchange Commission and are listed on the New York Stock Exchange ("NYSE"), the company is also subject to corporate governance requirements applicable to NYSE-listed foreign private issuers. NYSE-listed companies that are foreign private issuers meeting certain criteria are permitted to follow home country practices in lieu of certain provisions of Section 303A, and Mizuho Financial Group is relying on this exemption.

A NYSE-listed foreign private issuer is required to provide to its U.S. investors a brief, general summary of the significant differences of corporate governance practices that differ from those followed by NYSE-listed U.S. companies. The following is a summary of the significant ways in which Mizuho Financial Group's corporate governance practices differ from NYSE listing standards followed by U.S. companies:

A NYSE-listed U.S. company is required to have a majority of directors that meet the independence requirements under Section 303A of the NYSE's Listed Company Manual. The Companies Act does not require Mizuho Financial Group to have a majority of "independent" directors on the board; rather, it requires the company to have a majority of "outside" directors on each of the Nominating Committee, the Compensation Committee and the Audit Committee, each established as a committee, pursuant to the requirements that apply to a Company with Three Committees. An outside director is defined under the Companies Act as a director who meets all of the following requirements: (a) a person who is not currently, and has not been in the ten years prior to his or her assumption of office as outside director, an executive director, an executive officer, a manager, or any other type of employee ("Executive Director, etc.") of the company or its subsidiaries; (b) if a person has been a non-executive director, an audit & supervisory board member, or an accounting adviser of the company or its subsidiaries within the ten years prior to his or her assumption of office as outside director, a person who was not an Executive Director, etc., of the company or its subsidiaries in the ten years prior to his or her assumption of office as such; (c) a person who is not (i) a person who controls the company (including the company's parent company) ("Parent Company, etc.") and who is a natural person or (ii) a director, an executive officer, a manager or any other type of employee of a Parent Company, etc.; (d) a person who is not an Executive Director, etc., of another subsidiary of a Parent Company, etc.; and (e) a person who is not a spouse or a family member within the second degree of kinship of (i) a director, an executive officer, a manager, or any other type of important employee of the company or (ii) a Parent Company, etc., who is a natural person. In addition to the requirements under the Companies Act, Mizuho Financial Group's

independence standards for outside directors set forth additional independence requirements on a voluntary basis. Such additional requirements include, but are not limited to, restrictions against persons that are related to a principal business counterparty of Mizuho Financial Group and its Three Core Companies, entities to which Mizuho Financial Group and its Three Core Companies are a principal business counterparty, entities that receive more than a specified amount of donations from Mizuho Financial Group or its Three Core Companies, entities to which directors have been transferred from us, our accounting auditor, law firms and consulting firms that receive more than a specified amount of fees from Mizuho Financial Group or its Three Core Companies, as well as persons who otherwise are likely to give rise to consistent substantive conflicts of interest in relation to general shareholders. Mizuho Financial Group may, however, appoint a person as an outside director who does not satisfy the additional independence requirements but who it believes to be suitable for the position with sufficient independence in consideration of such person's character and insight, provided that it externally provides an explanation as to the reason it believes such person qualifies as an outside director with sufficient independence.

Currently, Mizuho Financial Group has six outside directors among the thirteen directors.

- A NYSE-listed U.S. company is required to have an audit committee composed entirely of independent directors. Currently, among the four members of the Audit Committee, three members including the Chairman are outside directors and one member is internal non-executive director in compliance with the requirements under the Companies Act, and all such committee members are independent under Rule 10A-3 under the U.S. Securities Exchange Act of 1934 with two members qualified as audit committee financial experts.
- A NYSE-listed U.S. company is required to have a nominating/corporate governance committee and a compensation committee, both of which must be composed entirely of independent directors. Currently, the Nominating Committee and the Compensation Committee consist solely of outside directors in compliance with the requirements under the Companies Act.
- A NYSE-listed U.S. company must hold regularly scheduled executive sessions where participants are limited to non-executive directors. Currently, the Outside Director Session consists solely of outside directors and is held at least once a year, where the outside directors discuss matters such as issues facing management, the operation of the Board of Directors and the governance systems, and provide opinions as appropriate to the Group CEO.
- A NYSE-listed U.S. company must adopt corporate governance guidelines and a code of business conduct and ethics and must post those on its website. While Mizuho Financial Group is not required to adopt such guidelines and code under applicable Japanese laws or the rules of the stock exchange in Japan on which it is listed, the company established in June 2014 and has been updating its corporate governance guidelines that sets forth the basic policy, framework and governing policies regarding the corporate governance system in Mizuho Financial Group and also maintains the "Mizuho Code of Conduct" as its standard for corporate conduct to be observed by the directors, officers and employees.

ITEM 16H. MINE SAFETY DISCLOSURE

Not applicable.

PART III

ITEM 17. FINANCIAL STATEMENTS

We have elected to provide the financial statements and related information specified in Item 18.

ITEM 18. FINANCIAL STATEMENTS

The information required by this item is set forth in our consolidated financial statements starting on page F-1 of this annual report.

ITEM 19. EXHIBITS

Exhibit Number	Description of Exhibits
1.1	Articles of Incorporation of Mizuho Financial Group, Inc., dated October 1, 2020 (English Translation)
1.2	Regulations of the Board of Directors of Mizuho Financial Group, Inc., as amended on April 1, 2021 (English Translation)
1.3	Share Handling Regulations of Mizuho Financial Group, Inc., dated April 1, 2018 (English Translation)*
2.1	Form of American Depositary Receipt
2.2	Form of Deposit Agreement, amended and restated as of April 2, 2018, among the registrant, The Bank of New York Mellon as Depositary and all owners and holders from time to time of American Depositary Receipts issued thereunder**
2.3	Description of Our Shares of Common Stock and Preferred Stock—see "Item 10.B. Memorandum and Articles of Association."
2.4	Description of Our American Depositary Shares
8	List of significant subsidiaries of Mizuho Financial Group, Inc.—see "Item 4.C. Information on the Company—Organizational Structure."
11	Code of Ethics for Financial Professionals of Mizuho Financial Group, Inc., as amended on April 1, 2021 (English Translation)
12.1	CEO Certification required by Rule 13a-14(a) (17 CFR 240.13a-14(a)).
12.2	CFO Certification required by Rule 13a-14(a) (17 CFR 240.13a-14(a)).
13.1	Certification required by Rule 13a-14(b) (17 CFR 240.13a-14(b)) and Section 1350 of Chapter 63 of Title 18 of the United States Code (18 U.S.C. 1350).
15	Consent of Independent Registered Public Accounting Firm
101.INS	Inline XBRL Instance Document - the instance document does not appear in the Interactive Data File because its XBRL tags are embedded within the Inline XBRL document
101.SCH	Inline XBRL Taxonomy Extension Schema
101.CAL	Inline XBRL Taxonomy Extension Calculation Linkbase
101.DEF	Inline XBRL Taxonomy Extension Definition Linkbase
101.LAB	Inline XBRL Taxonomy Extension Label Linkbase
101.PRE	Inline XBRL Taxonomy Extension Presentation Linkbase
104	The cover page for the Company's Annual Report on From 20-F for the year ended March 31, 2021, has been formatted in Inline XBRL

^{*} Incorporated by reference to our annual report on Form 20-F (No. 001-33098) filed on July 3, 2018

^{**} Incorporated by reference to our annual report on Form 20-F (No. 001-33098) filed on July 3, 2018, except Exhibit A thereto. Exhibit A to the Deposit Agreement has been revised as of October 1, 2020. For the latest Exhibit A, see Exhibit 2.1 to this annual report.

SELECTED STATISTICAL DATA

In preparing the selected statistical data set forth below, foreign activities are defined as business transactions that involve customers residing outside of Japan. However, as the operations of Mizuho Financial Group, Inc. and its subsidiaries ("the MHFG Group" or "the Group") are highly and globally integrated, the MHFG Group has made certain estimates and assumptions in allocating assets, liabilities, income and expense between domestic and foreign operations. The Group considers domestic and foreign activities determined by such methods to be representative of the Group's operations.

I. Distribution of assets, liabilities and equity; interest rates and interest differential

Average balances of balance sheet items, interest and dividend income, interest expense and average yields and rates

The following tables show the MHFG Group's average balances of balance sheet items, Interest and dividend income, Interest expense, average yields on interest-earning assets, and average rates on interest-bearing liabilities for the fiscal years ended March 31, 2019, 2020 and 2021. Average balances are generally based on a daily average. Month-end or quarter-end averages are used for certain average balances where it is not practicable to obtain applicable daily averages. The average balances determined by such methods are considered to be representative of the MHFG Group's operations.

		2019			2020			2021	
	Average balance	Interest and dividend income	Average yield		Interest and dividend income	Average yield		Interest and dividend income	Average yield
			(in	billions of	f yen, except	percentag	ges)		
Assets: Interest-earning assets: Interest-bearing deposits in other banks:									
Domestic	,	26 95	0.07% 1.59%	34,333 5,716	26 79	0.08% 1.39%	35,177 8,785	29 15	0.08% 0.17%
Total	44,865	121	0.27%	40,049	105	0.26%	43,962	44	0.10%
Call loans and funds sold, and receivables under resale agreements and securities borrowing transactions: Domestic	6.201	32	0.51%	9.322	27	0.30%	10,132	4	0.04%
Foreign		228	2.30%	11,301	249	2.21%	10,152	40	0.38%
Total	16,125	260	1.62%	20,623	276	1.34%	20,696	44	0.22%
Trading account assets: Domestic Foreign		71 141	1.19% 1.53%	7,753 8,859	72 150	0.93% 1.69%	6,386 13,243	79 158	1.24% 1.19%
Total	15,127	212	1.40%	16,612	222	1.34%	19,629	237	1.21%
Investments: Domestic Foreign	4,471	137 95 232	0.68% 2.13% 0.95%	16,532 4,096	85 81 166	0.51% 1.98% 0.80%	24,617 4,164	$ \begin{array}{r} 68 \\ 45 \\ \hline 113 \end{array} $	0.27% 1.07% 0.39%
	24,580		0.93%	20,628		0.80%	28,781		0.39%
Loans ⁽¹⁾ : Domestic Foreign	28,037	531 851	0.95% 3.03%	54,777 28,827	535 846	0.98% 2.94%	59,115 32,355	488 531	0.82% 1.64%
Total	83,934	1,382	1.65%	83,604	1,381	1.65%	91,470	1,019	1.11%
Total interest-earning assets: Domestic Foreign	57,580	797 1,410	2.45%	122,717 58,799	745 1,405	2.39%	135,427 69,111	668 789	0.49% 1.14%
Total	184,631	2,207	1.20%	181,516	2,150	1.19%	204,538	1,457	0.71%
Noninterest-earning assets: Cash and due from banks Other noninterest-earning assets ⁽²⁾ Allowance for credit losses				3,465 18,146 (346)			3,490 18,917 (623)		
Total noninterest-earning assets Total average assets				21,265 202,781			21,784 226,322		

Notes:

(1) Average balances of loans include all nonaccrual loans. The amortized portion of net loan origination fees (costs) is included in interest income on loans.

(2) The fair value carrying amounts of derivative contracts are reported in Other noninterest-earning assets.

Within total average assets, the percentage attributable to foreign activities was 31.3%, 32.5% and 34.1%, respectively, for the fiscal years ended March 31, 2019, 2020 and 2021.

		2019			2020			2021	
	Average balance	Interest expense	Average rate	Average balance	Interest expense	Average rate	Average balance	Interest expense	Average rate
			(in	billions of	yen, except	percentag	ges)		
Liabilities and equity:									
Interest-bearing liabilities: Deposits:									
Domestic	87,168	94	0.11%	87,143	90	0.10%	92,761	26	0.03%
Foreign		519	1.95%	27,507	526	1.91%	31,070	134	0.43%
Total	113,861	613	0.54%	114,650	616	0.54%	123,831	160	0.13%
Short-term borrowings (1):									
Domestic	, -	69	0.49%	10,918	63	0.58%	15,087	25	0.17%
Foreign	15,094	357	2.37%	15,112	334	2.21%	20,282	50	0.25%
Total	29,105	426	1.47%	26,030	397	1.53%	35,369	75	0.21%
Trading account liabilities:									
Domestic		34	1.93%	1,591	41	2.59%	1,574	47	3.00%
Foreign	1,249	16	1.29%	1,009	12	1.16%	794	6	0.70%
Total	2,984	50	1.66%	2,600	53	2.04%	2,368	53	2.22%
Long-term debt:									
Domestic)	217	1.77%	9,631	198	2.05%	9,892	175	1.77%
Foreign	701	7	0.95%	678	7	1.13%	816	5	0.65%
Total	12,986	224	1.72%	10,309	205	1.99%	10,708	180	1.68%
Total interest-bearing liabilities:									
Domestic	115,199	414	0.36%	109,283	392	0.36%	119,314	273	0.23%
Foreign	43,737	899	2.06%	44,306	879	1.98%	52,962	195	0.37%
Total	158,936	1,313	0.83%	153,589	1,271	0.83%	172,276	468	0.27%
Noninterest-bearing liabilities (2)	38,548			40,803			45,482		
Equity	8,328			8,389			8,564		
Total average liabilities and equity	205,812			202,781			226,322		
Net interest income and average interest									
rate spread		894	0.37%		879	0.36%		989	0.44%
Net interest income as a percentage of average total interest-earning assets			0.48%			0.48%			0.48%

Notes:

(1) Short-term borrowings consist of Due to trust accounts, Call money and funds purchased, Payables under repurchase agreements and securities lending transactions, and Other short-term borrowings.

(2) The fair value carrying amounts of derivative contracts are reported in Noninterest-bearing liabilities.

Within total average liabilities, which is the total of interest-bearing liabilities and noninterest-bearing liabilities shown in the above table, the percentage attributable to foreign activities was 27.6%, 29.2% and 29.3%, respectively, for the fiscal years ended March 31, 2019, 2020 and 2021.

Analysis of net interest income

The following tables show changes in the MHFG Group's Interest and dividend income, Interest expense, and Net interest income based on changes in volume and changes in rate for the fiscal year ended March 31, 2020 compared to the fiscal year ended March 31, 2019 and the fiscal year ended March 31, 2021 compared to the fiscal year ended March 31, 2020. Changes attributable to the combined impact of changes in rate and volume have been allocated proportionately to the changes due to volume changes and changes due to rate changes.

	Fiscal year er fiscal year er	versus		Fiscal year ended March 31, 2021 versus fiscal year ended March 31, 2020			
	Increase (decr change	ease) due to	Net	Increase (deci chang	rease) due to	Net	
	Volume	Yield	change	Volume	Yield	change	
· · · · · · · · · · · · · · · · · · ·			(in billio	ns of yen)			
Interest and dividend income: Interest-bearing deposits in other banks:							
Domestic	(3)	3		1	2	3	
Foreign	(4)	(12)	(16)	5	(69)	(64)	
Total	(7)	(9)	(16)	6	(67)	(61)	
Call loans and funds sold, and							
receivables under resale agreements and securities borrowing transactions:							
Domestic	9	(14)	(5)	_	(23)	(23)	
Foreign	30	(9)	21	(15)	(194)	(209)	
Total	39	(23)	16	(15)	(217)	(232)	
Trading account assets:							
Domestic	17	(16)	1	(13)	20	7	
Foreign	(5)	14	9	52	(44)	8	
Total	12	(2)	10	39	(24)	15	
Investments:							
Domestic	(22)	(30)	(52)	22	(39)	(17)	
Foreign	(8)	(6)	(14)		(37)	(36)	
Total	(30)	(36)	(66)	23	(76)	(53)	
Loans:							
Domestic	(10)	14	4	36	(83)	(47)	
Foreign	23	(28)	_(5)	58	(373)	(315)	
Total	13	(14)	(1)	94	(456)	(362)	
Total interest and dividend income:							
Domestic	(9)	(43)	(52)	46	(123)	(77)	
Foreign	36	(41)	_(5)	101	(717)	(616)	
Total		(84)	(57)	147	(840)	<u>(693</u>)	

		nded March 3 versus ided March 3		Fiscal year ended March 31, 2021 versus fiscal year ended March 31, 2020			
	Increase (decr chang		Net	Increase (decrease) due changes in		Net	
	Volume	Rate	change	Volume	Rate	change	
T			(in billior	ns of yen)			
Interest expense:							
Deposits: Domestic		(4)	(4)	1	(65)	(64)	
Foreign	16	(4) (9)	(4) 7	15	(407)	(392)	
					<u> </u>		
Total	16	(13)	3	16	(472)	(456)	
Short-term borrowings:							
Domestic	(15)	9	(6)	7	(45)	(38)	
Foreign		(23)	(23)	13	(297)	(284)	
Total	(15)	(14)	(29)	20	(342)	(322)	
Trading account liabilities:							
Domestic	(3)	10	7		6	6	
Foreign	(3)	(1)	(4)	(2)	(4)	(6)	
Total	(6)	9	3	(2)	2	_	
Long-term debt:							
Domestic	(47)	28	(19)	5	(28)	(23)	
Foreign		_	_	1	(3)	(2)	
Total	(47)	28	(19)	6	(31)	(25)	
Total interest expense:							
Domestic	(65)	43	(22)	13	(132)	(119)	
Foreign	13	(33)	(20)	27	(711)	(684)	
Total	(52)	10	(42)	40	(843)	(803)	
Net interest income:							
Domestic	56	(86)	(30)	33	9	42	
Foreign	23	(8)	15	74	(6)	68	
Total	79	(94)	(15)	107	3	110	

II. Investment portfolio

The following table shows the amortized cost, fair value and net unrealized gains (losses) of available-for-sale and held-to-maturity securities at March 31, 2019, 2020 and 2021:

	2019				2020		2021			
	Amortized cost		Net unrealized gains (losses)	Amortized cost		Net unrealized gains (losses)	Amortized cost	Fair value	Net unrealized gains (losses)	
				(in bi	llions of	f yen)				
Available-for-sale securities:										
Domestic:										
Japanese government bonds		11,897	8	12,652	12,603	(49)	,	20,921	(33)	
Agency mortgage-backed securities ⁽¹⁾ Corporate bonds and other debt	503	517	14	495	505	10	513	521	8	
securities	2,546	2,560	14	2,801	2,807	6	3,140	3,154	14	
Total domestic	14,938	14,974	36	15,948	15,915	(33)	24,607	24,596	(11)	
Foreign:										
U.S. Treasury bonds and federal agency										
securities	1,009	1,009	_	927	935	8	907	911	4	
Other foreign government bonds	1,342	1,342		1,408	1,411	3	1,505	1,507	2	
Agency mortgage-backed securities (2)	27	27	—	—	—	—	—	—	—	
Corporate bonds and other debt										
securities	778	781	3	850	852	2	838	839	1	
Total foreign	3,156	3,159	3	3,185	3,198	13	3,250	3,257	7	
Total	18,094	18,133	39	19,133	19,113	(20)	27,857	27,853	(4)	
Held-to-maturity securities:										
Domestic:										
Japanese government bonds	1,120	1,140	20	480	493	13	480	490	10	
Total domestic	1,120	1,140	20	480	493	13	480	490	10	
Foreign:										
Agency mortgage-backed securities (3)	484	470	(14)	382	382	_	407	414	7	
Total foreign	484	470	(14)	382	382		407	414	7	
Total	1,604	1,610	6	862	875	13	887	904	17	

Notes:

(1) All domestic agency mortgage-backed securities are issued by Japan Housing Finance Agency, a Japanese government-sponsored enterprise.

(2) Foreign agency mortgage-backed securities primarily consist of Government National Mortgage Association ("Ginnie Mae") securities, which are guaranteed by the United States government.

(3) All foreign agency mortgage-backed securities presented in this line are Ginnie Mae securities.

The following table shows the book values, contractual maturities and weighted average yields of available-for-sale and held-to-maturity debt securities at March 31, 2021. Fair value and amortized cost are the basis of the book value for available-for-sale and held-to-maturity debt securities, respectively. Weighted average yields are calculated based on amortized cost for all debt securities.

					Matu	rity				
	One year	or less	throu	After one year through five years		After five years through ten years		After ten years		al
	Amount	Yield	Amount	Yield	Amount	Yield	Amount	Yield	Amount	Yield
			(iı	ı billions	of yen, ex	cept per	centages)			
Available-for-sale securities: Domestic:										
Japanese government bonds	15,466	(0.13)%	4,388	(0.16)%	1,014	(0.27)%		0.32%	,	(0.14)%
Agency mortgage-backed securities Corporate bonds and other debt	_	—	_	_			521	0.90%	521	0.90%
securities	164	0.22%	1,362	0.26%	985	0.23%	643	2.17%	3,154	0.64%
Total domestic	15,630	(0.13)%	5,750	(0.06)%	1,999	(0.03)%	6 1,217	1.55%	24,596	(0.02)%
Foreign:										
U.S. Treasury bonds and federal agency										
securities	266	0.88%	645	0.45%	—	_	—	_	911	0.58%
Other foreign government bonds	1,174	0.17%	331	0.83%	1	7.86%	1	7.37%	1,507	0.32%
Agency mortgage-backed securities	_	—	_	—	_	_	_	6.00%	_	6.00%
Corporate bonds and other debt securities	454	1.14%	308	2.30%	70	1.60%	7	0.04%	839	1.60%
Total foreign	1,894	0.50%	1,284	1.00%	71	1.69%	8	1.18%	3,257	0.72%
Total	17,524	(0.06)%	7,034	0.13%	2,070	0.03%	1,225	1.54%	27,853	0.06%
Held-to-maturity securities: Domestic:										
Japanese government bonds		_	480	0.67%		_		_	480	0.67%
Total domestic	_		480	0.67%	_	_	_	_	480	0.67%
Foreign:										
Agency mortgage-backed securities		_		—		—	407	3.25%	407	3.25%
Total foreign		_		_	_	_	407	3.25%	407	3.25%
Total		—	480	0.67%	_	—	407	3.25%	887	1.85%

Other than Japanese government bonds, the MHFG Group did not have any securities of individual issuers with respect to which their aggregate book value exceeded 10% of the Group's shareholders' equity at March 31, 2021.

In addition to Available-for-sale securities and Held-to-maturity securities, the MHFG Group's Investments also include Equity securities and Other investments. See Note 3 "Investments" to the consolidated financial statements included elsewhere in this annual report for information regarding Equity securities and Other investments.

III. Loan portfolio

Types of loans

The following table shows loans outstanding by domicile and industry of borrower at March 31, 2017, 2018, 2019, 2020 and 2021:

	2017 2018 2019 2020				2021
		(in	billions of y	/en)	
Domestic:					
Manufacturing	8,730	8,150	9,554	9,731	11,011
Construction and real estate	7,751	8,095	8,950	9,603	10,492
Services	4,633	4,924	5,017	5,993	6,406
Wholesale and retail	5,131	5,108	5,159	5,220	5,357
Transportation and communications	3,567	3,632	3,693	3,833	3,886
Banks and other financial institutions	4,087	4,527	4,346	4,635	4,696
Government and public institutions	8,532	8,882	2,359	2,199	1,898
Other industries (Note)	4,426	5,013	5,473	5,389	5,918
Individuals:					
Mortgage loans	9,960	9,445	8,950	8,567	8,194
Other	840	884	908	861	790
Total domestic	57,657	58,660	54,409	56,031	58,648
Foreign:					
Commercial and industrial	16,972	17,225	19,126	20,819	19,455
Banks and other financial institutions	7,403	7,435	9,087	10,475	10,449
Government and public institutions	217	303	297	317	177
Other	191	38	33	35	19
Total foreign	24,783	25,001	28,543	31,646	30,100
Total	82,440	83,661	82,952	87,677	88,748
Less: Unearned income and deferred loan fees-net	156	146	152	149	167
Total loans before allowance for credit losses on loans	82,284	83,515	82,800	87,528	88,581

Note: Other industries of domestic includes trade receivables and lease receivables of consolidated variable interest entities.

There were no concentrations of loans exceeding 10% of total loans which are not disclosed as a category of loans in the table above.

Maturities and sensitivities of loans to changes in interest rates

The following table shows the maturities of loan portfolio by domicile and industry of borrower at March 31, 2021:

	Maturity						
	One year or less	After one year through five years	After five years	Total			
		(in billions o					
Domestic:							
Manufacturing	4,065	4,827	2,119	11,011			
Construction and real estate	1,743	4,219	4,530	10,492			
Services	2,772	2,714	920	6,406			
Wholesale and retail	3,050	1,822	485	5,357			
Transportation and communications	1,191	1,916	779	3,886			
Banks and other financial institutions	2,252	1,922	522	4,696			
Government and public institutions	1,361	269	268	1,898			
Other industries	3,508	1,284	1,126	5,918			
Individuals	1,242	2,145	5,597	8,984			
Total domestic	21,184	21,118	16,346	58,648			
Foreign:							
Total foreign	14,876	12,968	2,256	30,100			
Total	36,060	34,086	18,602	88,748			

Of the above loans due after one year, loans which have floating rates and fixed rates at March 31, 2021 are as follows:

	(in billions of yen)
Floating rates	39,554
Fixed rates	13,134
Total	52,688

Nonaccrual loans

The MHFG Group considers loans to be nonaccrual when it is probable that the Group will be unable to collect all the scheduled payments of principal and interest when due according to the contractual terms of the loans. The Group classifies loans to special attention, intensive control, substantially bankrupt and bankrupt obligors as nonaccrual loans. Nonaccrual loans include loans past due for 90 days or more and restructured loans that meet the definition of troubled debt restructuring in accordance with ASC 310, "Receivables" ("ASC 310"). There are no loans that are ninety days past due and still accruing. The Group does not have any loans to borrowers that cause management to have serious doubts as to the ability of such borrowers to comply with the present loan repayment terms for the periods presented other than those already designated as nonaccrual loans. The following table shows the distribution of nonaccrual loans at March 31, 2017, 2018, 2019, 2020 and 2021 by domicile and industry of borrower:

	2017	2018	2019	2020	2021
		(in b	oillions o	of yen)	
Domestic:					
Manufacturing	379	142	109	159	568
Construction and real estate	57	41	46	55	56
Services	66	58	74	81	164
Wholesale and retail	147	131	135	148	149
Transportation and communications	23	28	31	23	23
Banks and other financial institutions	6	12	10	12	23
Other industries	7	4	9	19	10
Individuals	105	90	81	84	87
Total domestic	790	506	495	581	1,080
Foreign:					
Total foreign	191	109	151	135	144
Total nonaccrual loans	981	615	646	716	1,224

Had interest on nonaccrual loans been accrued at the original contractual terms, gross interest income on domestic and foreign nonaccrual loans outstanding during the fiscal year ended March 31, 2021 would have been ¥17 billion and ¥4 billion, respectively. The MHFG group recognized interest income on these domestic and foreign loans of ¥17 billion and ¥2 billion, respectively, in the consolidated statements of income for the fiscal year ended March 31, 2021.

Cross-border outstandings

Cross-border outstandings are defined as loans (including accrued interest), acceptances, interest-bearing deposits with other banks, other interest-bearing investments and any other monetary assets denominated in Japanese yen or other non-local currencies. This cross-border disclosure is based on the reports to the Bank of Japan required under Japanese foreign exchange-related law. Local currency outstandings are netted out from cross-border outstandings.

The following table sets forth the cross-border outstandings to borrowers in countries with respect to which the total of such outstandings exceeded 0.75% of consolidated total assets at March 31, 2019, 2020 and 2021:

	Public institutions	Banks	Others	Total	% of total assets	Undrawn commitments
		(in b	ercentages)			
2019						
United States	1,440	352	3,966	5,758	2.91%	7,847
United Kingdom	10	664	2,829	3,503	1.77%	1,210
France	1,475	177	955	2,607	1.32%	619
2020						
United States	5,085	621	7,324	13,030	6.17%	7,014
United Kingdom	6	570	3,815	4,391	2.08%	893
France	734	278	1,406	2,418	1.15%	629
2021						
United States	4,007	513	10,787	15,307	6.91%	8,459
United Kingdom	29	397	2,862	3,288	1.48%	1,393
France	367	189	1,589	2,145	0.97%	931

IV. Summary of loan loss experience

The following table shows an analysis of loan loss experience by domicile and industry of borrower for the fiscal years ended March 31, 2017, 2018, 2019, 2020 and 2021:

	2017	2018	2019	2020	2021
	((in billions of	yen, except j	percentages)	
Allowance for credit losses on loans at beginning of fiscal		100	210	205	
year	451	480	310	307	441
April 1,2020 adoption of CECL					156
Adjusted Balance at beginning of period	451	480	310	307	597
Provision (credit) for credit losses on loans	38	(126)	32	156	113
Charge-offs:					
Domestic:		<i>.</i>	,		10
Manufacturing	2	6	4	6	19
Construction and real estate	1		1	1	1
Services	3 6	5 12	2 10	2 16	4 10
Transportation and communications	1	12	10	10	3
Other industries	1		2		
Individuals	7	5	5	5	4
Total domestic	20	29	24	31	41
Total foreign	20 11	29 27	24 24	13	38
C					
Total charge-offs	31	56	48	44	79
Recoveries:					
Domestic:					
Manufacturing	1	1	1	1	1
Construction and real estate	2	1	1	20	
Services	1 5	2	1	1 4	2
Transportation and communications	4	1	3	4	Z
Banks and other financial institutions		1	_	_	_
Individuals	3	2	1	1	1
Total domestic	16	8	7	27	4
Total foreign	10	7	7	1	10
Total recoveries	26	15	14	28	14
Net charge-offs	5	41	34	16	65
Others (Note)	(4)	(3)	(1)	(6)	6
Balance at end of fiscal year	480	310	307	441	651
Ratio of net charge-offs to average loans outstanding	0.01%	0.05%	0.04%	0.02%	0.07%
-					

Note: Others includes primarily foreign exchange translation.

The following table shows an allocation of the MHFG Group's allowance for credit losses by on loans domicile and industry of borrower at March 31, 2017, 2018, 2019, 2020 and 2021:

	20	17	20)18	20	019	20	20	20	21
	Amount	% of loans in each category to total loans	Amount		Amount		Amount		Amount	% of loans in each category to total loans
				(in billion	s of yen,	except per	centages)		
Domestic:	201	10 500		0 7 4 6		11 500	105	11 100		10 11 0
Manufacturing		10.59%		9.74%		11.52%		11.10%		12.41%
Construction and real estate	20	9.40%		9.68%		10.79%		10.95%		11.82%
Services	28	5.62%	6 20	5.88%	23	6.05%	34	6.84%	90	7.22%
Wholesale and retail	63	6.22%	6 52	6.11%	48	6.22%	69	5.95%	56	6.04%
Transportation and										
communications	10	4.33%	6 10	4.34%	17	4.45%	12	4.37%	31	4.38%
Banks and other financial										
institutions	13	4.96%	6 20	5.41%	4	5.24%	6	5.29%	21	5.29%
Other industries (Note)	6	15.72%	67	16.61%	11	9.44%	14	8.66%	19	8.80%
Individuals	34	13.10%	6 25	12.35%	20	11.88%	20	10.75%	75	10.12%
Mortgage loans	27	12.08%	6 19	11.29%	15	10.79%	13	9.77%	67	9.23%
Other	7	1.02%	6 _6	1.06%	5	1.09%	7	0.98%	8	0.89%
Total domestic	375	69.94%	6 236	70.12%	216	65.59%	330	63.91%	565	66.08%
Total foreign	105	30.06%	6 74	29.88%	91	34.41%	111	36.09%	86	33.92%
Total allowance for credit losses on										
loans	480	100.00%	6 <u>310</u>	100.00%	307	100.00%	441	100.00%	651	100.00%

Note: Other industries includes government and public institutions.

V. Deposits

The following table shows the average amount of, and the average rate on, the following deposit categories for the fiscal years ended March 31, 2019, 2020 and 2021:

	2019		2019 2020		2021	
	Average amount	Average rate	Average amount	Average rate	Average amount	Average rate
		(in billi	ons of yen, e	xcept percei	tages)	
Domestic offices:						
Noninterest-bearing demand deposits	22,116	%	23,219	%	26,604	%
Interest-bearing demand deposits	53,700	0.02%	57,080	0.02%	62,739	%
Time deposits	26,424	0.31%	21,943	0.36%	19,837	0.12%
Certificates of deposit	7,044	0.01%	8,120	0.01%	10,185	0.01%
Foreign offices:						
Noninterest-bearing demand deposits	1,750	%	2,093	%	2,112	%
Interest-bearing deposits, principally time						
deposits	20,169	1.93%	20,957	1.90%	24,573	0.44%
Certificates of deposit	6,524	1.99%	6,550	1.93%	6,497	0.41%
Total	137,727	0.45%	139,962	0.44%	152,547	0.11%

The total amounts of deposits by foreign depositors in domestic offices at March 31, 2019, 2020 and 2021 were \$1,625 billion, \$1,512 billion and \$1,298 billion, respectively.

At March 31, 2021, the balance and remaining maturities of time deposits and certificates of deposit issued by domestic offices in amounts of \$10 million (approximately US\$90 thousand at the Federal Reserve Bank of New York's noon buying rate on March 31, 2021) or more and the balances of these deposits issued by foreign offices in amounts of US\$100,000 or more are shown in the following table:

	Time deposits	Certificates of deposit	Total
)	
Domestic offices:			
Due in three months or less	5,480	8,870	14,350
Due after three months through six months	2,447	1,074	3,521
Due after six months through twelve months	2,893	501	3,394
Due after twelve months	1,038	154	1,192
Total	11,858	10,599	22,457
Foreign offices	14,979	6,594	21,573
Total	26,837	17,193	44,030

VI. Short-term borrowings

The following table shows certain additional information with respect to the MHFG Group's short-term borrowings for the fiscal years ended March 31, 2019, 2020 and 2021:

	2019	2020	2021
	(in billions o	f yen, except pe	rcentages)
Due to trust accounts:			
Average balance outstanding during the fiscal year	2,534	377	470
Maximum balance outstanding at any month-end during the fiscal			
year	4,125	452	618
Balance at end of fiscal year	312	250	381
Weighted average interest rate during the fiscal year	0.02%	0.15%	0.16%
Weighted average interest rate on balance at end of fiscal year	0.21%	0.22%	0.15%
Call money and funds purchased, and payables under repurchase			
agreements and securities lending transactions: Average balance outstanding during the fiscal year Maximum balance outstanding at any month-end during the fiscal	24,609	23,691	26,761
year	27,694	22,616	24,994
Balance at end of fiscal year	19,280	21,658	21,128
Weighted average interest rate during the fiscal year	1.60%	1.55%	0.21%
Weighted average interest rate on balance at end of fiscal year	1.53%	1.15%	0.11%
Other short-term borrowings:			
Average balance outstanding during the fiscal year	1,962	1,962	8,138
Maximum balance outstanding at any month-end during the fiscal	2 001	4.014	0.620
year	2,091	4,914	9,629
Balance at end of fiscal year	1,995	4,914	9,086
Weighted average interest rate during the fiscal year	1.67%	1.49%	0.22%
Weighted average interest rate on balance at end of fiscal year	1.99%	0.63%	0.12%

MIZUHO FINANCIAL GROUP, INC.

Index to Consolidated Financial Statements

muck to consolidated Financial Statements	Page
Consolidated Financial Statements of Mizuho Financial Group, Inc. and Subsidiaries	
Consolidated Balance Sheets as of March 31, 2020 and 2021	F-8
Consolidated Statements of Income for the fiscal years ended March 31, 2019, 2020 and 2021	F-10
Consolidated Statements of Comprehensive Income for the fiscal years ended March 31, 2019, 2020	
and 2021	F-11
Consolidated Statements of Equity for the fiscal years ended March 31, 2019, 2020 and 2021	F-12
Consolidated Statements of Cash Flows for the fiscal years ended March 31, 2019, 2020 and 2021	F-13
Notes to Consolidated Financial Statements	F-15

Report of Independent Registered Public Accounting Firm

To the Shareholders and the Board of Directors of Mizuho Financial Group, Inc.

Opinion on the Financial Statements

We have audited the accompanying consolidated balance sheets of Mizuho Financial Group, Inc. and subsidiaries (the "Company") as of March 31, 2021 and 2020, the related consolidated statements of income, comprehensive income, equity and cash flows for each of the three years in the period ended March 31, 2021, and the related notes (collectively referred to as the "consolidated financial statements"). In our opinion, the consolidated financial statements present fairly, in all material respects, the financial position of the Company at March 31, 2021 and 2020, and the results of its operations and its cash flows for each of the three years in the period ended March 31, 2021, in conformity with U.S. generally accepted accounting principles.

We also have audited, in accordance with the standards of the Public Company Accounting Oversight Board (United States) (PCAOB), the Company's internal control over financial reporting as of March 31, 2021, based on criteria established in Internal Control-Integrated Framework issued by the Committee of Sponsoring Organizations of the Treadway Commission (2013 framework) and our report dated July 2, 2021 expressed an unqualified opinion thereon.

Adoption of New Accounting Standard

As discussed in Notes 1 and 2 to the consolidated financial statements, the Company changed its method for accounting for credit losses in the year ended March 31, 2021. As explained below, auditing the Company's allowance for credit losses, was a critical audit matter.

Basis for Opinion

These financial statements are the responsibility of the Company's management. Our responsibility is to express an opinion on the Company's financial statements based on our audits. We are a public accounting firm registered with the PCAOB and are required to be independent with respect to the Company in accordance with the U.S. federal securities laws and the applicable rules and regulations of the Securities and Exchange Commission and the PCAOB.

We conducted our audits in accordance with the standards of the PCAOB. Those standards require that we plan and perform the audit to obtain reasonable assurance about whether the financial statements are free of material misstatement, whether due to error or fraud. Our audits included performing procedures to assess the risks of material misstatement of the financial statements, whether due to error or fraud, and performing procedures that respond to those risks. Such procedures included examining, on a test basis, evidence regarding the amounts and disclosures in the financial statements. Our audits also included evaluating the accounting principles used and significant estimates made by management, as well as evaluating the overall presentation of the financial statements. We believe that our audits provide a reasonable basis for our opinion.

Critical Audit Matters

The critical audit matters communicated below are matters arising from the current period audit of the financial statements that were communicated or required to be communicated to the audit committee and that: (1) relate to accounts or disclosures that are material to the financial statements and (2) involved our especially challenging, subjective or complex judgments. The communication of critical audit matters does not alter in any way our opinion on the consolidated financial statements, taken as a whole, and we are not, by communicating the critical audit matters below, providing separate opinions on the critical audit matters or on the accounts or disclosures to which they relate.

Allowance for Credit Losses

Description of the Matter The Company's loan portfolio and the associated allowance for credit losses (ACL) for the loan portfolio, were JPY 88,581 billion and JPY 651 billion as of March 31, 2021, respectively. As discussed in Notes 1 and 5 to the consolidated financial statements, the allowance for credit losses involves significant judgment on a number of matters including expectations of future economic conditions, assignment of obligor ratings, valuation of collateral, and the development of qualitative adjustments. When determining expected credit losses, a single forwardlooking macroeconomic scenario is considered over a reasonable and supportable forecast period. In terms of the internal risk ratings, for the corporate portfolio segment, the credit quality review process and the credit rating process serve as the basis for determining the allowance for credit losses on loans. Through such processes loans are categorized into groups to reflect the probability of default (PD), whereby the Company's management assesses the ability of borrowers to service their debt, taking into consideration current financial information, ability to generate cash, historical payment experience, analysis of relevant industry segments and current trends. For the retail portfolio segment, the different categories of past due status of loans are primarily utilized in the credit quality review and the credit rating processes as the basis for determining the allowance for credit losses on loans. The quantitative calculation covers expected credit losses over an instrument's expected life and is estimated by applying credit loss factors to the Company's estimated exposure at default (EAD). The credit loss factors incorporate the PD as well as the loss given default (LGD) based on the historical loss rates. To supplement the historical loss data for overseas obligors, external credit ratings such as S&P are also used to calculate the PD. The Company's methodology for determining the appropriate ACL on loans also

The company's methodology for determining the appropriate ACL on roans also considers the imprecision inherent in the methodologies used. As a result, the amounts determined under the methodologies described above are adjusted by management to consider the potential impact of other qualitative factors which include, but are not limited to, imprecision in macroeconomic scenario assumptions and emerging risks related to changes in the environment that are affecting specific portfolio segments. The Company incorporated the estimated impact of COVID-19 pandemic into the macroeconomic scenario by using assumptions such as anticipated business recovery period and current forecast for the growth rate of gross domestic product.

Auditing management's loan ACL estimate is challenging and complex due to the models used to estimate the PD, LGD and EAD which incorporate a forward-looking macroeconomic scenario and subjective nature of the qualitative factors which require auditor judgment. Therefore, professionals with specialized skills and knowledge as well as experience in the industry are necessary.

 How We Addressed the Matter in Our Audit
 We obtained an understanding, evaluated the design and tested the operating effectiveness of the controls over the Company's process for establishing the loan ACL, including management's controls over (i) selection and implementation of forward-looking macro-economic factors used in determining PD, LGD and EAD, (ii) expected loss models and methodologies used in quantitative calculations, including model validation, (iii) completeness and accuracy of key inputs and assumptions used in quantitative calculations and (iv) adjustments to reflect management's consideration of qualitative factors.

With the support of our specialists, we assessed the macro-economic scenario by, among other procedures, evaluating management's methodology and agreeing a

sample of key economic factors used to external sources. We also performed and considered the results of various sensitivity analyses and analytical procedures, including comparison of a sample of the key economic factors to alternative external sources, historical statistics and peer bank information.

With respect to expected loss models, with the support of our specialists, we evaluated model calculation design and re-performed the calculation for a sample of models. We also tested the appropriateness of key inputs and assumptions used in these models by agreeing a sample of inputs to internal sources, including historical loss statistics.

Regarding management's qualitative adjustments to the quantitative calculation, with support of our specialists, we evaluated the macro-economic factors and emerging risks related to changes in the environment impacting specific portfolio segments. We also evaluated and tested internal and external data used in the qualitative adjustments by agreeing significant inputs and underlying data to internal and external sources, when available, that corroborated or contradicted management's assumptions used in the qualitative adjustments.

We evaluated the overall loan ACL amount, including model estimates and qualitative adjustments to the quantitative calculation, and whether the ACL appropriately reflects expected credit losses on the loan portfolio. We reviewed peer-bank information, subsequent events and transactions including changes to the obligor ratings and other credit trends and considered whether they corroborate or contradict the Company's measurement of the ACL.

Valuation of Certain Level 3 Financial Instruments

Description of the Matter As described in Notes 1 and 27 to the consolidated financial statements, the Company carries various types of over-the-counter derivatives (equity related contracts, interest rate contracts, foreign exchange contracts, and credit-related contracts) and long-term debt instruments with embedded derivatives measured at fair value. The Company carried JPY 78 billion, JPY 66 billion and JPY 713 billion of derivative assets, derivative liabilities and long-term debt with embedded derivatives measured at fair value, respectively. These financial instruments are classified within Level 3 of the fair value hierarchy, which is defined as unobservable inputs that are supported by little or no market activity and that are significant to the fair value of the assets or liabilities, as of March 31, 2021. Management utilizes internally developed valuation models and unobservable inputs used by management to value these financial instruments include correlation and volatility.

Auditing management's determination of the valuation of certain level 3 financial instruments is challenging because the determination of certain significant unobservable inputs requires significant judgment and effort in performing procedures related to valuing these instruments.

 How We Addressed the Matter in Our Audit
 We obtained an understanding, evaluated the design and tested the operating effectiveness of the controls over the Company's derivatives and debt fair valuation processes. The controls tested included, but were not limited to, controls over significant inputs included in the fair value measurements and controls over the appropriateness of the valuation techniques utilized within the internally developed valuation models. Our audit procedures included, among others, evaluating the valuation techniques used, testing certain significant unobservable inputs used, comparing the Company's valuation inputs to independent, third-party market information, where available, and testing the mathematical accuracy of the Company's valuation calculation. We involved our specialists to evaluate certain significant unobservable inputs, the sensitivity of the inputs and the valuation techniques utilized within the internally developed valuation models.

/s/ Ernst & Young ShinNihon LLC

We have served as the Company's auditor for SEC reporting purposes since 2006, and as its Japanese statutory auditor since 2000, which included the years we served as joint auditors.

Tokyo, Japan July 2, 2021

Report of Independent Registered Public Accounting Firm

To the Shareholders and the Board of Directors of Mizuho Financial Group, Inc.

Opinion on Internal Control Over Financial Reporting

We have audited Mizuho Financial Group, Inc. and subsidiaries' internal control over financial reporting as of March 31, 2021, based on criteria established in Internal Control—Integrated Framework issued by the Committee of Sponsoring Organizations of the Treadway Commission (2013 framework) (the COSO criteria). In our opinion, Mizuho Financial Group, Inc. and subsidiaries (the Company) maintained, in all material respects, effective internal control over financial reporting as of March 31, 2021, based on the COSO criteria.

We also have audited, in accordance with the standards of the Public Company Accounting Oversight Board (United States) (PCAOB), the consolidated balance sheets of the Company as of March 31, 2021 and 2020, the related consolidated statements of income, comprehensive income, equity and cash flows for each of the three years in the period ended March 31, 2021, and the related notes and our report dated July 2, 2021 expressed an unqualified opinion thereon.

Basis for Opinion

The Company's management is responsible for maintaining effective internal control over financial reporting and for its assessment of the effectiveness of internal control over financial reporting included in the accompanying Management's Annual Report on Internal Control over Financial Reporting. Our responsibility is to express an opinion on the Company's internal control over financial reporting based on our audit. We are a public accounting firm registered with the PCAOB and are required to be independent with respect to the Company in accordance with the U.S. federal securities laws and the applicable rules and regulations of the Securities and Exchange Commission and the PCAOB.

We conducted our audit in accordance with the standards of the PCAOB. Those standards require that we plan and perform the audit to obtain reasonable assurance about whether effective internal control over financial reporting was maintained in all material respects.

Our audit included obtaining an understanding of internal control over financial reporting, assessing the risk that a material weakness exists, testing and evaluating the design and operating effectiveness of internal control based on the assessed risk, and performing such other procedures as we considered necessary in the circumstances. We believe that our audit provides a reasonable basis for our opinion.

Definition and Limitations of Internal Control Over Financial Reporting

A company's internal control over financial reporting is a process designed to provide reasonable assurance regarding the reliability of financial reporting and the preparation of financial statements for external purposes in accordance with generally accepted accounting principles. A company's internal control over financial reporting includes those policies and procedures that (1) pertain to the maintenance of records that, in reasonable detail, accurately and fairly reflect the transactions and dispositions of the assets of the company; (2) provide reasonable assurance that transactions are recorded as necessary to permit preparation of financial statements in accordance with generally accepted accounting principles, and that receipts and expenditures of the company are being made only in accordance with authorizations of management and directors of the company; and (3) provide reasonable assurance regarding prevention or timely detection of unauthorized acquisition, use, or disposition of the company's assets that could have a material effect on the financial statements.

Because of its inherent limitations, internal control over financial reporting may not prevent or detect misstatements. Also, projections of any evaluation of effectiveness to future periods are subject to the risk that controls may become inadequate because of changes in conditions, or that the degree of compliance with the policies or procedures may deteriorate.

/s/ Ernst & Young ShinNihon LLC

Tokyo, Japan July 2, 2021

CONSOLIDATED BALANCE SHEETS MARCH 31, 2020 AND 2021

	2020	2021
	(in million	ns of yen)
Assets:		
Cash and due from banks	2,325,139	1,600,555
Interest-bearing deposits in other banks	39,625,975	47,133,541
Call loans and funds sold	1,006,991	858,806
Receivables under resale agreements	18,580,919	11,623,438
Receivables under securities borrowing transactions	2,216,059	2,694,107
Trading account assets (including assets pledged that secured parties are permitted to sell or repledge of		
¥4,978,497 million in 2020 and ¥6,249,224 million in 2021)	28,092,871	26,753,109
Investments (Note 3):		
Available-for-sale securities (including assets pledged that secured parties are permitted to sell or		
repledge of ¥1,036,534 million in 2020 and ¥1,416,772 million in 2021)	19,112,952	27,853,035
Held-to-maturity securities (including assets pledged that secured parties are permitted to sell or		
repledge of ¥297,240 million in 2020 and ¥97,949 million in 2021)	862,031	887,149
Equity securities	3,256,717	3,785,916
Other investments	443,951	515,346
Loans (Notes 4 and 5)	87,528,088	88,580,867
Allowance for credit losses on loans	(440,855)	(650,849)
Loans, net of allowance	87,087,233	87,930,018
Premises and equipment—net (Note 6)	1,856,248	1,811,458
Due from customers on acceptances	167,764	237,348
Accrued income	323,632	316,834
Goodwill (Note 7)	92,997	92,695
Intangible assets (Note 7)	64,689	56,121
Deferred tax assets	136,713	44,970
Other assets (Note 12)	5,965,879	7,457,028
Total assets	211,218,760	221,651,474

The following table presents the assets of consolidated variable interest entities ("VIE"s), which are included in the consolidated balance sheets above. The assets in the table below can be used only to settle obligations of consolidated VIEs.

	2020	2021
	(in millions of yen)	
Assets of consolidated VIEs:		
Cash and due from banks	8,749	315
Interest-bearing deposits in other banks	61,439	46,143
Call loans and funds sold	422,304	269,030
Trading account assets	2,438,607	2,539,589
Investments	62,262	100,928
Loans, net of allowance	2,285,831	8,277,276
All other assets	535,954	540,124
Total assets	5,815,146	11,773,405

CONSOLIDATED BALANCE SHEETS—(Continued) MARCH 31, 2020 AND 2021

	2020	2021
	(in million	ns of yen)
ilities and equity:		
Deposits:		
Domestic:	20 100 042	20.010.202
Noninterest-bearing deposits	28,109,943	29,818,303
Interest-bearing deposits	86,651,036	92,037,375
Noninterest-bearing deposits	2,186,203	2,332,218
Interest-bearing deposits	28,001,485	26,822,708
Due to trust accounts	249,737	380,793
Call money and funds purchased	2,263,076	1,312,790
Payables under repurchase agreements (Note 29)	17,970,662	18,607,14
Payables under securities lending transactions (Note 29)	1,423,638	1,208,03
Other short-term borrowings (Note 11)	4,914,485	9,085,912
Trading account liabilities	12,416,785	10,877,538
Bank acceptances outstanding	12,410,785	237,34
	68,557	56,66
Income taxes payable	25,874	76,95
Deferred tax liabilities	23,874 249,344	194,30
1	249,344	194,30.
Long-term debt (including liabilities accounted for at fair value of $\pm 2,537,082$ million in 2020, and $\times 2,702,021$ million in 2021) (Netro 11 and 27)	10 246 152	11 706 47
¥ 2,703,021 million in 2021) (Notes 11 and 27)	10,346,152	11,706,47
Other liabilities (Note 12)	6,998,395	7,208,758
Total liabilities	202,043,136	211,963,317
Commitments and contingencies (Note 23)		
Equity:		
MHFG shareholders' equity:		
Common stock (Note 14)—no par value, authorized 4,800,000,000 shares in 2020 and 2021,		
and issued 2,539,249,894 shares in 2020 and 2021	5,827,500	5,826,86
Retained earnings	2,700,774	2,967,38
Accumulated other comprehensive income (loss), net of tax (Note 16)	(9,494)	318,114
Less: Treasury stock, at cost—Common stock 3,210,681 shares in 2020, and 3,889,782 shares		
in 2021	(6,415)	(7,124
Total MHFG shareholders' equity	8,512,365	9,105,238
Noncontrolling interests	663,259	582,919
C C		
	9,175,624	9,688,157
Total equity	211,218,760	221,651,474

The following table presents the liabilities of consolidated VIEs, which are included in the consolidated balance sheets above. The creditors or investors of the consolidated VIEs have no recourse to the MHFG Group, except where the Group provides credit enhancement through guarantees or other means.

	2020	2021
	(in million	s of yen)
Liabilities of consolidated VIEs:		
Payables under securities lending transactions	138,094	73,630
Other short-term borrowings	60,086	36,546
Trading account liabilities	34,205	58,935
Long-term debt	330,863	593,719
All other liabilities	948,715	954,599
Total liabilities	1,511,963	1,717,429

CONSOLIDATED STATEMENTS OF INCOME FOR THE FISCAL YEARS ENDED MARCH 31, 2019, 2020 AND 2021

Interest and dividend income: (in millions of yen) Laurs, including fees 1,381,553 1,380,828 1,018,766 Investments: 144,199 89,749 55,482 Dividends 88,289 76,150 56,847 Trading account lasses 211,749 221,983 226,6620 Call lours and funds sold 5,547 5,434 2,186 Receivables under resale agreements and securities borrowing transactions 224,862 271,598 42,350 Deposits 613,570 615,788 160,315 76,0115 78,830 1,829 Payabis under results agreements and securities lending transactions 33,131 29,813 18,432 Call money and funds purchased 11,121 88,830 1,829 Payabis under reportenses 33,313 29,813 18,432 Long-erm deth 223,761 201,138 46,7939 Net interest income 83,2045 358,862 746,7939 Net interest income 833,300 787,794 43,453 Long-erm deth 223,501 875,84		2019	2020	2021
Loams, including fees 1.381,553 1.380,828 1.018,766 Investments: 144,199 89,749 55,482 Dividends 882,899 76,150 55,847 Trading account assets 211,749 221,983 223,6620 Call loams and funds sold 55,477 5,434 2,186 Receivables under resule agreements and securities borrowing transactions 254,862 215,1172 1.456,556 Interest expense: 613,570 616,785 160,315 Total interest and dividend income 2207,443 2,151,172 1.456,556 Depositi		(i	in millions of yer	ı)
Inversit 144,199 89,749 55,482 Dividends 88,289 76,150 56,847 Trading account assets 211,749 221,983 235,620 Call loans and funds sold 5,547 5,434 2,186 Receivables under result agreements and securities borrowing transactions 254,862 271,598 42,350 Deposits in other banks 12,1244 105,430 44,305 Interest expense: 613,570 615,785 160,315 Trading account liabilities 49,660 52,395 52,682 Call money and funds purchased 11,121 8,380 54,655 Deposits 11,213 8,380 54,655 Other short-term borrowings 33,317 29,813 18,422 Long-term debt 23,3167 215,136 18,0026 Total interest expense 13,13,476 1271,381 467,039 Not interest income 89,3967 879,791 98,86,17 Provision (credit) for credit losses (Note 3 and 5) 32,459 152,020 112,776				
Dividends 88.289 76,150 56.847 Trading account assets 211,749 221,983 23.66.20 Call loans and funds sold 5.547 5.434 2.168 Receivables under result agreements and securities borrowing transactions 254.862 271,598 42.350 Deposits Total interest and dividend income 2.207,443 2.151,172 1.456,556 Interest expense: 613,570 615,785 160.315 Deposits of the purchase agreements and securities lending transactions 382,045 355.862 54.655 Other short-term borrowings 33.313 29.813 18.432 Long-term debt 223,767 205,156 180.026 Total interest expense 1.313,476 1.271,381 467,939 Net interest income 893,967 870,791 988,617 Net interest income after provision (credit losses (Note 2 and 5) .224,59 156,200 112,776 Net interest income after provision (credit losses) 861,508 723,591 875,841 Noninterest income after provision (credit losses) 614,502 20,556 <td< th=""><th></th><th>1,381,553</th><th>1,380,828</th><th>1,018,766</th></td<>		1,381,553	1,380,828	1,018,766
Trading account assets 211,749 221,983 226,620 Call loans and funds sold 55,547 5,547 5,44 2,186 Receivables under resule agreements and securities borrowing transactions 224,862 271,598 42,350 Deposits fotal interest and dividend income 2,207,443 2,151,172 1,456,556 Interest expense: 9,000 52,955 52,682 7,830 1,829 Payables under repurchase agreements and securities lending transactions 382,045 358,862 54,655 Other short-term borrowings 33,313 29,813 18,432 180,026 Total interest expense 1,313,476 1,271,381 667,939 Net interest income 893,967 879,791 988,617 Provision (credit) for credit losses (Note 3 and 5) 32,459 156,200 112,776 Not interest income 4 833,967 879,791 988,617 Provision (credit) for credit losses (Note 2 and 5) 853,209 867,885 912,584 Not interest income 4 120,516 122,751 875,841		,	,) -
Call loams and funds sold 5,547 5,4362 271,598 42,330 Deposits in other banks 121,244 105,430 44,305 Total interest and dividend income 2,207,443 2,151,172 1,456,556 Interest expense: 613,570 615,785 160,315 Trading account liabilities 49,660 52,955 52,682 Call money and funds purchased 11,121 8,830 1,832 Deposits 013,5767 2021,316 180,026 Total interest expense: 1,313,476 1,271,381 467,939 Net interest income 893,967 879,791 988,617 Provision (credit) for credit losses (Note 3 and 5) 32,459 156,200 112,776 Net interest income after provision (credit) for credit losses 861,508 723,591 875,841 Noninterest income after provision income 853,290 867,885 912,684 Foreign exchange gains (losses)—net (Note 26) 328,841 745,592 120,596 Investment gains (losses)—net (Note 26) 328,841 745,592 120,596		· · ·	· · · · ·)
Receivables under resale agreements and securities borrowing transactions 254.862 271.598 42.350 Total interest and divided income 2.207.443 2.151.172 1.456.556 Interest expense: 613.570 615.785 160.315 Call money and funds purchased 11.121 8.830 1.829 Payables under repurchase agreements and scurities lending transactions 382.045 358.862 54.655 Other schort-term borrowings 33.313 29.813 18.432 Long-term debt 223.767 205.136 180.026 Not interest income 893.967 879.791 998.617 Provision (credit) for credit losses (Note 2 and 5) 32.459 156.200 112.776 Nonitterest income (Agreenent (Note 26) 32.841 745.692 12.050 Interest and dividend investes—net (3.442) 31.032 (2.2032) Fee and commission income 853.200 867.885 912.684 Foreign exchange gains (losses)—net (Note 26) 32.841 745.692 120.595 Investmet gains (losses)—net (Note 26) 32.841 745.692		,		,
Deposits in other banks 121.244 105.430 44.305 Total interest and dividend income 2.207.443 2.151.172 1.456.556 Interest expense: 613.576 615.785 160.315 Trading account liabilities 49.660 52.955 52.682 Payables under repurchase agreements and securities lending transactions 382.045 358.862 54.655 Other short-term borrowings 223.767 205.136 180.026 Total interest expense: 1.313.476 1.271.381 467.939 Net interest income flow for credit losses (Note 3 and 5) 32.459 156.200 112.776 Not interest income flow for credit losses 861.508 723.591 887.841 Noninterest income flow for credit losses 615.387 912.684 120.264 Fee and commission income 853.2900 867.885 912.684 Foreign exchange gains (losses)—net (Note 26) 32.841 745.692 120.596 Inverstemer gains (losses)—net (Note 26) 32.841 745.692 120.596 Inverstemer gains (losses)—net (Note 26) 32.841 745.692 </td <td></td> <td>· · ·</td> <td>· · · · ·</td> <td>· · ·</td>		· · ·	· · · · ·	· · ·
Total interest and dividend income 2,207,443 2,151,172 1,456,556 Interest expense: 613,570 613,570 615,785 160,315 Trading account liabilities 49,660 52,955 52,682 Call morey and funds purchased 11,121 8,830 1,829 Payables under repurchase agreements and scurities lending transactions 382,045 358,862 54,655 Other short-term borrowings 33,313 29,813 18,432 Long-term debt 223,767 205,136 180,026 Total interest expense 1,313,470 12,71,381 467,939 Net interest income (new consets (Note 3 and 5) 32,459 156,200 112,276 Nonitterest income After provision (credit) for credit losses (Note 2 and 5) 32,841 745,692 12,056 Inversent agains (losses)-net (Note 26) 93,577 44,345 89,267 737,91 99,850,576 Total noninterest income 853,290 867,885 912,684 745,692 120,596 Inversent agains (losses)-net (Note 26) 32,8,441 745,692 120,596 12,958 </td <td></td> <td>· · ·</td> <td></td> <td>· · ·</td>		· · ·		· · ·
Interest expense: 613.570 613.785 160.315 Trading account liabilities 613.570 615.785 160.315 Call money and funds purchased 11.121 8.830 1.829 Payables under repurchase agreements and securities lending transactions 382.045 588.862 54.655 Other short-term borrowings 333.313 29.813 184.352 Long-term debt 223.767 205.136 180.026 Total interest expense 1.313.476 1.271.381 467.939 Net interest income 893.967 879.791 988.617 Provision (credit) for credit losses (Note 3 and 5) 32.459 185.200 112.276 Net interest income after provision (credit) for credit losses 861.508 723.591 875.841 Noninterest income (Note 25): Trading account gains (losses)net: 328.481 745.692 120.596 Investment gains (losses)net: (384.2) 31.032 (22.032) 657.391) 850.567 Debt securities (155.947) (557.391) 850.567 71.215 73.928 52.066 <	Deposits in other banks	121,244	105,430	44,305
Deposits 613.570 615.785 160.315 Trading account liabilities 49,660 52.955 52.682 Payables under repurchase agreements and securities lending transactions 332.045 538.862 54.655 Other short-term borrowings 33.313 29.813 18.432 Long-tern debt 223.776 206.136 180.026 Total interest expense 1.313.476 1.271.381 467.939 Net interest income 893.967 879.791 988.617 Provision (credit for credit losses (Note 3 and 5) 32.459 156.200 112.776 Nei interest income after provision (credit) for credit losses 861.508 723.591 875.841 Noninterest income (Note 25): Fee and commission income 853.290 867.885 912.684 Fooreign exchange gains (losses)—net (Note 26) 33.577 443.45 89.267 Investment gains (losses)—net (Note 26) 32.841 745.692 120.596 Investment gains (losses)—net (Note 26) 32.841 745.692 120.596 Investment gains (losses)—net (Note 26) 32.841 745.692 120.596 Investment gains (losses) of equity		2,207,443	2,151,172	1,456,556
Trading account liabilities 49,660 52,955 52,682 Call money and funds purchased 11,121 8,830 18,83 Other short-term borrowing 33,313 29,813 18,432 Long-term debt 223,767 205,136 180,026 Total interest expense 1,313,476 1,271,381 467,939 Net interest income 893,967 879,791 988,617 Provision (credit) for credit losses (Note 3 and 5) 32,4459 156,200 112,776 Net interest income after provision (credit) for credit losses 861,508 723,591 875,841 Noninterest income after provision income 853,200 867,885 912,684 Foreign exchange gains (losses)—net (Note 26) 93,577 44,345 89,267 Trading account gains (losses)—net (Note 26) 93,577 44,345 89,267 Trading account gains (losses)—net (Note 26) 93,577 44,345 89,267 Trading account gains (losses)—net (Note 26) 93,577 44,345 89,267 Trading account gains (losses)—net (Note 26) 93,577 44,345 89,267 Trading account gains (losses) – net: (155,947)		(12.570	(15 705	1(0.215
Call money and funds purchased 1.121 8.830 1.829 Payables under repurchase agreements and securities lending transactions 332.045 358.862 54.655 Other short-term borrowings 33.313 29.813 18.432 Long-term debt 223.767 205.136 180.026 Total interest expense 1313.476 1.271.381 467.939 Net interest income 893.967 879.791 988.617 Provision (credit) for credit losses (Note 3 and 5) 32.459 155.200 112.776 Noninterest income after provision (credit) for credit losses 861.508 723.591 875.841 Noninterest income after provision (credit) for credit losses 93.207 44.345 89.267 Trading account gains (losses)—net (Note 26) 328.841 745.692 120.596 Investment gains (losses)—net (Note 26) 328.841 745.692 120.596 Investment gains (losses)—net (Note 26) 328.481 745.692 120.596 Investment gains (losses) of equity method investees—net 29.172 34.012 31.032 (22.035) Equity in earnings (losses) of equity method investees—net 1.222.371 1.307.740		· · · · · ·	,	,
Payables under repurchase agreements and securities lending transactions 332,045 358,862 54,655 Other short-term borrowings 33,313 29,813 18,432 Long-term debt 223,767 205,136 180,026 Total interest expense 1,313,476 1,271,381 467,939 Net interest income 833,967 879,791 988,617 Provision (credit) for credit losses (Note 3 and 5) 32,459 156,200 112,776 Net interest income (Note 25): 861,508 723,591 875,841 Free and commission income 853,200 867,885 912,684 Foreign exchange gains (losses)—net (Note 26) 93,577 44,345 89,267 Trading account gains (losses)—net (Note 26) 328,841 745,692 120,596 Investment gains (losses)—net (Note 26) 328,841 745,692 120,596 Investment gains (losses) of equity method investees—net 29,172 34,012 31,027 Gains on disposal of permises and equipment 51,452 2,583 7,125 Other noninterest income 1,222,371 1,307,740	e	,	· · · · ·	· · ·
Other short-term borrowings 18,432 Long-term debt 223,767 205,136 180,026 Total interest expense 1,313,476 1,271,381 467,939 Net interest income 893,967 879,791 988,617 Provision (credit) for credit losses (Note 3 and 5) 32,459 1556,200 112,776 Net interest income after provision (credit) for credit losses 861,508 723,591 875,841 Noninterest income (Note 25): Fee and commission income 833,200 867,885 912,684 Foreign exchange gains (losses)—net (Note 26) 323,871 443,45 89,267 Trading account gains (losses)—net (Note 26) 328,841 745,692 120,596 Investmeting alms (losses)—net: (13,842) 31,032 (22,032) Equity is earning (losses) of equity method investees—net 29,172 34,012 31,027 Gains on disposal of premises and equipment 5,145 2,583 7,125 Other noninterest income 12,223,711 1,307,740 2,041,320 Noninterest expenses: 682,645 677,332 685,692		,		,
Long-term debt 223,767 205,136 180,026 Total interest expense 1,313,476 1,271,381 467,939 Net interest income 893,967 879,791 988,617 Provision (credit) for credit losses (Note 3 and 5) 32,459 115,6200 112,776 Net interest income after provision (credit) for credit losses 861,508 723,591 875,841 Noninterest income (Note 25): 867,885 912,684 Foreign exchange gains (losses)—net (Note 26) 93,577 44,345 89,267 Trading account gains (losses)—net (Note 26) 328,841 745,692 120,596 Investment gains (losses)—net: (3,842) 31,032 (22,032) Equity scurities (155,947) (557,391) 850,567 Equity scurities (155,947) (557,391) 850,567 Gains on disposal of premises and equipment 5,1125 31,032 (22,032) Equity scurities (38,242) 31,032 (24,032) Mointerest income 72,135 139,582 52,086 General and admininstrative expenses 682,645			· · · · ·	· · ·
Total interest expense 1,313,476 1,271,381 467,939 Net interest income 893,967 879,791 988,617 Provision (credit) for credit losses (Note 3 and 5) 32,459 156,200 112,776 Noninterest income after provision (credit) for credit losses 861,508 723,591 875,841 Noninterest income (Note 25): Fee and commission income 853,290 867,885 912,684 Foreig exchange gains (losses)—net (Note 26) 328,841 745,692 120,596 Investment gains (losses)—net (Note 26) 328,841 745,692 120,596 Investment gains (losses)—net (Note 26) 328,841 745,692 120,596 Investment gains (losses) of equity method investees—net 29,172 34,012 31,032 (22,032) Equity in earning (losses) of equity method investees—net 29,172 34,012 31,027 Gains on disposal of premises and equipment 5,145 2,583 7,125 Other noninterest income 1,222,371 1,307,740 2,041,320 Noninterest expenses: 682,645 677,332 685,692 General and adm				
Net interest income 893,967 879,791 988,617 Provision (credit) for credit losses (Note 3 and 5) 32,459 156,200 112,776 Net interest income after provision (credit) for credit losses 861,508 723,591 875,841 Noninterst income (Note 25): 861,508 723,591 875,841 Fee and commission income 853,200 867,885 912,684 Foreign exchange gains (losses)—net (Note 26) 328,841 745,692 120,596 Investment gains (losses)—net: (3,842) 31,032 (22,032) Equity securities (155,947) (557,391) 850,567 Equity in earnings (losses) of equity method investees—net 29,172 34,012 31,027 Gains on disposal of premises and equipment 5,145 2,583 7,125 Other noninterest income 72,135 139,582 52,086 Total noninterest income 1,222,371 1,307,740 2,041,320 Noninterest expenses: 682,645 677,332 685,692 General and administrative expenses on off-balance-sheet instruments (8,069) 19,262	Long-term debt	223,767	205,136	180,026
Provision (credit) for credit losses (Note 3 and 5) 32,459 156,200 112,776 Net interest income after provision (credit) for credit losses 861,508 723,591 875,841 Noninterest income (Note 25): 853,290 867,885 912,684 Fee and commission income 853,290 867,885 912,684 Foreign exchange gains (losses)—net (Note 26) 33,577 44,345 89,267 Trading account gains (losses)—net: (3,842) 31,032 (22,032) Equity securities (155,947) (557,391) 880,567 Gains on disposal of premises and equipment 5,145 2,583 7,125 Other noninterest income 12,22,371 1,307,740 2,041,320 Noninterest expenses: 20,712 34,012 31,027 Salaries and employce benefits 682,645 677,332 685,692 General and administrative expenses 20,711 1,307,740 2,041,320 Noninterest expenses: 1189,722 144,851 206,470 Occupancy expenses 207,814 214,851 206,470 Other noninterest expenses 106,079 122,888 104,007	-			
Net interest income after provision (credit) for credit losses 861,508 723,591 875,841 Noninterest income (Note 25): Fee and commission income 853,290 867,885 912,684 Foreign exchange gains (losses)—net (Note 26) 93,577 44,345 89,267 Trading account gains (losses)—net (Note 26) 328,841 745,692 120,596 Investment gains (losses)—net: (155,947) (557,391) 850,567 Equity is carrings (losses) of equity method investes—net (29,172) 34,012 31,027 Gains on disposal of premises and equipment 5,145 2,583 7,125 Other noninterest income 721,351 139,582 52,086 Total noninterest income 721,351 139,582 52,086 Salaries and employee benefits 682,645 677,332 685,692 General and administrative expenses 207,814 214,851 206,470 Provision (credit) for credit losses on off-balance-sheet instruments (8,969) 19,262 18,007 Other noninterest expenses 199,722 194,010 190,489 102,8764		,	· · · · ·	
Noninterest income (Note 25): Image: Comparison income S53,290 867,885 912,684 Foreign exchange gains (losses)—net (Note 26) 93,577 44,345 89,267 Trading account gains (losses)—net (Note 26) 93,577 44,345 89,267 Trading account gains (losses)—net (Note 26) 328,841 745,692 120,596 Investment gains (losses)—net: (155,947) (557,391) 850,567 Equity is carnings (losses) of equity method investees—net 29,172 34,012 31,027 Gains on disposal of premises and equipment 5,145 2,583 7,125 Other noninterest income 1,222,371 1,307,740 2,041,320 Noninterest expenses: 207,814 214,882 25,046 Salaries and employee benefits 682,645 677,332 685,692 General and administrative expenses 207,814 214,851 206,470 Fee and commission expenses 207,814 214,851 206,470 Fee and commission expenses 189,722 194,010 190,489 Provision (credit) for credit losses on off-balance-sheet instruments	Provision (credit) for credit losses (Note 3 and 5)	32,459	156,200	112,776
Fee and commission income 853,290 867,885 912,684 Foreign exchange gains (losses)—net (Note 26) 93,577 44,345 89,267 Trading account gains (losses)—net (Note 26) 328,841 745,692 120,596 Investment gains (losses)—net: 328,841 745,692 120,596 Debt securities (155,947) (557,391) 850,567 Equity in earnings (losses) of equity method investees—net 29,172 34,012 31,022 Gains on disposal of premises and equipment 5,144 2,583 7,125 Other noninterest income 1,222,371 1,307,740 2,041,320 Noninterest expenses: 761,528 649,498 623,732 Occupancy expenses 207,814 214,851 206,470 Solaries and employce benefits 682,645 677,332 685,692 General and administrative expenses 207,814 214,851 206,470 Voler onointerest expenses 166,079 122,888 164,007 Other noninterest expenses 166,079 122,888 164,007 Other noninterest expenses 1998,819 1,877,841 1,888,397 <	· · · · · · · · · · · · · · · · · · ·	861,508	723,591	875,841
Foreign exchange gains (losses)—net (Note 26) 93,577 44,345 89,267 Trading account gains (losses)—net (Note 26) 328,841 745,692 120,596 Investment gains (losses)—net (Note 26) 328,841 745,692 120,596 Debt securities (155,947) (557,391) 850,567 Equity in earnings (losses) of equity method investees—net 29,172 34,012 31,022 Gains on disposal of premises and equipment 5,145 2,583 7,125 Other noninterest income 72,135 139,582 52,086 Total noninterest income 1,222,371 1,307,740 2,041,320 Noninterest expenses: 682,645 677,332 685,692 General and administrative expenses 761,528 649,498 623,732 Occupancy expenses 207,814 214,851 206,470 Other noninterest expenses 189,722 194,010 190,489 Provision (credit) for credit losses on off-balance-sheet instruments (8,969) 19,262 18,007 Other noninterest expenses 1998,819 1,877,841 1,888,397 Income before income tax expense 9,335 47,1		0.50.000	0.67.005	010 (01
Trading account gains (losses)—net (Note 26) 328,841 745,692 120,596 Investment gains (losses)—net (Note 26) (3,842) 31,032 (22,032) Equity securities (155,947) (557,391) 850,567 Equity in earnings (losses) of equity method investees—net 29,172 34,012 31,027 Gains on disposal of premises and equipment 5,145 2,583 7,125 Other noninterest income 72,135 139,582 52,086 Total noninterest income 1,222,371 1,307,740 2,041,320 Noninterest expenses: 682,645 677,332 685,692 General and administrative expenses 761,528 649,498 623,732 Occupancy expenses 189,722 194,010 190,489 Provision (credit) for credit losses on off-balance-sheet instruments (8,969) 19,262 18,007 Other noninterest expenses 166,079 122,888 164,007 1002,8,764 Income before income tax expenses 1,998,819 1,877,841 1,888,397 Income before income tax expenses 1,998,819 1,877,841 1,888,397 Income before income tax expense		· · ·	· · · · ·	· · ·
Investment gains (losses)—net: (3,842) 31,032 (22,032) Equity securities (155,947) (557,391) 850,567 Equity in earnings (losses) of equity method investees—net 29,172 34,012 31,027 Gains on disposal of premises and equipment 5,145 2,583 7,125 Other noninterest income 72,135 139,582 52,086 Total noninterest income 1,222,371 1,307,740 2,041,320 Noninterest expenses: 682,645 677,332 685,692 General and administrative expenses 761,528 649,498 623,732 Occupancy expenses 207,814 214,851 206,470 Fee and commission expenses 189,722 194,010 190,489 Provision (credit) for credit losses on off-balance-sheet instruments (8,969) 19,262 18,007 Other noninterest expenses 166,079 122,888 164,007 Total noninterest expenses 199,819 1.877,841 1.888,397 Income before income tax expense 85,060 153,490 1.028,764 Income tax expense (Note 19) 9,335 47,175 210,716 <td></td> <td>,</td> <td>,</td> <td>,</td>		,	,	,
Equity securities (155,947) (557,391) 850,567 Equity in earnings (losses) of equity method investees—net 29,172 34,012 31,027 Gains on disposal of premises and equipment 5,145 2,583 7,125 Other noninterest income 72,135 139,582 52,086 Total noninterest income 1,222,371 1,307,740 2,041,320 Noninterest expenses: 682,645 677,332 685,692 General and administrative expenses 761,528 649,498 623,732 Occupancy expenses 207,814 214,851 206,470 Fee and commission expenses 189,722 194,010 190,489 Provision (credit) for credit losses on off-balance-sheet instruments (8,699) 19,262 18,007 Other noninterest expenses 166,079 122,888 164,007 Total noninterest expenses 1,998,819 1,877,841 1,888,397 Income before income tax expense 85,060 153,490 1,028,764 Income tax expense (Note 19) 9,335 47,175 210,716 Net income 75,725 106,315 818,048 <		328,841	745,692	120,596
Equity in earnings (losses) of equity method investees—net 29,172 34,012 31,027 Gains on disposal of premises and equipment 5,145 2,583 7,125 Other noninterest income 72,135 139,582 52,086 Total noninterest income 1,222,371 1,307,740 2,041,320 Noninterest expenses: 682,645 677,332 685,692 General and administrative expenses 207,814 214,851 206,470 Fee and commission expenses 189,722 194,010 190,489 Provision (credit) for credit losses on off-balance-sheet instruments (8,969) 19,262 18,007 Other noninterest expenses 166,079 122,888 164,007 Total noninterest expenses 166,079 122,888 164,007 Total noninterest expenses 166,079 122,888 164,007 Income tax expense (Note 19) 9,335 47,175 210,716 Net income 75,725 106,315 818,048 Less: Net income (loss) attributable to noncontrolling interests 84,471 150,195 581,765 Earnings per common share 33,30 59,19 229,27<	Debt securities	(3,842)	31,032	(22,032)
Gains on disposal of premises and equipment 5,145 2,583 7,125 Other noninterest income 72,135 139,582 52,086 Total noninterest income 1,222,371 1,307,740 2,041,320 Noninterest expenses: 682,645 677,332 685,692 General and administrative expenses 761,528 649,498 623,732 Occupancy expenses 207,814 214,851 206,470 Fee and commission expenses 189,722 194,010 190,489 Provision (credit) for credit losses on off-balance-sheet instruments (8,969) 19,262 18,007 Other noninterest expenses 166,079 122,888 164,007 Total noninterest expenses 1,998,819 1,877,841 1,888,397 Income before income tax expense 1,998,819 1,877,841 1,888,397 Income tax expense (Note 19) 9,335 47,175 210,716 Net income 75,725 106,315 818,048 Less: Net income (loss) attributable to noncontrolling interests (8,746) (43,880) 236,283 Net income attributable to MHFG shareholders 33,31 59,19 229,2		(155,947)	(557,391)	850,567
Other noninterest income 72,135 139,582 52,086 Total noninterest income 1,222,371 1,307,740 2,041,320 Noninterest expenses: 682,645 677,332 685,692 General and administrative expenses 761,528 649,498 623,732 Occupancy expenses 207,814 214,851 206,470 Fee and commission expenses 189,722 194,010 190,489 Provision (credit) for credit losses on off-balance-sheet instruments (8,969) 19,262 18,007 Other noninterest expenses 1,998,819 1,877,841 1,888,397 Income before income tax expense 1,998,819 1,877,841 1,888,397 Income before income tax expense 85,060 153,490 1,028,764 Income		29,172	34,012	31,027
Total noninterest income 1,222,371 1,307,740 2,041,320 Noninterest expenses: Salaries and employce benefits 682,645 677,332 685,692 General and administrative expenses 761,528 649,498 623,732 Occupancy expenses 207,814 214,851 206,470 Fee and commission expenses 207,814 214,851 206,470 Provision (credit) for credit losses on off-balance-sheet instruments (8,969) 19,262 18,007 Other noninterest expenses 166,079 122,888 164,007 Total noninterest expenses 1,998,819 1,877,841 1,888,397 Income before income tax expense 85,060 153,490 1,028,764 Income tax expense (Note 19) 9,335 47,175 210,716 Net income (loss) attributable to noncontrolling interests (8,746) (43,880) 236,283 Net income per common share 33.31 59,19 229,27 Diluted net income per common share 33.31 59,19 229,27 Diluted net income per common share 33.30 59,19	Gains on disposal of premises and equipment	5,145	2,583	7,125
Noninterest expenses: 682,645 677,332 685,692 General and administrative expenses 761,528 649,498 623,732 Occupancy expenses 207,814 214,851 206,470 Fee and commission expenses 207,814 214,851 206,470 Fee and commission expenses 189,722 194,010 190,489 Provision (credit) for credit losses on off-balance-sheet instruments (8,669) 19,262 18,007 Other noninterest expenses 166,079 122,888 164,007 Total noninterest expenses 1,998,819 1,877,841 1,888,397 Income before income tax expense 85,060 153,490 1,028,764 Income Lax expense (Note 19) 9,335 47,175 210,716 Net income 75,725 106,315 818,048 Less: Net income (loss) attributable to noncontrolling interests (8,746) (43,880) 236,283 Net income attributable to MHFG shareholders 33.31 59,19 229,27 Diluted net income per common share 33.30 59,19 229,27 D	Other noninterest income	72,135	139,582	52,086
Salaries and employee benefits 682,645 677,332 685,692 General and administrative expenses 761,528 649,498 623,732 Occupancy expenses 207,814 214,851 206,470 Fee and commission expenses 189,722 194,010 190,489 Provision (credit) for credit losses on off-balance-sheet instruments (8,969) 19,262 18,007 Other noninterest expenses 166,079 122,888 164,007 Total noninterest expenses 1,998,819 1,877,841 1,888,397 Income before income tax expense 85,060 153,490 1,028,764 Income tax expense (Note 19) 9,335 47,175 210,716 Net income 75,725 106,315 818,048 Less: Net income (loss) attributable to noncontrolling interests (8,746) (43,880) 236,283 Net income per common share 33.31 59.19 229.27 Diluted net income per common share 33.30 59.19 229.27 Diluted net income per common share 33.30 59.19 229.27	Total noninterest income	1,222,371	1,307,740	2,041,320
General and administrative expenses 761,528 649,498 623,732 Occupancy expenses 207,814 214,851 206,470 Fee and commission expenses 189,722 194,010 190,489 Provision (credit) for credit losses on off-balance-sheet instruments (8,969) 19,262 18,007 Other noninterest expenses 166,079 122,888 164,007 Total noninterest expenses 1,998,819 1,877,841 1,888,397 Income before income tax expense 9,335 47,175 210,716 Net income 9,335 47,175 210,716 Net income (loss) attributable to noncontrolling interests (8,746) (43,880) 236,283 Net income per common share (Note 18): (in yen) 581,765 581,765 Earnings per common share 33.31 59,19 229,27 Diluted net income per common share 33.30 59,19 229,27 Diluted net income per common share 33.30 59,19 229,26 Dividends per share: 0 - - -				
Occupancy expenses 207,814 214,851 206,470 Fee and commission expenses 189,722 194,010 190,489 Provision (credit) for credit losses on off-balance-sheet instruments (8,969) 19,262 18,007 Other noninterest expenses 166,079 122,888 164,007 Total noninterest expenses 1,998,819 1,877,841 1,888,397 Income before income tax expense 9,335 47,175 210,716 Net income 75,725 106,315 818,048 Less: Net income (loss) attributable to noncontrolling interests (8,746) (43,880) 236,283 Net income per common share (Note 18): (in yen) 59,19 229,27 Diluted net income per common share 33.31 59,19 229,27 Dividends per share: Class XI preferred stock - - -	Salaries and employee benefits	682,645	677,332	685,692
Fee and commission expenses 189,722 194,010 190,489 Provision (credit) for credit losses on off-balance-sheet instruments (8,969) 19,262 18,007 Other noninterest expenses 166,079 122,888 164,007 Total noninterest expenses 1,998,819 1,877,841 1,888,397 Income before income tax expense 9,335 47,175 210,716 Net income 9,335 47,175 210,716 Net income 75,725 106,315 818,048 Less: Net income (loss) attributable to noncontrolling interests (8,746) (43,880) 236,283 Net income attributable to MHFG shareholders 84,471 150,195 581,765 Earnings per common share (Note 18): (in yen) 33.30 59.19 229.27 Diluted net income per common share 33.30 59.19 229.27 Dividends per share: Class XI preferred stock - - -	General and administrative expenses	· · ·	· · · · ·	· · ·
Provision (credit) for credit losses on off-balance-sheet instruments (8,969) 19,262 18,007 Other noninterest expenses 166,079 122,888 164,007 Total noninterest expenses 1,998,819 1,877,841 1,888,397 Income before income tax expense 85,060 153,490 1,028,764 Income tax expense (Note 19) 9,335 47,175 210,716 Net income 75,725 106,315 818,048 Less: Net income (loss) attributable to noncontrolling interests (8,746) (43,880) 236,283 Net income attributable to MHFG shareholders 84,471 150,195 581,765 Earnings per common share (Note 18): (in yen) 229,27 Diluted net income per common share 33.30 59,19 229,27 Dividends per share: Class XI preferred stock - - -	Occupancy expenses	,	,	,
Other noninterest expenses 166,079 122,888 164,007 Total noninterest expenses 1,998,819 1,877,841 1,888,397 Income before income tax expense 9,335 47,175 210,716 Income tax expense (Note 19) 9,335 47,175 210,716 Net income 75,725 106,315 818,048 Less: Net income (loss) attributable to noncontrolling interests (8,746) (43,880) 236,283 Net income attributable to MHFG shareholders 84,471 150,195 581,765 Earnings per common share (Note 18): (in yen) 33.31 59,19 229,27 Diluted net income per common share 33.30 59,19 229,27 Dividends per share: Class XI preferred stock - - -		· · ·	· · · · ·	· · ·
Total noninterest expenses 1,998,819 1,877,841 1,888,397 Income before income tax expense 9,335 47,175 210,716 Income tax expense (Note 19) 9,335 47,175 210,716 Net income 75,725 106,315 818,048 Less: Net income (loss) attributable to noncontrolling interests (8,746) (43,880) 236,283 Net income attributable to MHFG shareholders 84,471 150,195 581,765 Earnings per common share (Note 18): (in yen) 33.31 59.19 229.27 Diluted net income per common share 33.30 59.19 229.26 229.26 Dividends per share: Class XI preferred stock — — — — —				
Income before income tax expense 1	Other noninterest expenses	166,079	122,888	164,007
Income tax expense (Note 19) 9,335 47,175 210,716 Net income 75,725 106,315 818,048 Less: Net income (loss) attributable to noncontrolling interests (8,746) (43,880) 236,283 Net income attributable to MHFG shareholders 84,471 150,195 581,765 Earnings per common share (Note 18): (in yen) 59.19 229.27 Diluted net income per common share 33.30 59.19 229.26 Dividends per share: Class XI preferred stock — — —	Total noninterest expenses	1,998,819	1,877,841	1,888,397
Net income 75,725 106,315 818,048 Less: Net income (loss) attributable to noncontrolling interests (8,746) (43,880) 236,283 Net income attributable to MHFG shareholders 84,471 150,195 581,765 Earnings per common share (Note 18): (in yen) 59,19 229,27 Diluted net income per common share 33.30 59,19 229,27 Dividends per share: 0 - - -	Income before income tax expense	85,060	153,490	1,028,764
Less: Net income (loss) attributable to noncontrolling interests(8,746)(43,880)236,283Net income attributable to MHFG shareholders84,471150,195581,765Earnings per common share (Note 18): Basic net income per common share(in yen)229,27Diluted net income per common share33.3059.19229,27Dividends per share: Class XI preferred stock–––	Income tax expense (Note 19)			210,716
Net income attributable to MHFG shareholders84,471150,195581,765Earnings per common share (Note 18): Basic net income per common share(in yen) 33.31229.27Diluted net income per common share33.3059.19229.26Dividends per share: Class XI preferred stock————		,	· · · · ·	· · ·
Earnings per common share (Note 18): (in yen) Basic net income per common share 33.31 59.19 229.27 Diluted net income per common share 33.30 59.19 229.26 Dividends per share: Class XI preferred stock — — — —		(8,746)		
Basic net income per common share 33.31 59.19 229.27 Diluted net income per common share 33.30 59.19 229.26 Dividends per share:	Net income attributable to MHFG shareholders	84,471	150,195	581,765
Basic net income per common share 33.31 59.19 229.27 Diluted net income per common share 33.30 59.19 229.26 Dividends per share:	Earnings per common share (Note 18):		(in yen)	
Diluted net income per common share 33.30 59.19 229.26 Dividends per share: Class XI preferred stock — — — —		33.31	· · ·	229.27
Dividends per share:				
Class XI preferred stock — — — — —		33.30	59.19	229.26
L				
Common stock	1			
	Common stock	75.00	75.00	75.00

CONSOLIDATED STATEMENTS OF COMPREHENSIVE INCOME FOR THE FISCAL YEARS ENDED MARCH 31, 2019, 2020 AND 2021

	2019	2020	2021
	(i	l)	
Net income (Note)	75,725	106,315	818,048
Other comprehensive income (loss), net of tax:			
Net unrealized gains (losses) on available-for-sale securities, net of			
tax	(9,472)	(41,483)	11,534
Foreign currency translation adjustments, net of tax	(23,781)	(50,576)	22,695
Pension liability adjustments, net of tax	(24,168)	(126,915)	328,066
Own credit risk adjustments, net of tax	14,476	46,919	(35,187)
Total other comprehensive income (loss), net of tax	(42,945)	(172,055)	327,108
Total comprehensive income (loss)	32,780	(65,740)	1,145,156
Less: Total comprehensive income (loss) attributable to			
noncontrolling interests	(8,960)	(43,472)	235,784
Total comprehensive income (loss) attributable to MHFG			
shareholders	41,740	(22,268)	909,372

Note: The amounts that have been reclassified out of Accumulated other comprehensive income (loss), net of tax into net income are presented in Note 16 "Accumulated other comprehensive income (loss), net of tax."

CONSOLIDATED STATEMENTS OF EQUITY FOR THE FISCAL YEARS ENDED MARCH 31, 2019, 2020 AND 2021

	2019	2020	2021
	(in		
Common stock: Balance at beginning of fiscal year Issuance of new shares of common stock due to exercise of stock	5,826,383	5,829,657	5,827,500
acquisition rights Performance-based stock compensation program Other	438 (282) 3,118	(178) (1,979)	(110) (527)
Balance at end of fiscal year	5,829,657	5,827,500	5,826,863
Retained earnings:			
Balance at beginning of fiscal year, previously reported Cumulative effect of change in accounting principles, net of tax (Note	1,306,141	2,740,545	2,700,774
2)Balance at beginning of fiscal year, adjusted Net income attributable to MHFG shareholders	$1,540,317^{(2)} \\ 2,846,458 \\ 84,471$	$1,052^{(3)}$ 2,741,597 150,195	(124,636) ⁽⁴⁾ 2,576,138 581,765
Dividends declared	(190,384)	(190,406) (612)	(190,418) (100)
Balance at end of fiscal year	2,740,545	2,700,774	2,967,385
Accumulated other comprehensive income (loss), net of tax (Note 16) ⁽¹⁾ :			
Balance at beginning of fiscal year, previously reported Cumulative effect of change in accounting principles	1,741,894 $(1,535,142)^{(2)}$	$164,021 \\ (1,052)^{(3)}$	(9,494)
Balance at beginning of fiscal year, adjusted	206,752 (42,731)	162,969 (172,463)	(9,494) 327,608
Balance at end of fiscal year	164,021	(9,494)	318,114
Treasury stock, at cost:			
Balance at beginning of fiscal year	(5,997)	(7,704)	(6,415)
Purchases of treasury stock	(3,002)	(1,908)	(2,545)
Disposal of treasury stock	1,295	3,197	1,836
Balance at end of fiscal year	(7,704)	(6,415)	(7,124)
Total MHFG shareholders' equity	8,726,519	8,512,365	9,105,238
Noncontrolling interests:			
Balance at beginning of fiscal year, previously reported	635,279	774,974	663,259
Cumulative effect of change in accounting principles	$(616)^{(2)}$	774 074	((2) 250
Balance at beginning of fiscal year, adjusted Transactions between the MHFG Group and the noncontrolling interest	634,663	774,974	663,259
shareholders	166,145	(52,521)	(300,371)
Dividends paid to noncontrolling interests	(16,874)	(15,722)	(15,753)
Net income (loss) attributable to noncontrolling interests	(8,746)	(43,880)	236,283
Other	(214)	408	(499)
Balance at end of fiscal year	774,974	663,259	582,919
Total equity	9,501,493	9,175,624	9,688,157

Notes:

- (1) The amounts that have been reclassified out of Accumulated other comprehensive income (loss), net of tax into net income are presented in Note 16 "Accumulated other comprehensive income (loss), net of tax."
- (2) These amounts resulted mainly from the adoption of ASU No.2016-01, "Financial Instruments—Overall (Subtopic 825-10)—Recognition and Measurement of Financial Assets and Financial Liabilities."
- (3) These amounts resulted from the adoption of ASU No.2017-12, "Derivatives and Hedging (Topic 815)— Targeted Improvements to Accounting for Hedging Activities."
- (4) These amounts resulted from the adoption of ASU No.2016-13, "Financial Instruments—Credit Losses (Topic 326)—Measurement of Credit Losses on Financial Instruments" and subsequent amendments. See Note 2 "Issued accounting pronouncements" for further details.

CONSOLIDATED STATEMENTS OF CASH FLOWS FOR THE FISCAL YEARS ENDED MARCH 31, 2019, 2020 AND 2021

	2019	2020	2021
	(in millions of yen)		
Cash flows from operating activities: Net income	75,725	106,315	818,048
Less: Net income (loss) attributable to noncontrolling interests	(8,746)	(43,880)	236,283
Net income attributable to MHFG shareholders Adjustments to reconcile net income to net cash provided by (used in) operating activities:	84,471	150,195	581,765
Depreciation and amortization	355,164	243,724	231,677
Provision (credit) for credit losses	32,459	156,200	112,776
Investment losses (gains)—net	159,789	526,359	(828,535)
Equity in losses (earnings) of equity method investees—net Foreign exchange losses (gains)—net	(29,172) 155,104	(34,012) (139,900)	(31,027) 207,400
Deferred income tax expense (benefit)	(157,231)	(139,900) (101,941)	50,701
Net change in trading account assets	2,776,764	(7,460,802)	1,567,897
Net change in trading account liabilities	(2,979,299)	2,599,090	(1,984,509)
Net change in loans held for sale	26,659	(60,189)	30,250
Net change in accrued income	(44,519)	14,060	8,052
Net change in accrued expenses	45,653 235,177	(24,345) 90,489	(72,850) 595,159
Net cash provided by (used in) operating activities	661,019	(4,041,072)	468,756
Cash flows from investing activities:			
Proceeds from sales of Available-for-sale securities	21,132,162	21,153,866	28,041,466
Proceeds from sales of Equity securities ⁽¹⁾ Proceeds from maturities of Available-for-sale securities	3,973,437 15,673,340	3,123,341 15,350,105	3,089,202 31,521,663
Proceeds from maturities of Held-to-maturity securities	939,397	731,686	116.060
Purchases of Available-for-sale securities	(34,327,798)	(37,445,206)	(69,491,642)
Purchases of Held-to-maturity securities	(2,042)		(134,660)
Purchases of Equity securities ⁽¹⁾	(3,429,923)	(2,900,020)	(2,979,434)
Proceeds from sales of loans	1,184,160	1,729,513	1,847,102
Net change in loans	(3,852,757)	(7,512,885)	(1,502,445)
and securities borrowing transactions	(2,971,007)	(5,812,860)	6,906,483
Proceeds from sales of premises and equipment	7,812	16,825	13,664
Purchases of premises and equipment Proceeds from sales of investments in subsidiaries (affecting the scope of	(157,714)	(243,022)	(211,495)
consolidation)	220	1,068	218,259 (47,515)
Purchases of investments in subsidiaries (affecting the scope of consolidation) Cash outflow from deconsolidation of a subsidiary	(4,943,059)	_	(47,515)
Net cash used in investing activities	(6,773,772)	(11,807,589)	(2,613,292)
Cash flows from financing activities:	2.045.024	- 000 F01	4 20 4 401
Net change in deposits	3,065,826	7,920,701	4,394,481
agreements and securities lending transactions	1,703,606	2,754,646	(962,754)
Net change in due to trust accounts	(59,373)	(62,610)	131,056
Net change in other short-term borrowings	270,560	2,936,677	4,085,165
Proceeds from issuance of long-term debt	1,659,412 (3,241,799)	2,303,803 (3,273,353)	2,568,730 (1,511,050)
Proceeds from noncontrolling interests	219.187	131,795	236.868
Payments to noncontrolling interests	(579)	(148,673)	(37,928)
Proceeds from issuance of common stock	3		
Proceeds from sales of treasury stock	953	1,517	854
Purchases of treasury stock	(2,124)	(1,441)	(1,849)
Purchases of treasury stock of subsidiaries Dividends paid	(190,413)	(190,386)	(5,414) (190,498)
Dividends paid to noncontrolling interests	(16,874)	(15,722)	(15,753)
Net cash provided by financing activities	3,408,385	12,356,954	8,691,908
Effect of exchange rate changes on cash and cash equivalents	206,186	(229,918)	235,610
Net increase (decrease) in cash and cash equivalents Cash and cash equivalents at beginning of fiscal year	(2,498,182) 48,170,921	(3,721,625) 45,672,739	6,782,982 41,951,114
Cash and cash equivalents at end of fiscal year	45,672,739	41,951,114	48,734,096

CONSOLIDATED STATEMENTS OF CASH FLOWS—(Continued) FOR THE FISCAL YEARS ENDED MARCH 31, 2019, 2020 AND 2021

	2019	2020	2021	
	(in millions of yen)			
Supplemental disclosure of cash flow information:				
Interest paid	1,268,412	1,321,358	497,422	
Income taxes paid	175,615	97,630	216,996	
Noncash investing activities:				
Transfer of loans into loans held-for-sale	2,728	29,953	20,335	
Deconsolidation of Trust & Custody Services Bank, Ltd:				
Decrease in total assets	8,990,604	_		
of which Cash and cash equivalents	4,943,059	_		
Decrease in total liabilities	8,958,535	_		
of which Due to trust accounts	3,620,825	_		
Noncash assets acquired at fair value in an equity method investee (2)	25,311	—		

Notes:

(1) Proceeds from sales of Equity securities as well as Purchases of Equity securities include cash activity related to Other investments, the amounts of which are not significant.

(2) Noncash assets acquired at fair value in an equity method investee was from deconsolidation of Trust & Custody Services Bank, Ltd.

1. Basis of presentation and summary of significant accounting policies

Basis of presentation

Mizuho Financial Group, Inc. ("MHFG") is a joint stock corporation with limited liability under the laws of Japan. MHFG is a holding company for Mizuho Bank, Ltd. ("MHBK"), Mizuho Trust & Banking Co., Ltd. ("MHTB"), Mizuho Securities Co., Ltd. ("MHSC"), Asset Management One Co., Ltd. ("Asset Management One"), and other subsidiaries. MHFG, through its subsidiaries ("the MHFG Group," or "the Group"), provides domestic and international financial services in Japan and other countries. For a discussion of the Group's segment information, see Note 31 "Business segment information."

MHFG and its domestic subsidiaries as well as its foreign subsidiaries maintain their accounting records in accordance with the accounting standards of Japan and those standards of the countries in which they are domiciled. Certain adjustments and reclassifications have been incorporated in the accompanying consolidated financial statements to conform them to the accounting principles generally accepted in the United States of America ("U.S. GAAP"). The consolidated financial statements are stated in Japanese yen, the currency of the country in which MHFG is incorporated and principally operates.

The accompanying consolidated financial statements include the accounts of MHFG and its subsidiaries. MHFG's fiscal year ends on March 31. MHFG's subsidiaries fiscal year end is determined by each subsidiary. If the fiscal year end of a subsidiary has more than three months discrepancy from the MHFG's fiscal year end, the subsidiary executes provisional financial closing. For those subsidiaries where the fiscal year end is not on March 31 and where the subsidiaries do not execute provisional financial close, the effect on the MHFG Group's consolidated financial statements of all material events through the date of each of the periods presented in the consolidated financial statements has been considered for adjustment and/or disclosure. When determining whether to consolidate investee entities, the MHFG Group performs an analysis of the facts and circumstances of the particular relationships between the MHFG Group and the investee entities as well as the ownership of voting shares. The consolidated financial statements also include the accounts of VIEs for which MHFG or its subsidiaries have been determined to be the primary beneficiary in accordance with the Financial Accounting Standards Board ("FASB") Accounting Standards Codification ("ASC") 810, "Consolidation" ("ASC 810"). All significant intercompany transactions and balances have been eliminated upon consolidation. The MHFG Group accounts for investments in entities over which it has significant influence by using the equity method of accounting. These investments are included in Other investments and the Group's proportionate share of income or loss is included in Equity in earnings (losses) of equity method investees—net.

On October 1, 2020, a 1-for-10 share consolidation became effective. All share and per share information with respect to MHFG's common stock and preferred stock have been restated to reflect the effect of the share consolidation and related amendments to the articles of incorporation for all periods presented. See Equity on the consolidated balance sheets, Earnings per common share and Dividends per share on the consolidated statements of income, Note 13 "Preferred stock," Note 14 "Common stock," Note 18 "Earnings per common share," and Note 21 "Stock-based compensation" for the restated figures. In addition, certain other comparative amounts for the prior period have been reclassified in order to conform to the current period's presentation.

Use of estimates

The preparation of the consolidated financial statements in conformity with U.S. GAAP requires management to make estimates and assumptions that affect reported amounts and related disclosures. Specific areas, among others, requiring the application of management's estimates and judgment include assumptions pertaining to the allowance for credit losses, valuation of deferred tax assets, valuation of derivative financial instruments,

valuation of investments, valuation of certain long-term debt where fair value option has been elected, valuation of pension and other employee benefits, and impairment of long-lived assets. During times of pandemics, such as COVID-19, estimates become more sensitive and it is reasonably possible that actual results could differ from estimates and assumptions made.

Definition of cash and cash equivalents

For purposes of the consolidated statements of cash flows, Cash and cash equivalents consists of Cash and due from banks and Interest-bearing deposits in other banks. Cash deposited with central banks that must be maintained to meet minimum regulatory requirements is classified as restricted cash and included in Cash and cash equivalents. See Note 8 "Pledged assets and collateral" for more information on restricted cash.

Translation of foreign currency financial statements and foreign currency transactions

Financial statements of overseas entities are prepared using the functional currency of each entity and translated into Japanese yen for consolidation purposes. Assets and liabilities are translated using the fiscal-year-end exchange rate of each functional currency, and income and expenses are translated using the average rate of each functional currency for the period.

Foreign currency translation gains and losses related to the financial statements of overseas entities of the MHFG Group, net of related income tax effects, are credited or charged directly to Foreign currency translation adjustments, a component of Accumulated other comprehensive income (loss), net of tax ("AOCI"). The tax effects of gains and losses related to the foreign currency translation of financial statements of overseas entities are not recognized unless it is apparent that the temporary differences will reverse in the foreseeable future.

Assets and liabilities of domestic and overseas entities denominated in foreign currencies are remeasured into the functional currency of the respective entity at the fiscal year-end foreign exchange rates, and gains and losses resulting from such remeasurement are included in Foreign exchange gains (losses)—net. Foreign currency denominated income and expenses are remeasured using the average exchange rates for the period.

Call loans and call money

Call loans and call money represent lending/borrowing, primarily through the Japanese short-term money market, to/from other financial institutions such as banks, insurance companies, and securities brokerage houses.

Repurchase and resale agreements, securities lending and borrowing and other secured financing transactions

Securities sold under agreements to repurchase ("repurchase agreements"), securities purchased under agreements to resell ("resale agreements") and securities lending and borrowing transactions are accounted for as secured financing or lending transactions when control over the underlying securities is not deemed to be surrendered by the transferor. Otherwise, they are recorded as sales of securities with related forward repurchase commitments or purchases of securities with related forward resale commitments in accordance with ASC 860, "Transfers and Servicing" ("ASC 860").

Under resale agreements, securities borrowing and certain derivatives transactions, the MHFG Group receives collateral in the form of securities. In many cases, the MHFG Group is permitted to sell or repledge the securities obtained as collateral. Disclosures in respect of such collateral are presented in Note 8 "Pledged assets and collateral." With respect to repurchase agreements, securities lending, and certain derivative transactions, counterparties may have the right to sell or repledge securities that the MHFG Group has pledged as collateral. The MHFG Group separately discloses these pledged securities in the consolidated balance sheets.

The MHFG Group monitors credit exposure arising from resale agreements, repurchase agreements, securities borrowing and securities lending transactions on a regular basis, and additional collateral is obtained from or returned to counterparties, as appropriate.

Trading securities and trading securities sold, not yet purchased

Trading securities consist of securities and money market instruments that are bought and held principally for the purpose of reselling in the near term with the objective of generating profits on short-term fluctuations in price. Trading securities sold, not yet purchased, are securities and money market instruments sold to third parties that the MHFG Group does not own and is obligated to purchase at a later date to cover the short position. Trading securities and trading securities sold, not yet purchased, are recorded on the trade date. Trading securities and trading securities sold, not yet purchased, are recorded at fair value in the consolidated balance sheets in Trading account assets and Trading account liabilities with realized and unrealized gains and losses recorded on a trade date basis in Trading account gains (losses)—net in the consolidated statements of income. Interest and dividends on trading securities sold, not yet purchased, are recorded at recorded in Interest and dividend income or Interest expense on an accrual basis.

Investments

Debt securities that the MHFG Group has both the positive intent and ability to hold to maturity are classified as Held-to-maturity securities and carried at amortized cost. Debt securities that the MHFG Group may not hold to maturity, other than those classified as trading securities, are classified as Available-for-sale securities, and are carried at fair value, with unrealized gains and losses reported in AOCI after any applicable allowance for credit losses. Equity securities that do not meet the classification of trading securities are measured at fair value with unrealized gains and losses reported in Investment gains (losses)—net Equity securities.

At the end of each reporting period the MHFG Group performs a review to identify impaired available-for-sale securities in accordance with ASC 326, "Financial Instruments—Credit Losses" ("ASC 326"). See allowance and provision (credit) for credit losses on available-for-sale securities in this Note for further detail. Interest and dividends, as well as amortization of premiums and accretion of discounts, are reported in Interest and dividend income. Amortization of premiums and accretion of discounts on debt securities are recognized over their remaining maturities under the interest method. Gains and losses on disposition of investments are computed using the first-in first-out method for debt securities and the average method for equity securities, and are recorded on the trade date.

Other investments include marketable and non-marketable equity securities accounted for using the equity method and marketable and non-marketable investments held by consolidated investment companies carried at fair value under specialized industry accounting principles for investment companies.

Derivative financial instruments

Derivative financial instruments are bought and held principally for the purpose of market making for customers, proprietary trading in order to generate trading revenues and fee income, and also to manage the MHFG Group's exposure to interest rate, credit and market risks related to asset and liability management. Such derivative financial instruments include interest rate, foreign currency, equity, commodity and credit default swap agreements, options, caps and floors, and financial futures and forward contracts.

Derivatives bought and held for trading purposes are recorded in the consolidated balance sheets at fair value in Trading account assets and Trading account liabilities. The fair values of derivatives in a gain position and a loss position are reported as Trading account assets and Trading account liabilities, respectively.

Derivatives used for asset and liability management include contracts that qualify for hedge accounting under ASC 815, "Derivatives and Hedging" ("ASC 815"). To be eligible for hedge accounting, derivative instruments must be highly effective in achieving offsetting changes in fair values or variable cash flows of the hedged items attributable to the particular risk being hedged. All qualifying hedging derivatives are valued at fair value and included in Trading account assets or Trading account liabilities. Derivatives that do not qualify for hedge accounting under ASC 815 are treated as trading positions and are accounted for as such. The fair value amounts recognized for all derivatives are presented on a gross basis and not offset against the amounts recognized for the right to reclaim cash collateral or the obligation to return cash collateral under the master netting agreement with the same counterparty.

The fair values of derivative financial instruments are determined based on quoted market prices or broker-dealer quotes, if available. If not available, the fair values are estimated using quoted market prices for similar instruments, option or binomial pricing models or a present value cash flow analysis, utilizing current observable market information, where available. In determining the fair values, the Group considers various factors such as exchange or over-the-counter market quotes, time value of money and volatility factors for options and warrants, observed prices for similar or synthetic instruments, and counterparty credit quality including potential exposure.

Changes in the fair values of all derivatives are recorded in earnings, except for derivatives qualifying as net investment hedges under ASC 815 which are recorded in AOCI. The changes in the fair values of all derivatives relating to foreign currency exchange rates are included in Foreign exchange gains (losses)—net and Trading account gains (losses)—net. Other elements of the changes in the fair values, including interest rate, equity and credit related components, except these of certain credit derivatives hedging the credit risk in the corporate loan portfolio, are recognized in Trading account gains (losses)—net. The net gain (loss) resulting from changes in the fair values of certain credit derivatives where the Group purchases protection to mitigate its credit risk exposure related to its corporate loan portfolio is recorded in Other noninterest income (expenses).

Certain financial and hybrid instruments often contain embedded derivative instruments that possess implicit or explicit contract terms similar to those of a derivative instrument. Such derivative instruments are required to be fair-valued separately from the host contracts if they meet the bifurcation criteria of an embedded derivative. Such criteria include that the entire instrument is not marked to market through earnings, the economic characteristics and risks of the embedded contract terms are not clearly and closely related to those of the host contract and the embedded contract terms would meet the definition of a derivative on a stand-alone basis.

Loans

Loans are generally carried at the principal amount adjusted for unearned income and deferred net nonrefundable loan fees and costs. Loan origination fees, net of certain direct origination costs, are deferred and recognized over the contractual life of the loan as an adjustment of yield using a method that approximates the interest method. Interest income on performing loans is accrued and credited to income as it is earned. Unearned income and discounts or premiums on purchased loans are deferred and recognized over the life of the loan using a method that approximates the interest method.

Loans are considered nonaccrual when, based on current information and events, it is probable that the MHFG Group will be unable to collect all the scheduled payments of principal and interest when due according to the contractual terms of the loans. Factors considered by management in determining if a loan is nonaccrual include delinquency status and the ability of the debtor to make payments of the principal and interest when due. Nonaccrual loans include loans past due for 90 days or more and restructured loans that meet the definition of a troubled debt restructuring ("TDR") in accordance with ASC 310, "Receivables" ("ASC 310"). The majority of

nonaccrual loans have no contractual delinquency due to interest reductions and/or postponement of principal and interest.

In March 2020, the Coronavirus, Aid, Relief, and Economic Security Act ("the CARES Act") was approved. The CARES Act and U.S. banking agencies have among other items, provided optional, temporary relief related to accounting for certain TDRs. The temporary TDR relief is available to banks for loan modifications related to obligors who were adversely impacted by COVID-19. During the year the TDR relief provision was extended to January 1, 2022. The MHFG Group has not elected any of the temporary TDR relief or any of the other provisions provided by the CARES Act and U.S. banking agencies throughout the year ended March 31, 2021.

In case loans are designated as nonaccrual loans, interest accruals and the amortization of net origination fees are suspended and capitalized interest is written off. Cash received on nonaccrual loans is accounted for as a reduction of the loan principal if the ultimate collectability of the principal amount is in doubt, otherwise, as interest income. Loans are not restored to accrual status until interest and principal payments are current and future payments are reasonably assured. Nonaccrual loans are restored to accrual loans and accrual status, when the MHFG Group determines that the borrower poses no concerns regarding current certainty of debt fulfillment. In general, such determination is made if the borrower qualifies for an obligor rating of E2 or above and is not classified as a special attention obligor. With respect to loans restructured in a TDR, in general, such loans are restored to accrual status, when the borrower qualifies for an obligor rating of D or above. See Note 4 "Loans" for the definitions of obligor ratings.

Loans that have been identified for sale are classified as loans held for sale within Other assets and are accounted for at the lower of cost or fair value on an individual loan basis. If management decides to retain certain loans held for sale for the foreseeable future or until maturity or payoff, such items are transferred to Loans at the lower of cost or fair value.

Financial instruments—current expected credit losses ("CECL")

The adoption of this guidance established a single allowance framework for all financial assets measured at amortized cost and certain off-balance-sheet instrument exposures. This framework requires management's estimate to reflect credit losses over the instrument's remaining expected lives and consider expected future changes in macroeconomic conditions. ASC 326 replaced the incurred loss impairment methodology in prior U.S. GAAP with a methodology that reflects expected credit losses and requires consideration of a broader range of information such as relevant information about past events including historical experience, current conditions and reasonable and supportable forecasts that affect the collectability of the reported amount, for the purpose of informing credit loss estimates. This ASC requires a financial asset (or a group of financial assets) measured at amortized cost basis to be presented at the net amount expected to be collected. The income statement reflects the measurement of credit losses for newly recognized financial assets, as well as the expected increases or decreases of expected credit losses that have taken place during the period. This ASC also requires that credit losses on available-for-sale debt securities be presented as an allowance for credit losses rather than as a write-down, and limits the amount of the allowance for credit losses to the amount by which fair value is below amortized cost. Per the accounting policy election the Group does not record expected credit losses for accrued interest receivables because uncollectible accrued interest is reversed through interest income in a timely manner in line with the Group's nonaccrual and past due policies. The amount of accrued interest receivable reverse through interest income was not significant for the year ended March 31, 2021. The following note and Note 2 "Issued accounting pronouncements," Note 3 "Investments," Note 4 "Loans" and Note 5 "Allowance for credit losses on loans" provide further information about the impact that the adoption of ASC 326 had on the MHFG Group. In conjunction with the adoption of CECL, the Group has reclassified certain of its portfolio segments to align to its

CECL methodology. Certain prior period disclosure amounts in Note 4 "Loans" have been reclassified in order to conform to the current period's presentation.

Allowance and provision (credit) for credit losses on loans

Effective April 1, 2020, the allowance for credit losses on loans is established for current expected credit losses on the MHFG Group's loan portfolio in accordance with ASC 326. Additionally, as of April 1, 2020, the Group did not elect the fair value option for certain financial assets measured at amortized cost basis. Prior to April 1, 2020, the allowance for credit losses on loans was established based on an incurred loss model in accordance with ASC 310, "Receivables" ("ASC 310") and ASC 450, "Contingencies" ("ASC 450").

The MHFG Group makes adjustments to the allowance for credit losses on loans through Provision (credit) for credit losses in the consolidated statements of income in each subsequent reporting period. Loan principal that management judges to be uncollectible, based on detailed loan reviews and a credit quality assessment, is charged off against the allowance for credit losses on loans. In general, the Group charges off loans when the Group determines that the obligor should be classified as substantially bankrupt or bankrupt. See Note 4 "Loans" for the definitions of obligor categories. Obligors in the retail portfolio segment are generally determined to be substantially bankrupt when they are past due for more than six months, and as for obligors in the corporate portfolio segment, the Group separately monitors the credit quality of each obligor without using time-based triggers.

The MHFG Group maintains an appropriate allowance for credit losses on loans to represent management's estimate of the expected credit losses in the Group's loan portfolio. The management evaluates the appropriateness of the allowance for credit losses on loans semi-annually. The allowance considers expected credit losses over the remaining expected lives of the applicable instruments. The expected life of each instrument is determined by considering expected prepayments, contractual terms and cancellation features. The allowance for credit losses involves significant judgments on a number of matters including expectations of future economic conditions, assignment of obligor ratings, valuation of collateral, and the development of qualitative adjustments.

When determining expected credit losses, a single forward-looking macroeconomic scenario is considered over a reasonable and supportable forecast period. This forward-looking macroeconomic scenario is consistent to what is used in the Group's stress testing and is in line with the scenario used for the Group's business plan. If the scenario does not reflect a sudden change in economic conditions adequately, it could be possible to make adjustments to the scenario. After the forecast period, the Group reverts to long-term historical loss experience with a certain graduated transition period, to estimate losses over the remaining lives of financial assets measured at amortized cost and certain off-balance-sheet instruments. The macroeconomic scenario is updated at least semi-annually and is reviewed accordingly to reflect current economic conditions and the Group's expectation of future conditions on a timely basis. For April 1, 2020 and March 31, 2021, the Group used the most recent macroeconomic scenario available during the Group's credit loss estimation process.

In terms of the internal risk ratings, for the corporate portfolio segment, the credit quality review process and the credit rating process serve as the basis for determining the allowance for credit losses on loans. Through such processes loans are categorized into groups to reflect the probability of default, whereby the MHFG Group's management assesses the ability of borrowers to service their debt, taking into consideration current financial information, ability to generate cash, historical payment experience, analysis of relevant industry segments and current trends. For the retail portfolio segment, the different categories of past due status of loans are primarily utilized in the credit quality review and the credit rating processes as the basis for determining the allowance for credit losses on loans.

In general, the MHFG Group estimates expected credit losses collectively on the loans in the case of normal and watch obligors, considering the risk associated with a particular pool and the probability that the exposures

within the pool will deteriorate or default. The allowance for credit losses on nonaccrual loans includes the allowance for groups of loans which were collectively evaluated for expected credit losses, in addition to the allowance for those loans that were individually evaluated for expected credit losses. See Note 4 "Loans" for the definitions of obligor categories and classification of nonaccrual loans.

The estimation of expected credit losses that are evaluated collectively begins with a quantitative calculation that considers the likelihood of the borrower changing delinquency status or moving from one obligor category or rating to another. The quantitative calculation covers expected credit losses over an instrument's expected life and is estimated by applying credit loss factors to the MHFG Group's estimated exposure at default. The credit loss factors incorporate the probability of default as well as the loss given default based on the historical loss rates. To supplement the historical loss data for overseas obligors, external credit ratings such as S&P are also used to calculate the probability of default. The model and inputs used to determine credit losses on loans that are evaluated collectively are analyzed on a periodic basis by comparing the estimated values with the actual results subsequent to the balance sheet date.

The MHFG Group divides its overall portfolio into domestic and foreign portfolios, and categorizes the domestic portfolio into four portfolio segments according to their risk profiles: corporate, retail, sovereign, and banks and financial institutions.

The corporate portfolio segment consists of loans originated primarily by MHBK and MHTB, and includes mainly business loans such as those used for working capital and capital expenditure, as well as loans for which the primary source of repayment of the obligation is income generated by the relevant assets such as project finance, asset finance and real estate finance. The corporate portfolio segment is divided into two classes based on their risk characteristics: large companies, and small and medium-sized companies. For the corporate portfolio segment, the MHFG Group considers key economic factors such as gross domestic products for Japan and each relevant foreign location, where the portfolio is significant, and the interest rates in Japan when estimating the credit loss.

The retail portfolio segment consists mainly of residential mortgage loans originated by MHBK, and it is divided into two classes based on their risk characteristics: housing loan and others. For the retail portfolio segment, the Japanese unemployment rate is applied as a key factor. As it pertains to TDRs in the retail portfolio segment, the restructuring itself, as well as subsequent payment defaults, if any, are considered in determining obligor categories. Expected credit loss estimates also include consideration of expected cash recoveries on loans previously charged-off, or expected recoveries on collateral dependent loans where recovery is expected through sale of the collateral.

The allowance recorded for individually evaluated loans is based on (1) the present value of expected future cash flows, after considering the restructuring effect and subsequent payment default with respect to TDRs, discounted at the loan's initial effective interest rate, or (2) the loan's observable market price, or (3) the fair value of the collateral if the loan is collateral dependent. The collateral that the MHFG Group obtains for loans consists primarily of real estate. In obtaining the collateral, the Group evaluates the fair value of the collateral and its legal enforceability. The Group also performs subsequent re-evaluations at least once a year. As it pertains to real estate collateral, valuation is generally performed by an appraising subsidiary which is independent from the Group's loan origination departments by using generally accepted valuation techniques such as (1) the replacement cost approach, (2) the sales comparison approach or (3) the income approach. In the case of large real estate collateral, the Group generally engages third-party appraisers to perform the valuation.

The MHFG Group's methodology for determining the appropriate allowance for credit losses on loans also considers the imprecision inherent in the methodologies used. As a result, the amounts determined under the

methodologies described above could be adjusted by management to consider the potential impact of other qualitative factors which include, but are not limited to, imprecision in macroeconomic scenario assumptions and emerging risks related to changes in the environment that are affecting specific portfolio segments. Considering internal and external factors affecting the credit quality of the portfolio, the Group incorporated the estimated impact of COVID-19 pandemic into the macroeconomic scenario by using assumptions such as anticipated business recovery period and current forecast for the growth rate of gross domestic product.

Allowance and provision (credit) for credit losses on off-balance-sheet instruments

The MHFG Group maintains an allowance for credit losses on off-balance-sheet instruments, such as guarantees and standby letters of credit in the same manner as the allowance for credit losses on loans. The Group similarly assesses the expected loss amounts for commitments to invest in securities and commitments to extend credit, taking into account the probability of drawdowns. The allowance is recorded in Other liabilities. Net changes in the allowance for credit losses on off-balance-sheet instruments are accounted for in Provision (credit) for credit losses on off-balance-sheet instruments in the consolidated statements of income.

Allowance and provision (credit) for credit losses on available-for-sale securities

The MHFG Group performs periodic reviews to identify impaired securities in accordance with ASC 326. Available-for-sale securities are impaired if the fair value is less than the amortized cost (excluding accrued interest receivable). For available-for-sale debt securities, in the cases where the Group has the intent to sell an available-for-sale debt security or more likely than not will be required to sell an available-for-sale debt security before the recovery of its amortized cost basis, the entire difference between amortized cost basis and fair value is recognized immediately through earnings. In other cases, the Group evaluates expected cash flows to be received and determines if a credit loss exists, and if so, the amount of the credit loss is recognized in Provision (credit) for credit losses, while the remaining decline in fair value is recognized in other comprehensive income, net of applicable taxes. For additional information, see Note 4 "Loans." Before the adoption of ASC 326, the previous other-than-temporary impairment model was applied for available-for-sale debt securities.

Premises and equipment

Premises and equipment are stated at historical cost, and depreciation and amortization are recorded over the estimated useful lives of the assets, except for leasehold improvements, which are amortized over the shorter of the estimated useful lives of the assets or the lease term. Depreciation and amortization are principally computed in accordance with the straight-line method with respect to buildings and leasehold improvements and in accordance with the declining-balance method with respect to other premises and equipment.

The useful lives of premises and equipment are as follows:

	Years
Buildings	3 to 50
Equipment and furniture	2 to 20

Regular repairs and maintenance costs that do not extend the estimated useful life of an asset are charged to expense as incurred. Upon sale or disposition of premises and equipment, the cost and related accumulated depreciation or amortization are removed from the accounts, and any gains or losses on disposal are included in Gains on disposal of premises and equipment or Occupancy expenses.

Impairment of long-lived assets

The MHFG Group's long-lived assets that are held for use are reviewed periodically for events or changes in circumstances that indicate possible impairment. The Group's impairment review is based on an undiscounted cash flow analysis of a group of assets, combined with associated liabilities, at the lowest level for which identifiable cash flows exist. Impairment occurs when the carrying value of the asset group exceeds the future undiscounted cash flows that the asset group is expected to generate. When impairment is identified, the future cash flows are then discounted to determine the estimated fair value of the asset group and an impairment charge is recorded for the difference between the carrying value and the estimated fair value of the asset group. The long-lived assets to be disposed of by sale are carried at the lower of the carrying amount or fair value, less estimated cost to sell.

Software

Internal and external costs incurred in connection with developing and obtaining software for internal use during the application development stage are capitalized. Such costs include salaries and benefits for employees directly involved with and who devote time to the project, to the extent such time is incurred directly on the internal use software project. The capitalization of software ceases when the software project has been substantially completed. The capitalized software is amortized on a straight-line basis over the estimated useful life, generally 5 to 10 years. Internal use software is reviewed for impairment whenever events or changes in circumstances indicate that its carrying amount may not be recoverable.

Goodwill

Goodwill represents the excess of the total fair value of the acquired company, which consists of the consideration transferred, the fair value of any interest in the acquiree already held by the acquirer and the fair value of any noncontrolling interest in the acquiree over the fair value of net identifiable assets acquired at the date of acquisition in a business combination. The MHFG Group accounts for goodwill in accordance with ASC 350, "Intangibles—Goodwill and Other" ("ASC 350"). Goodwill is recorded at a designated reporting unit level for the purpose of assessing impairment. Goodwill is not amortized but is tested for impairment at least annually or more often if events or circumstances indicate there may be impairment. For both the annual and interim tests, the Group has the option to either (a) perform a quantitative impairment test or (b) first perform a qualitative assessment to determine whether it is more likely than not that the fair value of a reporting unit is less than its carrying amount, in which case the Group would perform the quantitative test. An impairment loss is recorded to the extent the carrying amount of goodwill exceeds its estimated fair value. The estimated fair value of the reporting units. The Group generally determines the estimated fair value by utilizing a discounted cash flow methodology or methodologies that incorporate price-to-book multiples of certain comparable companies.

Intangible assets

Intangible assets having definite useful lives are amortized over their estimated useful lives on either a straightline basis or the method that reflects the pattern in which the economic benefits of the intangible assets are consumed. Intangible assets acquired in connection with the merger of MHSC and Shinko Securities Co., Ltd. ("Shinko") and the integration of asset management functions of DIAM Co., Ltd. ("DIAM"), MHTB, Mizuho Asset Management Co., Ltd. ("MHAM") and Shinko Asset Management Co., Ltd. ("Shinko Asset Management") consist primarily of customer relationship intangibles, and are amortized over weighted-average amortization periods of 16 years and 16.9 years, respectively. Intangible assets having indefinite useful lives are

not amortized and are subject to impairment tests. An impairment loss is recorded to the extent that the carrying amount of the indefinite-lived intangible asset exceeds its estimated fair value. For intangible assets subject to amortization, an impairment loss is recorded if the carrying amount is not recoverable and exceeds its estimated fair value.

Leases

The MHFG Group, as a lessee, recognizes liabilities to make lease payments and right-of-use assets representing its right to use the underlying assets for the lease term. The lease terms include periods covered by options to extend or terminate the lease that the Group is reasonably certain to exercise. The Group uses its incremental borrowing rates at the lease commencement to determine the lease liability, which is measured at the present value of future lease payments, when the rate implicit in the lease is not readily determinable. The Group has elected not to separate lease and non-lease components of a contract that is or contains a lease for its equipment leases. The Group has elected not to recognize right-of-use assets and liabilities for leases with terms of twelve months or less. For operating leases, the right-of-use assets and related liabilities are included in Other assets and Other liabilities, respectively, on the consolidated balance sheets. Expenses are recognized on a straight-line basis over the lease term and are included in Occupancy expenses on the consolidated statements of income. Variable lease payments not included in the right-of-use assets and related liabilities are included in Premises and equipment and Long-term debt, respectively, on the consolidated balance sheets.

Pension and other employee benefits

MHFG and certain subsidiaries sponsor pension plans which provide defined benefits to retired employees and other postretirement benefit plans, including severance indemnities. Severance indemnities are amounts payable to eligible employees upon termination of employment and are payable as a lump sum. Periodic expense and accrued liabilities are computed based on the actuarial present value of benefits, net of investment returns expected from plan assets and their fair values at the balance sheet date. Net periodic expense is charged to Salaries and employee benefits. Net actuarial gains and losses that arise from differences between actual experience and assumptions are generally amortized over the average remaining service period of participating employees if they exceed the corridor, which is defined as the greater of 10% of plan assets or the projected benefit obligation.

Stock-based compensation

MHFG, MHBK, MHTB and MHSC have a position-based stock compensation program for Directors ("Stock Compensation I") and a performance-based stock compensation program for Directors ("Stock Compensation II"). For both programs, the stock-based compensation cost is determined based on the fair value of MHFG's common stock as of grant date. For Stock Compensation I and II, the liability related to the cash-based compensation cost is remeasured at each reporting date based on the fair value of MHFG's common stock. For Stock Compensation costs are recognized evenly over the graded-vesting period, which is three years. For Stock Compensation I, as the program is effectively vested on the grant date, the stock-based compensation cost is recognized on the grant date.

See Note 21 "Stock-based compensation" for further details of the stock options and the stock compensation programs.

Long-term debt

Premiums, discounts and issuance costs of long-term debt are amortized based on a method that approximates the interest method over the respective terms of the long-term debt.

Obligations under guarantees

The MHFG Group provides customers with a variety of guarantees and similar arrangements, including standby letters of credit, financial and performance guarantees, credit protection, and liquidity facilities. The MHFG Group recognizes guarantee fee income over the guarantee period. The MHFG Group receives such a guarantee fee at the inception of the guarantee or in installments and, in either case, the present value of the total fees approximates the fair value of the guarantee.

Fair Value Measurements

The MHFG Group carries certain of its financial assets and liabilities at fair value on a recurring basis. These financial assets and liabilities are primarily composed of trading account assets, trading account liabilities and available-for-sale securities. In addition, the Group measures certain financial assets and liabilities, at fair value on a non-recurring basis. Those assets and liabilities primarily include items that are measured at the lower of cost or fair value such as loans held for sale, and items that were initially measured at cost and have been written down to fair value due to impairments, such as loans and equity securities without readily determinable fair values.

Fair value is defined as the price that would be received to sell an asset or paid to transfer a liability in an orderly transaction between market participants at the measurement date. In accordance with ASC 820, "Fair Value Measurement" ("ASC 820"), the Group classifies its financial assets and liabilities into the fair value hierarchy (Level 1, 2, and 3). See Note 27 "Fair value" for the detailed definition of each level.

When determining fair value, the MHFG Group considers the principal or most advantageous market in which the Group would transact and considers assumptions that market participants would use when pricing the asset or liability. The Group maximizes the use of observable inputs and minimizes the use of unobservable inputs when measuring fair value. See Note 27 "Fair value" for descriptions of valuation methodologies used for its assets and liabilities by product.

Fee and commission income

The MHFG Group recognizes revenue from contracts with customers in an amount that reflects the consideration to which the Group expects to be entitled in exchange for transferring control of a promised service. The timing of revenue recognition is dependent on whether the Group satisfies a performance obligation by transferring control of the service to a customer over time or at a point in time. Fee and commission income is presented exclusive of consumption taxes. The major components of fee and commission income are as follows.

Securities-related business fees mainly consist of brokerage fees and commissions, and asset-based revenues. Brokerage fees and commissions mainly include fees earned from the execution of customer transactions and sales commissions of investment trusts. Brokerage fees and commissions are recognized at the point in time on transaction date. Asset-based revenues mainly include fees received from investment trust management companies in return for administration services, such as record keeping services, of investment trusts. The amounts of asset-based revenues are calculated based on customer's net asset value and recognized over time in the period when the related service is provided.

Deposit-related fees include service charges on consumer and commercial deposit accounts such as account transfer charges. Deposit-related fees are recognized at the point in time when the transactions occur or the related service is provided.

Lending-related fees include fees for lending business such as commitment fees and arrangement fees.

Remittance business fees include service charges for domestic and international funds transfers and collections. These fees are recognized at the point in time when the related service is provided.

Asset management business fees consist of investment trust management fees and investment advisory fees for investment trusts. These fees are received from investment trusts in return for asset management services and/or investment advisory services on behalf of customers. The amounts of these fees are calculated based on a percentage of customer's net asset value. These fees are recognized over time in the period when the management and/or advisory service is provided and the amount is fixed.

Trust-related business fees consist of trust fees earned primarily through fiduciary asset management and administrative service and other trust-related fees. Fees for fiduciary asset management and administration services for corporate pension plans and investment funds are recognized over time in the period when the related service is provided. Other trust-related fees mainly include brokerage commissions of real estate property, sales commissions of beneficial interest in real estate trust and charges for stock transfer agent services. These fees are mainly earned on a transaction basis and recognized at the point in time when the related service is provided.

Agency business fees mainly include administration service fees related to the MHFG Group's agency business such as Japan's principal public lottery program and revenues from standing proxy services. These fees are recognized at the point in time when the related service is provided.

Fees for other customer services include various revenues such as sales commissions of life insurance, service charges for electronic banking, financial advisory fees, and service charges for software development. Sales commissions from life insurance sales are received from insurance companies in return for selling insurance products and recognized when the insurance product is sold to customers. Service charges for electronic banking are mainly monthly basic usage fees and recognized over the related transaction period. Financial advisory fees are recognized over time in the period when the related advisory service based on the contract is rendered. Service charges for software development are recognized over time according to the progress of the development.

Fee and commission expenses

The principal items included in fee and commission expenses are fee and commission expenses for remittance services and brokerages fees paid for securities transactions. These expenses are generally recognized on an incurred basis.

Income taxes

Income taxes are accounted for in accordance with ASC 740, "Income Taxes" ("ASC 740"). Deferred income taxes reflect the net tax effects of (1) temporary differences between the carrying amounts of assets and liabilities for financial reporting purposes and the corresponding amounts used for income tax purposes, and (2) operating loss and tax credit carryforwards. A valuation allowance is recorded for any portion of the deferred tax assets unless it is more likely than not that the deferred tax assets will be realized.

Deferred income tax benefit or expense is recognized for the changes in the net deferred tax asset or liability between periods.

Earnings per common share

Basic earnings per common share are computed by dividing net income attributable to MHFG common shareholders by the weighted average number of common shares outstanding during the fiscal year. Diluted earnings per common share reflect all dilutive potential common shares such as stock options and the common shares of MHFG under the stock compensation programs. See Note 18 "Earnings per common share" for the computation of basic and diluted earnings per common share.

2. Issued accounting pronouncements

Adopted accounting pronouncements

In June 2016, the FASB issued ASU No.2016-13, "Financial Instruments—Credit Losses (Topic 326)— Measurement of Credit Losses on Financial Instruments" ("ASU No.2016-13"). In April 2019, the FASB issued ASU No.2019-04, "Codification Improvements to Topic 326, Financial Instruments-Credit Losses" ("ASU No.2019-04"). The ASU clarifies the scope of the credit losses standard and addresses issues related to accrued interest receivable balances, recoveries, variable interest rates and prepayments, among other things. In May 2019, the FASB issued ASU No.2019-05, "Financial Instruments-Credit Losses (Topic 326) - Targeted Transition Relief" ("ASU No.2019-05"). The ASU provides an option to irrevocably elect the fair value option for certain financial assets previously measured at amortized cost basis. In November 2019, the FASB issued ASU No.2019-11, "Codification Improvements to Topic 326, Financial Instruments-Credit Losses (Topic 326)" ("ASU No.2019-11"). The ASU clarifies or addresses specific issues about certain aspects of the amendments in ASU No.2016-13, such as expected recoveries for purchased financial assets with credit deterioration and financial assets secured by collateral maintenance provisions. These ASUs replaced the incurred loss impairment methodology in prior U.S. GAAP with a methodology that reflects expected credit losses and requires consideration of a broader range of information such as relevant information about past events including historical experience, current conditions and reasonable and supportable forecasts that affect the collectability of the reported amount, for the purpose of informing credit loss estimates. The MHFG Group adopted ASU No.2016-13, 2019-04, 2019-05, and 2019-11 on April 1, 2020 using a modified retrospective approach. Upon adoption of these ASUs on April 1, 2020, the Group recorded ¥176 billion, or approximately 40% increase to the allowance for credit losses. After adjusting for deferred taxes, ¥125 billion decrease was recorded in Retained earnings through a cumulative-effect adjustment. The increase to the allowance at adoption was primarily related to both corporate and retail portfolio segments where the allowance for loan losses had not previously considered the full term of the loans and forward-looking macroeconomic scenario, including further consideration of potential impact of COVID-19. On the other hand, at April 1, 2020, the adoption of these ASUs did not have a material impact on available-for-sale debt securities, a majority of which consists of Japanese government bonds. The following table reconciles the closing allowance for loans and off-balance-sheet instruments in accordance with ASC 310 and ASC 450 at March 31, 2020 to the opening allowance determined with ASC 326 at April 1, 2020:

	At March 31, 2020 (ASC 310/450)	Transition Adjustment (in billions of yen)	At April 1, 2020 (ASC 326)
Loans:		· · · ·	
Corporate	413	78	491
Retail	28	78	106
Off-balance-sheet instruments	46	20	66

The allowance for credit losses on off-balance-sheet instruments was ¥87 billion at March 31, 2021, and was included in Other liabilities. See Note 23 "Commitments and contingencies" for additional information on off-balance-sheet instruments. For additional information, see Note 1 "Basis of presentation and summary of significant accounting policies," Note 3 "Investments," Note 4 "Loans" and Note 5 "Allowance for credit losses on loans."

In August 2018, the FASB issued ASU No.2018-13, "Fair Value Measurement (Topic 820)—Disclosure Framework—Changes to the Disclosure Requirements for Fair Value Measurement" ("ASU No.2018-13"). The ASU modifies the disclosure requirements for fair value measurements in order to improve the effectiveness of the notes to financial statements. The amendments require additional disclosure on changes in unrealized gains and losses, the range and weighted average of significant unobservable inputs used to develop Level 3 fair value measurements, and the narrative description of measurement uncertainty. The MHFG Group adopted ASU No.2018-13 on April 1, 2020. Certain of the requirements are applied prospectively, and other amendments are applied retrospectively. The current disclosure within the Group's consolidated financial statements has been updated to conform to this guidance.

In August 2018, the FASB issued ASU No.2018-14, "Compensation—Retirement Benefits—Defined Benefit Plans—General (Subtopic 715-20)—Disclosure Framework—Changes to the Disclosure Requirements for Defined Benefit Plans" ("ASU No.2018-14"). The ASU removes disclosures that no longer are considered cost beneficial, clarifies the specific requirements of disclosures, and adds disclosure requirements identified as relevant. The MHFG Group adopted ASU No.2018-14 on April 1, 2020. The requirements are applied retrospectively on the Group's disclosures for the fiscal year ended March 31, 2020. The adoption of ASU No.2018-14 did not have a material impact on disclosures in the Group's consolidated financial statements.

In October 2018, the FASB issued ASU No.2018-17, "Consolidation (Topic 810)—Targeted Improvements to Related Party Guidance for Variable Interest Entities" ("ASU No.2018-17"). The ASU requires indirect interests held through related parties in common control arrangements to be considered on a proportional basis for determining whether fees paid to decision makers and service providers are variable interests. The MHFG Group adopted ASU No.2018-17 on April 1, 2020 using a cumulative-effect adjustment to Retained earnings as of April 1, 2020. The adoption of ASU No.2018-17 did not have a material impact on the Group's consolidated results of operations or financial condition.

In March 2020, the FASB issued ASU No.2020-04, "Reference Rate Reform (Topic 848)-Facilitation of the Effects of Reference Rate Reform on Financial Reporting" ("ASU No.2020-04"). The ASU provides optional expedients and exceptions for contracts, hedging relationships, and other transactions affected by reference rate reform. In January 2021, the FASB issued ASU No.2021-01, "Reference Rate Reform (Topic 848)-Scope" ("ASU No.2021-01"). The ASU clarifies that certain optional expedients and exceptions for contract modifications and hedge accounting apply to derivatives that are affected by the discounting transition. ASU No.2020-04 is effective as of March 12, 2020 through December 31, 2022. ASU No.2021-01 is effective as of January 7, 2021 through December 31, 2022. The MHFG Group has elected the practical expedient for modifications of contracts within the scope of ASC 310; the Group is currently evaluating the potential impact that the relief for other topics will have on its consolidated results of operations or financial condition and has not elected any of other expedients and exceptions at this time. The practical expedient which the Group has elected provides an election to account for certain contract amendments related to reference rate reform prospectively as minor modifications without the requirement to assess the significance of the modifications. The main reason for applying the practical expedient is to ease the administrative burden of accounting for contracts impacted by reference rate reform. This election did not have a material impact on the Group's consolidated results of operations or financial condition.

3. Investments

Available-for-sale and held-to-maturity securities

The amortized cost, net of allowance for credit losses, gross unrealized gains and losses, and fair value of available-for-sale and held-to-maturity securities at March 31, 2020 and 2021 are as follows:

	Amortized cost ⁽⁴⁾⁽⁵⁾	Gross unrealized gains	Gross unrealized losses	Fair value
		(in millions o	f yen)	
<u>2020</u>				
Available-for-sale securities:				
Debt securities:				
Japanese government bonds	12,651,677	1,319	50,224	12,602,772
Japanese local government bonds	272,412	649	494	272,567
U.S. Treasury bonds and federal agency securities	927,172	7,733		934,905
Other foreign government bonds	1,408,009	3,273	202	1,411,080
Agency mortgage-backed securities ⁽¹⁾	494,958	10,490	434	505,014
Residential mortgage-backed securities	83,077	1,405	151	84,331
Commercial mortgage-backed securities	609,559	5,551	106	615,004
Japanese corporate bonds and other debt securities	1,836,540	7,489	8,772	1,835,257
Foreign corporate bonds and other debt securities ⁽²⁾	849,595	2,595	168	852,022
Total	19,132,999	40,504	60,551	19,112,952
Held-to-maturity securities:				
Debt securities:				
Japanese government bonds	479,936	13,357	_	493,293
Agency mortgage-backed securities ⁽³⁾	382,095	1,245	1,303	382,037
Total	862,031	14,602	1,303	875,330
	Amortized cost ⁽⁴⁾⁽⁵⁾	Gross unrealized gains	Gross unrealized losses	Fair value

		0		
		(in millions o	f yen)	
2021				
Available-for-sale securities:				
Debt securities:				
Japanese government bonds	20,953,200	1,945	34,562	20,920,583
Japanese local government bonds	463,673	544	658	463,559
U.S. Treasury bonds and federal agency securities	906,499	4,440	46	910,893
Other foreign government bonds	1,505,770	1,975	209	1,507,536
Agency mortgage-backed securities ⁽¹⁾	512,720	8,746	687	520,779
Residential mortgage-backed securities	70,111	761	188	70,684
Commercial mortgage-backed securities	709,938	6,196	39	716,095
Japanese corporate bonds and other debt securities	1,897,117	10,537	3,574	1,904,080
Foreign corporate bonds and other debt securities ⁽²⁾	837,675	2,577	1,426	838,826
Total	27,856,703	37,721	41,389	27,853,035
Held-to-maturity securities:				
Debt securities:	170.050	0.555		400 514
Japanese government bonds	479,959	9,555		489,514
Agency mortgage-backed securities ⁽³⁾	407,190	10,178	3,273	414,095
Total	887,149	19,733	3,273	903,609

Notes:

(1) Agency mortgage-backed securities presented in this line consist of Japanese and Foreign agency mortgage-backed securities, of which the fair values were ¥504,953 million and ¥61 million, respectively, at March 31, 2020, and ¥520,746 million and ¥33 million, respectively, at March 31, 2021. All Japanese agency mortgage-backed securities are issued by Japan Housing Finance Agency, a Japanese government-sponsored enterprise. Foreign agency mortgage-backed securities primarily consist of Government National Mortgage Association ("Ginnie Mae") securities, which are guaranteed by the United States government.

(2) Other debt securities presented in this line primarily consist of Foreign negotiable certificates of deposit ("NCDs") and asset-backed securities ("ABS"), of which the total fair values were ¥271,387 million at March 31, 2020, and ¥275,661 million at March 31, 2021.

(3) All Agency mortgage-backed securities presented in this line are Ginnie Mae securities.

- (4) Amortized cost, net of the allowance for credit losses, of which the amounts related to available-for-sale securities was ¥13,617 million at March 31, 2021.
- (5) Accrued interest receivables are excluded from amortized cost, of which the amount was ¥10,379 million at March 31, 2021 and included in Accrued income.

Contractual maturities

The amortized cost, net of allowance for credit losses, and fair value of available-for-sale and held-to-maturity securities at March 31, 2021 are shown in the table below based on their contractual maturities. Expected maturities may differ from contractual maturities because some securities are not due at a single maturity date, and some securities, such as mortgage-backed securities, contain embedded call or prepayment options.

Amortized cost	Due in one year or less	year through	Due after five years through ten years	Due after ten years	Total
		(in	millions of yen))	
Available-for-sale securities:					
Debt securities:					
Japanese government bonds	15,467,870	4,393,273	1,036,583	55,474	20,953,200
Japanese local government bonds	54,960	218,971	171,121	18,621	463,673
U.S. Treasury bonds and federal agency securities	264,954	641,545		_	906,499
Other foreign government bonds	1,173,242	330,497	1,014	1,017	1,505,770
Agency mortgage-backed securities		_		512,720	512,720
Residential mortgage-backed securities		_		70,111	70,111
Commercial mortgage-backed securities	9,188	352,028	346,322	2,400	709,938
Japanese corporate bonds and other debt securities	99,570	787,829	464,781	544,937	1,897,117
Foreign corporate bonds and other debt securities		308,297	69,878	5,663	837,675
Total	17,523,621	7,032,440	2,089,699	1,210,943	27,856,703
Held-to-maturity securities:					
Debt securities:					
Japanese government bonds		479,959		_	479,959
Agency mortgage-backed securities			_	407.190	,
Total		479,959		407,190	887,149

Fair value	Due in one year or less	year through	Due after five years through ten years	Due after ten years	Total
		(in	millions of yen))	
Available-for-sale securities:					
Debt securities:					
Japanese government bonds	15,465,941	4,388,044	1,013,487	53,111	20,920,583
Japanese local government bonds	54,952	219,223	170,759	18,625	463,559
U.S. Treasury bonds and federal agency securities	266,327	644,566	_	_	910,893
Other foreign government bonds	1,173,773	331,732	1,014	1,017	1,507,536
Agency mortgage-backed securities			_	520,779	520,779
Residential mortgage-backed securities			_	70,684	70,684
Commercial mortgage-backed securities	9,195	354,284	350,177	2,439	716,095
Japanese corporate bonds and other debt securities	99,609	788,292	464,428	551,751	1,904,080
Foreign corporate bonds and other debt securities	454,457	308,024	70,065	6,280	838,826
Total	17,524,254	7,034,165	2,069,930	1,224,686	27,853,035
Held-to-maturity securities:					
Debt securities:					
Japanese government bonds		489,514		_	489,514
Agency mortgage-backed securities				414,095	414,095
Total		489,514		414,095	903,609

Credit losses

The other-than-temporary impairment losses on available-for-sale securities for the fiscal years ended March 31, 2019 and 2020 were not significant. No impairment losses were recognized on held-to-maturity securities for the periods. As a result of the adoption of the ASU No.2016-13, 2019-04, 2019-05 and 2019-11, no material allowance for credit losses on available-for-sale securities were recognized at April 1, 2020. The MHFG Group recognized ¥14 billion of allowance for credit losses on available-for-sale securities for the period ending March 31, 2021. The increase was due mainly to an increase of credit losses for certain Japanese corporate bonds and other debt securities. No allowance for credit losses were recognized on held-to-maturity securities at April 1, 2020 and March 31, 2021, respectively because held-to-maturity securities consist of Japanese government bond and agency mortgage-backed securities like Ginnie Mae securities. See Note 1 "Basis of presentation" for further details of the methodology used to determine the allowance for credit losses.

Continuous unrealized loss position

The following table shows the gross unrealized losses, net of allowance for credit losses, and fair value of available-for-sale and held-to-maturity securities, aggregated by the length of time that individual securities have been in a continuous unrealized loss position, at March 31, 2020 and 2021:

	Less than 1	12 months	12 month	s or more	Tot	tal
	Fair value	Gross unrealized losses	Fair value	Gross unrealized losses	Fair value	Gross unrealized losses
			(in millio	ns of yen)		
<u>2020</u>						
Available-for-sale securities:						
Debt securities:	10 220 220	42 204	202 5(1	7.020	10 (22 991	50.224
Japanese government bonds			283,561	7,020	10,622,881	50,224 494
Japanese local government bonds U.S. Treasury bonds and federal agency securities	162,665	418	34,114	76	196,779	494
Other foreign government bonds	196,990	202			196,990	202
Agency mortgage-backed securities ⁽¹⁾	30,913	202	9,504	207	40,417	434
Residential mortgage-backed securities	9,524	62	5,450	89	14,974	
Commercial mortgage-backed securities	15,115	85	7,478	21	22,593	106
Japanese corporate bonds and other debt	,		.,		,.,.	
securities Foreign corporate bonds and other debt	669,572	5,507	608,361	3,265	1,277,933	8,772
securities	152,058	165	5,564	3	157,622	168
Total	11,576,157	49,870	954,032	10,681	12,530,189	60,551
Held-to-maturity securities:						
Debt securities:						
Agency mortgage-backed securities ⁽²⁾		_	191,244	1,303	191,244	1,303
Total			191,244	1,303	191,244	1,303
2021						
Available-for-sale securities:						
Debt securities:	0 000 770	1.024	4 0 5 0 5 1 0	22 (20)	1 4 0 5 5 400	04560
Japanese government bonds		1,924	4,058,718	32,638	14,057,490	,
Japanese local government bonds U.S. Treasury bonds and federal agency		323	130,384	335	255,442	658
securities	38,625	46	_	_	38,625	46
Other foreign government bonds	576,415	209			576,415	209
Agency mortgage-backed securities ⁽¹⁾	70,088	120	36,989	567	107,077	687
Residential mortgage-backed securities	9,270		11,435	136	20,705	188
Commercial mortgage-backed securities	12,530	6	10,351	33	22,881	39
Japanese corporate bonds and other debt	278,698	953	843,026	2,621	1,121,724	3,574
Foreign corporate bonds and other debt securities	233,405	1,426	_		233,405	1,426
Total	11,342,861	5,059	5,090,903	36,330	16,433,764	41,389

Notes:

(1) Agency mortgage-backed securities presented in this line consist of Japanese agency mortgage-backed securities, of which the fair values were ¥40,417 million at March 31, 2020, and ¥107,077 million at March 31, 2021. All Japanese agency mortgage-backed securities are issued by Japan Housing Finance Agency, a Japanese government-sponsored enterprise.

(2) All Agency mortgage-backed securities presented in this line are Ginnie Mae securities.

At March 31, 2021, the MHFG Group did not intend to sell the debt securities in an unrealized loss position and it was not more likely than not that the MHFG Group would be required to sell them before the recovery of their amortized cost bases. For Japanese government bonds, U.S. Treasury bonds and federal agency securities and Agency mortgage-backed securities, their entire amortized cost bases were expected to be recovered since the unrealized losses had not resulted from credit deterioration, but primarily from changes in interest rates. For the debt securities other than those described above, except for the securities for which credit losses have been recognized in income, the MHFG Group determined that their entire amortized cost bases were below their amortized cost bases, the external and/or internal ratings and the present values of cash flows expected to be collected. Based on the aforementioned evaluation, except for the securities for which credit losses have been recognized in income, the MHFG Group determined that the present values of cash flows expected to be collected. Based on the aforementioned evaluation, except for the securities for which credit losses have been recognized in income, the MHFG Group determined that the debt securities for solve of cash flows expected to be collected. Based on the aforementioned evaluation, except for the securities for which credit losses have been recognized in income, the MHFG Group determined that the debt securities in an unrealized loss position were not considered credit losses.

Realized gains and losses

The following table shows the realized gains and losses on sales of available-for-sale securities for the fiscal years ended March 31, 2019, 2020 and 2021. See "Consolidated Statements of Cash Flows for the fiscal years ended March 31, 2019, 2020 and 2021" for the proceeds from sales of investments.

	2019	2020	2021
	(in 1	millions of yer	1)
Gross realized gains	23,777	41,903	3,309
Gross realized losses	(26,299)	(13,398)	(24,407)
Net realized gains (losses) on sales of available-for-sale securities	(2,522)	28,505	(21,098)

Equity securities

Equity securities include securities which have readily determinable fair values, securities which qualify for the practical expedient to estimate fair value using the net asset value per share (or its equivalent), and securities which are without readily determinable fair values. Equity securities which have readily determinable fair values mainly consist of common stock of Japanese listed companies. Equity securities without readily determinable fair values include non-marketable stock including preferred stock issued by equity method investees.

Net gains and losses

The following table shows the details of the net gains and losses on Equity securities for the fiscal years ended March 31, 2019, 2020 and 2021:

	2019	2020	2021
	(in	millions of yer	n)
Net gains (losses) recognized during the period on equity securities Less: Net gains (losses) recognized during the period on equity securities sold	(155,947)	(557,391)	850,567
during the period	34,034	1,710	82,969
Unrealized gains (losses) recognized during the reporting period on equity			
securities still held at the reporting period	(189,981)	(559,101)	767,598

Equity securities without readily determinable fair values

The following table shows carrying amounts of equity securities without readily determinable fair values, for which the measurement alternative is used, and cumulative amounts due to downward adjustments and impairments and upward adjustments, at March 31, 2019, 2020 and 2021:

	2019	2020	2021
	(in	millions of ye	n)
Carrying amounts at the end of the period	212,270	419,775	186,146
Downward adjustments and impairments	1,413	2,435	5,087
Upward adjustments	2,373	9,128	9,216

The following table shows amounts recognized in earnings during the period due to downward adjustments and impairments and upward adjustments for equity securities without readily determinable fair values.

	2019	2020	2021
	(in	millions of yen	l)
Downward adjustments and impairments	1,413	1,272	3,084
Upward adjustments	2,373	6,928	404

The MHFG Group elected to measure all equity securities without readily determinable fair values, which do not qualify for the practical expedient to estimate fair value, using the measurement alternative, which is made on an instrument-by-instrument basis. Under the measurement alternative, equity securities are carried at cost plus or minus changes resulting from observable price changes in orderly transactions for the identical or similar securities of the same issuer. In addition, the MHFG Group assesses whether these equity securities are impaired. Impairment is primarily based on a liquidation value technique that considers the financial condition, credit ratings, and near-term prospects of the issuers. When observable price changes or impairments exist, the securities are adjusted to fair value, with the full difference between the fair value of the security and its carrying amount recognized in earnings.

Other investments

The following table summarizes the composition of Other investments at March 31, 2020 and 2021:

	2020	2021
	(in million	s of yen)
Equity method investments	404,513	460,025
Investments held by consolidated investment companies	39,438	55,321
Total	443,951	515,346

Equity method investments

Investments in investees over which the MHFG Group has the ability to exert significant influence are accounted for using the equity method of accounting. Such investments included marketable equity securities with carrying values of ¥213,243 million and ¥229,156 million, at March 31, 2020 and 2021, respectively. The aggregate market values of these marketable equity securities were ¥287,488 million and ¥424,267 million, respectively. The majority of aggregate market values of these marketable equity securities include Orient Corporation, the Chiba Kogyo Bank, Ltd., Joint Stock Commercial Bank for Foreign Trade of Vietnam and Mizuho Leasing Company, Limited of which the MHFG Group's proportionate share of the total outstanding common stock were 49.00%, 16.89%, 15.00% and 23.52%, respectively, as of March 31, 2021. In addition, equity method

investments include non-marketable equity securities such as Matthews International Capital Management, LLC and Custody Bank of Japan, Ltd. of which the MHFG Group's proportionate share of the total outstanding common stock were 16.41% and 27.00%, respectively, as of March 31, 2021.

Investments held by consolidated investment companies

The MHFG Group consolidates certain investment companies over which it has control through either ownership or other means. Investment companies are subject to specialized industry accounting which requires investments to be carried at fair value, with changes in fair value recorded in earnings. The MHFG Group maintains this specialized industry accounting for investments held by consolidated investment companies, which consist of marketable and non-marketable investments.

4. Loans

The table below presents loans outstanding by domicile and industry of borrower at March 31, 2020 and 2021:

	2020	2021
	(in millio	ns of yen)
Domestic:		
Manufacturing	9,731,028	11,010,644
Construction and real estate	9,603,433	10,492,162
Services	5,992,511	6,406,710
Wholesale and retail	5,219,727	5,357,287
Transportation and communications	3,832,884	3,885,807
Banks and other financial institutions ⁽¹⁾	4,634,442	4,695,677
Government and public institutions	2,198,805	1,898,137
Other industries ⁽²⁾	5,389,347	5,918,260
Individuals:		
Mortgage loans	8,567,099	8,193,398
Other	861,235	790,184
Total domestic	56,030,511	58,648,266
Foreign:		
Commercial and industrial ⁽³⁾	20,818,709	19,454,623
Banks and other financial institutions ⁽⁴⁾	10,475,277	10,448,778
Government and public institutions	317,284	177,385
Other	35,388	18,843
Total foreign	31,646,658	30,099,629
Total	87,677,169	88,747,895
Less: Unearned income and deferred loan fees-net	149,081	167,028
Total loans before allowance for credit losses on loans	87,528,088	88,580,867

Notes:

- (1) Banks and other financial institutions of domestic includes mainly banks, securities companies, insurance companies and credit card companies.
- (2) Other industries of domestic includes trade receivables and lease receivables of consolidated VIEs.
- (3) Commercial and industrial of foreign includes ¥173,312 million and ¥221,908 million of lease receivables that are receivables arising from direct financing leasing for the fiscal years ended March 31, 2020 and 2021, respectively.
- (4) Banks and other financial institutions of foreign includes mainly banks and financial services companies.

Net losses on sales of loans were ¥2,018 million, ¥1,036 million and ¥8,172 million including unrealized losses related to recording loans held for sale at the lower of cost or fair value for the fiscal years ended March 31, 2019, 2020 and 2021, respectively. The gains and losses on sales of loans are recorded in Other noninterest income and expenses, respectively.

Credit quality information

In accordance with the MHFG Group's credit risk management policies, the Group uses an internal rating system that consists of credit ratings for the corporate portfolio segment and pool allocations for the retail portfolio segment as the basis of its risk management infrastructure. Credit ratings consist of obligor ratings which represent the level of credit risk of the obligor, and transaction ratings which represent the ultimate possibility of losses expected on individual loans by taking into consideration various factors such as collateral or guarantees involved. In principle, obligor ratings are applied to all obligors except those to which pool allocations are applied, and are subject to regular review at least once a year as well as special review which is required whenever the obligor's credit standing changes. Pool allocations are applied to small loans that are less than a specified amount by pooling customers and loans with similar risk characteristics, and the risk is assessed mainly based on past due status and managed according to such pools. The Group generally reviews the appropriateness and effectiveness of the approach to obligor ratings and pool allocations once a year in accordance with predetermined policies and procedures. See Note 3 "Investments" for the credit losses related to held-to-maturity and available-for-sale debt securities.

The Group does not record expected credit losses for accrued interest receivables because uncollectible accrued interest is reversed through interest income in a timely manner in line with the Group's nonaccrual and past due policies for loans. The amount of accrued interest receivables at March 31, 2021 was ¥77,764 million and included in Accrued income.

The table below presents the MHFG Group's definition of obligor ratings used by MHBK and MHTB, and equivalent obligor ratings are determined for the other subsidiaries:

Obligor category ⁽¹⁾⁽²⁾	Obligor rating	Definition
Normal	А	Obligors whose certainty of debt fulfillment is very high, hence their level of credit risk is very low.
	В	Obligors whose certainty of debt fulfillment poses no problems for the foreseeable future, and their level of credit risk is low.
	С	Obligors whose certainty of debt fulfillment and their level of credit risk pose no problems for the foreseeable future.
	D	Obligors whose current certainty of debt fulfillment poses no problems, however, their resistance to future economic environmental changes is low.
Watch	E1	Obligors that require observation going forward because of either minor concerns regarding their financial position, or their somewhat weak or unstable business conditions.
	E2	Obligors that require special observation going forward because of problems with their borrowings such as reduced or suspended interest payments, problems with debt fulfillment such as failure to make principal or interest payments, or problems with their financial position as a result of their weak or unstable business conditions.
Intensive control	F	Obligors that are not yet bankrupt but are in financial difficulties and are deemed likely to become bankrupt in the future because of insufficient progress in implementing their management improvement plans or other measures (including obligors that are receiving ongoing support from financial institutions).
Substantially bankrupt	G	Obligors that have not yet become legally or formally bankrupt but are substantially insolvent because they are in serious financial difficulties and are deemed to be incapable of being restructured.
Bankrupt	Н	Obligors that have become legally or formally bankrupt.

Notes:

(1) Special attention obligors are watch obligors with debt in TDR or 90 days or more delinquent debt. Loans to such obligors are considered nonaccrual.

(2) The Group classifies loans to special attention, intensive control, substantially bankrupt and bankrupt obligors as nonaccrual loans.

MIZUHO FINANCIAL GROUP, INC. AND SUBSIDIARIES

NOTES TO CONSOLIDATED FINANCIAL STATEMENTS—(Continued)

The table below presents credit quality information of loans based on the MHFG Group's internal rating system at March 31, 2020 and 2021:

					March 3	1 2021				March 31, 2020
			Term	loans by or		,				2020
		2020	2019	2018	2017	2016	Prior to 2016	Revolving Loans	Total	Total
					(in m	illions of	ven)			
Domestic:										
Corpora Lar	te: ge companies:									
Ear	Normal obligors	14,351,596	6,173,182	6,884,219	2,384,565	2,105,541	2,256,613	6,819,851	40,975,567	37,941,346
	Watch obligors excluding special	151 406	86 200	96 100	61 705	40.007	35.681	100 262	500 721	040 200
	attention obligors Nonaccrual loans		86,390 196,945	86,199 38,490	61,785 129,066	40,907 28,650	35,081 9,547	128,363 194,607	590,731 816,416	840,289 343,439
Sm	all and medium-sized companies:		-, -,,				,,			
	Normal obligors	633,438	463,744	397,656	224,791	205,687	502,707	518,612	2,946,635	2,941,599
	Watch obligors excluding special attention obligors	62,300	24,245	30,007	13,547	13,536	24,430	29,041	197,106	189,075
	Nonaccrual loans		10,794	7,341	5,168	3,154	8,852	· · ·	142,400	,
Retail:	using Loon.									
Но	using Loan: Normal obligors	785,194	588,599	588,535	600,179	741.969	4,599,546	_	7,904.022	8,215,781
	Watch obligors excluding special		,			,				
	attention obligors	2,041	1,075	1,566	1,343	2,127	39,046	—	47,198	· · ·
Oth	Nonaccrual loans	20,706	2,268	1,399	1,421	1,640	35,135	_	62,569	57,696
04	Normal obligors	431,277	154,675	127,379	88,649	85,042	317,237	526,703	1,730,962	1,783,779
	Watch obligors excluding special	50.010	14 000	10 450	5 000	2 7 1 2	5 70/	10 5 4 5	100.000	01.462
	attention obligors		14,288 2,086	10,450 1,145	5,888 901	3,713 837	5,796 8,780	10,545 12,557	100,892 58,900	· · ·
Sovereig		52,574	2,000	1,145	201	057	0,700	12,557	50,700	57,702
-	Normal obligors	1,466,468	80,260	128,702	71,943	75,389	389,777	12,615	2,225,154	2,559,420
	Watch obligors excluding special attention obligors	4,312	3,594	2,164	635	31			10,736	10,939
	Nonaccrual loans			2,104			_	_	10,750	10,939
Banks a	nd other financial institutions ⁽⁴⁾ :	54.054		.			<0.001			
	Normal obligors	51,874	135,135	241,418	24,097	84,244	60,281	162,622	759,671	828,666
	attention obligors	_	_	_	_		_	_		
	Nonaccrual loans		—	—	—		—	—		—
	Total domestic	18,340,767	7,937,280	8,546,670	3,613,978	3,392,467	8,293,428	8,444,369	58,568,959	56,030,511
Foreign:										
Čorpora		10.010.010								
	Normal obligors	12,813,813	4,614,310	2,558,432	922,526	655,823	1,143,658	4,501,155	27,209,717	28,555,991
	attention obligors	196,054	36,915	72,529	54,514	894	25,009	127,553	513,468	336,470
	Nonaccrual loans		29,657	12,547	3,034	4,417	17,394	14,580	143,286	135,522
Retail:	Normal obligors	2,100	2,342	1,468	1,034	1.074	1,401	18	9,437	30,862
	Normal obligors	2,100	2,342	1,408	1,034	1,074	1,401	10	9,437	30,802
	attention obligors	—	—	—	14	_	13	—	27	858
Sovereig	Nonaccrual loans	_	_	_	_	_	_	_	_	6
Sovereis	Normal obligors	96,177	78,727	26,569	157,256		4,474	69,320	432,523	558,384
	Watch obligors excluding special		,	- ,	,		, .	,		
	attention obligors		710	—	—	_	20,118	—	20,118	
Banks a	Nonaccrual loansnd other financial institutions ⁽⁵⁾ :	_	710	_	_	_	_	_	710	_
Dunks u	Normal obligors	1,030,080	317,635	275,695	18,272	1,497	3,105	25,145	1,671,429	2,008,516
	Watch obligors excluding special	6 0 4 1		70		4 77 4			11 102	70
	attention obligors		_	78	_	4,774	_	_	11,193	78
			5 080 204	2 0/7 210	1 156 650	668 470	1 215 172	1 737 771	30 011 009	31 6/6 650
T-4-1	Total foreign						<u> </u>	4,737,771		
1 otal		52,546,989	13,017,576	11,493,988	4,770,628	4,060,946	9,308,600	13,182,140	88,380,867	8/,0//,169

- (3) There were no significant revolving line of credit arrangements that converted to term loans during the fiscal year ended March 31, 2021.
- (4) Banks and other financial institutions of domestic includes mainly banks and securities companies.

(5) Banks and other financial institutions of foreign includes mainly banks.

Nonaccrual loans

The MHFG Group considers loans to be nonaccrual when it is probable that the Group will be unable to collect all the scheduled payments of principal and interest when due according to the contractual terms of the loans. The Group classifies loans to special attention, intensive control, substantially bankrupt and bankrupt obligors as nonaccrual loans. There are no loans that are ninety days past due and still accruing. The Group does not have any loans to borrowers that cause management to have serious doubts as to the ability of such borrowers to comply with the present loan repayment terms for the periods presented other than those already designated as nonaccrual loans. The table below presents nonaccrual loans information at March 31, 2020 and 2021:

		Amortized cost				
	Nonaccrual loans with an allowance	Nonaccrual loans without an allowance	Total nonaccrual loans	Interest income recognized		
		(in millions	of yen)			
$\frac{2020}{2}$						
Domestic: Corporate:						
Large companies	333,442	9,997	343,439	4,155		
Small and medium-sized companies	102,786	16,973	119,759	1,724		
Retail:	20.2(2	20,422	57 (0)	027		
Housing Loan Others	28,263 36,220	29,433 23,562	57,696 59,782	937 846		
Total domestic						
	500,711	79,965	580,676	7,662		
Foreign: Total foreign	95,289	40,239	135,528	3,032		
e						
Total	596,000	120,204	716,204	10,694		
<u>2021</u>						
Domestic:						
Corporate: Large companies	800,329	16.087	816.416	13,050		
Small and medium-sized companies	121,031	21,369	142,400	13,050		
Retail:			,	-,		
Housing Loan	37,006	25,563	62,569	1,073		
Others	37,884	21,016	58,900	806		
Total domestic	996,250	84,035	1,080,285	16,688		
Foreign:						
Total foreign	117,300	26,696	143,996	2,422		
Total	1,113,550	110,731	1,224,281	19,110		

Notes:

(1) Amounts represent the outstanding balances of nonaccrual loans. The MHFG Group's policy for placing loans in nonaccrual status corresponds to the Group's definition of nonaccrual loans.

Notes:

⁽¹⁾ Special attention obligors are watch obligors with debt in TDR or 90 days or more delinquent debt. Loans to such obligors are considered nonacccrual.

⁽²⁾ The primary component of the retail portfolio segment is housing loans to individuals which obligor category is classified based on past due status. The trigger to reclassify obligors from normal obligors to watch obligors excluding special attention obligors is when the past due status is more than 30 days.

- (2) Amounts represent the amount of interest income on nonaccrual loans recognized on a cash basis and included in Interest income on loans in the consolidated statements of income.
- (3) The majority of total foreign consist of corporate.

The remaining balance of nonaccrual loans that have been partially charged off, was ¥20,378 million and ¥20,197 million as of March 31, 2020 and 2021, respectively.

Troubled debt restructurings

The MHFG Group considers a loan modification to be a TDR when, for economic or legal reasons related to the obligor's financial difficulties, it grants a concession to the obligor that it would not otherwise consider. The Group considers the relevant obligor to be in financial difficulty generally when its obligor rating is E2 or below. The following table presents modified loans that were determined to be TDRs during the fiscal years ended March 31, 2020 and 2021:

	Loan forgiver equity	Interest rate reduction and/or postponement of	
	Recorded investment ⁽¹⁾ Charge-offs		principal and/or interest
		(in millions of	yen)
2020			
Domestic:			
Corporate:	(00	4.000	255 (1)
Large companies	689	4,002	357,616
Small and medium-sized companies	_		99,778
Retail:			5,814
Housing Loan			15,622
Total domestic	689	4,002	478,830
Foreign:			
Total foreign	466	4,906	114,159
Total	1,155	8,908	592,989
2021			
Domestic:			
Corporate:			
Large companies	_	160	597,281
Small and medium-sized companies			120,798
Retail:			
Housing Loan	—	—	21,548
Others	_	_	20,604
Banks and other financial institutions			3,200
Total domestic		160	763,431
Foreign:			
Total foreign	2,614	4,385	163,149
Total	2,614	4,545	926,580

Notes:

(1) Amounts represent the book values of loans immediately after the restructurings.

(2) The majority of total foreign consist of corporate.

Payment default is deemed to occur when the loan becomes three months past due or the obligor is downgraded to the category of substantially bankrupt or bankrupt. The following table presents payment defaults which occurred during the fiscal years ended March 31, 2020 and 2021 with respect to the loans modified as TDRs within the previous twelve months:

	Recorded investment		
	2020	2021	
	(in milli	ons of yen)	
Domestic:			
Corporate:			
Large companies	20,133	10,590	
Small and medium-sized companies	5,127	5,603	
Retail:			
Housing Loan	1,134	810	
Others	3,978	2,133	
Total domestic	30,372	19,136	
Foreign:			
Total foreign	11,442	47,239	
Total	41,814	66,375	

Age analysis of past due loans

The table below presents an analysis of the age of the amortized cost basis in loans that are past due at March 31, 2020 and 2021:

	30-59 days past due	60-89 days past due	90 days or more past due	Total past due	Current	Total
			(in millions	of yen)		
2020						
Domestic:						
Corporate:			20.244	10.500		20 125 051
Large companies	2,146	2,013	38,364	42,523	39,082,551	39,125,074
Small and medium-sized companies	2,347	894	9,187	12,428	3,238,005	3,250,433
Retail:	15,703	10,078	26.690	52,471	8,278,484	Q 220 055
Housing Loan	6,179	2,013	15,239	23,431	8,278,484 1,901,593	8,330,955 1,925,024
Sovereign	0,179	2,015	15,259	25,451	2,570,359	2,570,359
Banks and other financial institutions		_	_	_	828,666	2,370,339 828,666
Total domestic	26,375	14,998	89,480	130,853	55,899,658	56,030,511
Foreign:						
Total foreign	1,214	181	28,722	30,117	31,616,541	31,646,658
Total	27,589	15,179	118,202	160,970	87,516,199	87,677,169
2021						
Domestic:						
Corporate:						
Large companies	1,275	4,607	27,387	33,269	42,349,445	42,382,714
Small and medium-sized companies	1,386	_	9,185	10,571	3,275,570	3,286,141
Retail:						
Housing Loan	9,776	7,102	21,257	38,135	7,975,654	8,013,789
Others	5,165	1,123	12,012	18,300	1,872,454	1,890,754
Sovereign	_	_	_		2,235,890	2,235,890
Banks and other financial institutions					759,671	759,671
Total domestic	17,602	12,832	69,841	100,275	58,468,684	58,568,959
Foreign:						
Total foreign		7,477	30,795	38,272	29,973,636	30,011,908
Total	17,602	20,309	100,636	138,547	88,442,320	88,580,867

Note: The majority of total foreign consist of corporate.

Collateral Dependent Loans

The MHFG Group uses, as a practical expedient, the fair value of the collateral when recording the net carrying amounts of loans and determining the allowance for credit losses of such loans, for which the repayment is expected to be provided substantially through the operation or sale of the collateral, when the borrower is experiencing financial difficulty based on the assessment as of the reporting date. As of March 31, 2021, collateral relating to these loans comprised of real estate, exchange traded equity securities and deposits, etc., and primarily collateral type was real estate. There were no significant changes in the extent to which collateral secures these loans during this fiscal year and no significant concentration of collateral against any portfolio segment.

5. Allowance for credit losses on loans

Changes in Allowance for credit losses on loans by portfolio segment for the fiscal years ended March 31, 2019, 2020 and 2021 are shown below:

	Corporate	Retail	Total	
	(in millions of yen)			
2019 Balance at beginning of fiscal year	275,825	34,077	309,902	
Provision (credit) for credit losses on loans	30,720	1,739	32,459	
Charge-offs	(39,815) 12,732	(7,709) 1,371	(47,524) 14,103	
Net charge-offs	(27,083)	(6,338)	(33,421)	
Others (Note)	(1,507)	(232)	(1,739)	
Balance at end of fiscal year	277,955	29,246	307,201	
2020				
Balance at beginning of fiscal year	277,955	29,246	307,201	
Provision (credit) for credit losses on loans	149,915	6,285	156,200	
Charge-offs	(35,021) 26,338	(9,337) 1,578	(44,358) 27,916	
Net charge-offs	(8,683)	(7,759)	(16,442)	
Others (Note)	(6,161)	57	(6,104)	
Balance at end of fiscal year	413,026	27,829	440,855	
2021				
Balance at beginning of fiscal year	413,026	27,829	440,855	
April 1, 2020 adoption of CECL	77,514	78,241	155,755	
Adjusted Balance at beginning of period	490,540	106,070	596,610	
Provision (credit) for credit losses on loans	124,086	(11,310)	112,776	
Charge-offs	(72,212) 13,047	(6,589) 888	(78,801) 13,935	
Net charge-offs	(59,165)	(5,701)	(64,866)	
Others (Note)	7,009	(680)	6,329	
Balance at end of fiscal year	562,470	88,379	650,849	

Note: Others includes primarily foreign exchange translation.

6. Premises and equipment

Premises and equipment at March 31, 2020 and 2021 consist of the following:

	2020	2021
	(in millions of yen)	
Land	557,943	569,337
Buildings	657,774	737,144
Equipment and furniture	442,302	414,201
Leasehold improvements	228,383	222,296
Construction in progress	73,164	23,441
Software	1,359,120	1,372,364
Total	3,318,686	3,338,783
Less: Accumulated depreciation and amortization	1,462,438	1,527,325
Premises and equipment—net	1,856,248	1,811,458

Depreciation and amortization expense for premises and equipment for the fiscal years ended March 31, 2019, 2020 and 2021 was ¥345,560 million, ¥234,457 million and ¥223,164 million, respectively.

Depreciation and amortization expense related to software was reported in General and administrative expenses, and all other depreciation and amortization expense was reported in Occupancy expenses.

The MHFG Group recognized impairment losses of ¥27,428 million on premises and equipment for the fiscal year ended March 31, 2019, of which ¥8,910 million was recorded in General and administrative expenses and ¥18,518 million was recorded in Occupancy expenses. Such losses included ¥15,761 million of impairment losses primarily on real estate of certain branches recognized in Retail & Business Banking Company. In relation to the Group's branch network strategy, these branches are either no longer being used for its banking operations or the carrying amounts are not recoverable because of the Group's intention to close these branches.

The MHFG Group recognized impairment losses of \$13,490 million on premises and equipment for the fiscal year ended March 31, 2020, of which \$6,813 million was recorded in General and administrative expenses and \$6,677 million was recorded in Occupancy expenses. Such losses included \$6,774 million of impairment losses related mainly to entity-wide software that are no longer to be used. In addition, \$5,587 million of impairment losses were recognized on real estate used mainly as the entity-wide assets and certain branches in Retail & Business Banking Company. These real estates are either no longer being used or the carrying amounts are not recoverable.

The MHFG Group recognized impairment losses of ¥7,101 million on premises and equipment for the fiscal year ended March 31, 2021, of which ¥3,872 million was recorded in General and administrative expenses and ¥3,229 million was recorded in Occupancy expenses. Such losses included ¥3,397 million of impairment losses related mainly to entity-wide software that are no longer to be used. In addition, ¥2,275 million of impairment losses were recognized on real estate used mainly as certain branches in Global Corporate Company or Retail & Business Banking Company. These real estates are either no longer being used or the carrying amounts are not recoverable.

7. Goodwill and intangible assets

Goodwill

The changes in Goodwill during the fiscal years ended March 31, 2019, 2020 and 2021 are as follows:

	2019	2020	2021
	(in	millions of y	en)
Balance at beginning of fiscal year	95,184	95,151	92,997
Impairment losses recognized	_	(2,155)	(302)
Foreign exchange translation	(33)	1	_
Balance at end of fiscal year	95,151	92,997	92,695
Gross amount of goodwill ^(Note)	169,489	169,313	167,552
Accumulated impairment losses	74,338	76,316	74,857

Note: Goodwill is recorded at a designated reporting unit level for the purpose of assessing impairment. Goodwill is not allocated to the reportable segments in Note 31 "Business segment information."

Intangible assets

The table below presents the gross carrying amount, accumulated amortization and net carrying amount of intangible assets, at March 31, 2020 and 2021:

	2020			2021		
	Gross carrying amount	Accumulated amortization	Net carrying amount	Gross carrying amount	Accumulated amortization	Net carrying amount
			(in million	ns of yen)		
Intangible assets subject to amortization:						
Customer relationships ^(Note)	126,979	70,904	56,075	126,979	79,362	47,617
Other	1,693	1,460	233	1,429	1,234	195
Total	128,672	72,364	56,308	128,408	80,596	47,812
Intangible assets not subject to amortization:						
Total	8,381		8,381	8,309		8,309
Total	137,053	72,364	64,689	136,717	80,596	56,121

Note: Customer relationships were acquired in connection with the merger of MHSC and Shinko on May 7, 2009 and the integration among asset management companies on October 1, 2016. See Note 1 "Basis of presentation and summary of significant accounting policies" for further information.

For the fiscal years ended March 31, 2019, 2020 and 2021, the MHFG Group recognized ¥9,604 million, ¥9,267 million and ¥8,513 million, respectively, of amortization expense in respect of intangible assets, reported in Other noninterest expenses.

The table below presents the estimated aggregate amortization expense in respect of intangible assets for the next five years:

(in millions of yen)

7,692

7,175

6.661

6,149 5,645

.

.

Fiscal year ending March 31:
2022
2023
2024

2025

2026

8. Pledged assets and collateral

The following amounts, by balance sheet classification, have been pledged as collateral for borrowings and for other purposes at March 31, 2020 and 2021:

	2020	2021
	(in billior	is of yen)
Interest-bearing deposits in other banks	69	71
Trading account assets	5,705	7,424
Investments	4,155	5,573
Loans	3,887	10,417
Other assets	2,786	2,291
Total	16,602	25,776

The associated liabilities collateralized by the above assets at March 31, 2020 and 2021 are summarized below:

	2020	2021
	(in billion	ns of yen)
Deposits	1,057	764
Payables under repurchase agreements	5,480	6,334
Payables under securities lending transactions	1,094	1,185
Other short-term borrowings	4,014	6,272
Long-term debt	213	192
Total	11,858	14,747

The Bank of Japan ("the BOJ") requires private depository institutions to maintain a certain amount of funds as reserves in current accounts with the BOJ, based on average deposit balances and certain other factors. There are similar reserve deposit requirements for foreign branches and subsidiaries engaged in banking businesses in foreign countries. These amounts are deemed to be restricted cash. At March 31, 2020 and 2021, the deposit amounts maintained with the BOJ and foreign central banks, which were included in Cash and due from banks and Interest-bearing deposits in other banks, were \$38,808 billion and \$46,346 billion, respectively. These balances included the reserve funds required to be maintained by the MHFG Group, which amounted to \$1,507 billion at March 31, 2020 and 2021, respectively.

At March 31, 2020 and 2021, the MHFG Group had received collateral that can be sold or repledged, with a fair value of ¥20,663 billion and ¥13,882 billion, respectively, of which ¥18,824 billion and ¥12,583 billion, respectively, was sold and repledged. Such collateral was primarily obtained in connection with resale or

securities borrowing agreements, and was generally used as collateral for repurchase or securities lending agreements, or to cover short sales. This collateral received isn't recognized on balance sheet.

9. Deposits

The balances of time deposits and certificates of deposit issued by domestic offices in amounts of ¥10 million (approximately US\$90 thousand at the Federal Reserve Bank of New York's noon buying rate on March 31, 2021) or more and the balances of these deposits issued by foreign offices in amounts of US\$100,000 or more at March 31, 2020 and 2021 are as follows:

	2020	2021
	(in millions of yen)	
Domestic offices:		
Time deposits	14,684,619	11,858,071
Certificates of deposit	7,558,770	10,599,046
Total	22,243,389	22,457,117
Foreign offices:		
Time deposits	18,008,751	14,979,260
Certificates of deposit	5,723,792	6,593,526
Total	23,732,543	21,572,786

The aggregate amount of demand deposits in overdraft status that have been reclassified as loan balances at March 31, 2020 and 2021 was ¥696 billion and ¥627 billion, respectively.

MIZUHO FINANCIAL GROUP, INC. AND SUBSIDIARIES

NOTES TO CONSOLIDATED FINANCIAL STATEMENTS—(Continued)

The balance and remaining maturities of time deposits and certificates of deposit issued by domestic and foreign offices at March 31, 2021 are shown in the following table:

	Time deposits	Certificates of deposit	Total
	(in millions of yen)		
Domestic offices:			
Due in one year or less	16,782,005	10,445,126	27,227,131
Due after one year through two years	1,501,777	152,660	1,654,437
Due after two years through three years	1,130,362	760	1,131,122
Due after three years through four years	352,954		352,954
Due after four years through five years	353,188	500	353,688
Due after five years	199,933		199,933
Total	20,320,219	10,599,046	30,919,265
Foreign offices:			
Due in one year or less	14,929,051	6,425,624	21,354,675
Due after one year through two years	32,554	11,392	43,946
Due after two years through three years	23,319	72,110	95,429
Due after three years through four years	2,490	84,400	86,890
Due after four years through five years	47		47
Due after five years			
Total	14,987,461	6,593,526	21,580,987
Total	35,307,680	17,192,572	52,500,252

10. Due to trust accounts

MHTB holds assets on behalf of its customers in an agent, fiduciary or trust capacity. Such trust account assets are not the MHFG Group's proprietary assets and are managed and accounted for separately. However, the cash in individual trust accounts is often placed with MHTB for the customers' short-term investment needs. These amounts which MHTB owes to the trust accounts are recorded as Due to trust accounts.

11. Short-term borrowings and long-term debt

Short-term borrowings

Short-term borrowings consist of Due to trust accounts, Call money and funds purchased, Payables under repurchase agreements and securities lending transactions, and Other short-term borrowings.

Details of Other short-term borrowings at March 31, 2020 and 2021 are as follows:

	2020	2021
	(in million	s of yen)
Short-term notes issued by consolidated VIEs of asset-backed commercial paper		
programs ⁽¹⁾	54,658	32,546
Commercial paper and short-term notes issued by MHFG's subsidiaries ^{(1) (2)}	730,089	2,528,568
Borrowings from the Bank of Japan	4,002,781	6,253,123
Other	126,957	271,675
Total	4,914,485	9,085,912

Notes:

- (1) Short-term notes are issued under the laws of Japan in the form of commercial paper.
- (2) The amounts of commercial paper and short-term notes issued by MHFG's subsidiaries were ¥411,089 million and ¥319,000 million, respectively, at March 31, 2020, and ¥2,105,068 million and ¥423,500 million, respectively, at March 31, 2021.

Long-term debt

Long-term debt with original maturities of more than one year at March 31, 2020 and 2021 is comprised of the following:

	2020	2021
	(in millio	ns of yen)
Obligations under finance leases	16,250	9,170
Loan participation borrowings	149,398	169,069
Senior borrowings and bonds	6,402,157	7,494,512
Subordinated borrowings and bonds	3,778,347	4,033,720
Total	10,346,152	11,706,471

The following table presents the interest rates and maturities of senior borrowings and bonds, and subordinated borrowings and bonds:

	Interest rates ⁽¹⁾	Maturities ⁽²⁾	2020	2021
	(%)		(in millio	ns of yen)
Senior borrowings and bonds:				
fixed rate denominated in Japanese yen	0.00-8.10	Apr.2021-Mar.2051	549,647	547,133
fixed rate denominated in U.S. dollars	0.00-4.40	Apr.2021-Mar.2048	2,744,713	3,275,076
fixed rate denominated in other				
currencies	0.00-6.00	Apr.2021-Sep.2039	609,346	838,247
floating rate denominated in Japanese yen	0.00-52.00	Apr.2021-Mar.2051	606,095	584,606
floating rate denominated in U.S. dollars	0.00-48.10	Apr.2021-Dec.2060	1,682,540	2,035,844
floating rate denominated in other				
currencies	0.00-18.80	Apr.2021-Nov.2030	209,816	213,606
Total			6,402,157	7,494,512
Subordinated borrowings and bonds:				
fixed rate denominated in Japanese yen	0.39-4.26	Sep.2021-Perpetual	3,370,234	3,618,520
fixed rate denominated in U.S. dollars	4.30-4.70	Jul.2022-Oct.2025	408,113	415,200
Total			3,778,347	4,033,720
Total			10,180,504	11,528,232

Notes:

(1) The interest rates disclosed reflect the range of contractual rates in effect at March 31, 2021.

(2) Maturity information disclosed is the range of maturities at March 31, 2021.

(3) None of the long-term debt issuances above are convertible to common stock.

(4) Certain debt agreements permit the MHFG Group to redeem the related debt, in whole or in part, prior to maturity at the MHFG Group's option on terms specified in the respective agreements.

The following is a summary of contractual maturities of long-term debt subsequent to March 31, 2021:

	(in millions of yen)
Fiscal year ending March 31:	
2022	1,379,864
2023	1,348,532
2024	810,662
2025	1,366,608
2026	579,809
2027 and thereafter	6,220,996
Total	11,706,471

12. Other assets and liabilities

The following table sets forth the details of other assets and liabilities at March 31, 2020 and 2021:

	2020	2021
	(in millio	ns of yen)
Other assets:		
Accounts receivable:		
Receivables from brokers, dealers and customers for securities transactions	,	2,339,902
Other	358,702	393,410
Collateral pledged:		
Collateral pledged for derivative transactions	1,246,026	1,088,847
Margins provided for futures contracts	602,039	297,496
Other	941,167	939,557
Prepaid pension cost	711,981	999,962
Right-of-use assets	613,068	611,533
Security deposits	107,294	104,915
Loans held for sale	60,084	29,834
Other	542,079	651,572
Total	5,965,879	7,457,028
Other liabilities:		
Accounts payable:		
Payables to brokers, dealers and customers for securities transactions		2,576,887
Other	375,127	403,501
Guaranteed trust principal ^(Note)	824,431	814,509
Lease liabilities	627,250	636,541
Collateral accepted:		
Collateral accepted for derivative transactions	846,426	763,642
Margins accepted for futures contracts	797,317	555,760
Unearned income	122,072	120,521
Other	1,244,697	1,337,397
Total	6,998,395	7,208,758

Note: Guaranteed trust principal, included in All other liabilities in the disclosure about consolidated VIEs in the accompanying balance sheets, is a liability of certain consolidated trust arrangements that meet the

MIZUHO FINANCIAL GROUP, INC. AND SUBSIDIARIES

NOTES TO CONSOLIDATED FINANCIAL STATEMENTS—(Continued)

definition of a VIE for which the MHFG Group provides guarantees for the repayment of principal. See Note 24 "Variable interest entities and securitizations" for further discussion of the guaranteed principal money trusts.

13. Preferred stock

The composition of preferred stock at March 31, 2019, 2020 and 2021 is as follows:

	March 31, 2019		March 31, 2020		March 31, 2021	
Class of stock	Authorized	Authorized Issued Authorized		Issued	Authorized	Issued
			(number of sh	ares)		
Class XIV preferred stock	90,000,000	—	90,000,000	_	90,000,000	_
Class XV preferred stock	90,000,000	_	90,000,000		90,000,000	
Class XVI preferred stock	150,000,000		150,000,000		150,000,000	

Holders or registered pledgees of preferred stock are entitled to receive annual dividends, and distribution of residual assets of MHFG as set out above at the liquidation value per share, prior to holders of common stock but pari passu among themselves. MHFG may pay up to one-half of the annual dividend payable on each class of preferred stock as an interim dividend. Dividends on preferred stock are not cumulative. Holders of preferred stock are not entitled to vote at a general meeting of shareholders except where the articles of incorporation entitle holders of preferred stock to vote.

Except for the 1-for-10 share consolidation noted in Note 1 "Basis of presentation and summary of significant accounting policies," there was no change in balance of the preferred stock in the fiscal years ended March 31, 2019, 2020 and 2021.

14. Common stock

The following table shows the changes in the number of issued shares of common stock during the fiscal years ended March 31, 2019, 2020 and 2021:

	2019	2020	2021
		(shares)	
Balance at beginning of fiscal year	2,538,964,494	2,539,249,894	2,539,249,894
Issuance of new shares of common stock due to exercise of			
stock acquisition rights	285,400		
Balance at end of fiscal year	2,539,249,894	2,539,249,894	2,539,249,894

15. Dividends

The amount available for dividends under Japan's Companies Act is based on the amount recorded in MHFG's non-consolidated general books of account, maintained in accordance with accounting principles generally accepted in Japan ("Japanese GAAP") and adjusted by post period-end changes. Therefore, the consolidated shareholders' equity under U.S. GAAP has no effect on the determination of the amount available for dividends. On March 31, 2021, MHFG's capital stock, capital surplus and retained earnings were ¥2,256,768 million, ¥1,196,660 million and ¥1,949,956 million, respectively, under Japanese GAAP.

Pursuant to the Companies Act, in making a distribution of retained earnings, an entity must set aside in its legal reserve an amount equal to one-tenth of the amount of retained earnings so distributed, until its legal reserve reaches one-quarter of its capital stock. MHFG's legal reserve at March 31, 2021 was \$1,201,010 million, of which \$1,196,660 million was included in capital surplus and \$4,350 million in retained earnings.

In addition to the provision that requires an appropriation for the legal reserve, the Companies Act and Japan's Banking Act impose certain limitations on the amount available for dividends. Under the Companies Act, MHFG's maximum amount available for dividends, at March 31, 2021, was ¥1,939,807 million, based on the amount recorded in MHFG's general books of account under Japanese GAAP. Under the Banking Act and related regulations, MHFG has to meet the minimum capital adequacy requirements. Distributions of retained earnings, which are otherwise distributable to shareholders, are restricted in order to maintain the minimum capital requirements. See Note 17 "Regulatory matters" for further discussion of regulatory capital requirements.

Payment of dividends on shares of common stock is also subject to the prior payment of dividends on shares of preferred stock, if any are outstanding.

16. Accumulated other comprehensive income (loss), net of tax

Changes in each component of AOCI for the fiscal years ended March 31, 2019, 2020 and 2021 are as follows:

	2019	2020	2021
	(in millions of yen)		1)
AOCI, balance at beginning of fiscal year, previously reported	1,741,894	164,021	(9,494)
Cumulative effect of change in accounting principles	(1,535,142)	(1,052)	—
AOCI, balance at beginning of fiscal year, adjusted	206,752	162,969	(9,494)
Net unrealized gains (losses) on available-for-sale securities:			
Balance at beginning of fiscal year, previously reported	1,556,585	22,019	(19,592)
Cumulative effect of change in accounting principles ⁽¹⁾	(1,525,064)	—	_
Balance at beginning of fiscal year, adjusted	31,521	22,019	(19,592)
Unrealized holding gains (losses) during yearLess: reclassification adjustments for losses (gains) included in net	(11,358)	(22,566)	(4,911)
income	1,856	(19,045)	16,330
Change during year	(9,502)	(41,611)	11,419
Balance at end of fiscal year	22,019	(19,592)	(8,173)
Foreign currency translation adjustments:			
Balance at beginning of fiscal year, previously reported	(35,076)	(58,558)	(109,872)
Cumulative effect of change in accounting principles ⁽²⁾	—	(1,052)	—
Balance at beginning of fiscal year, adjusted	(35,076)	(59,610)	(109,872)
Foreign currency translation adjustments during year	(22,737)	(49,888)	22,704
Less: reclassification adjustments for losses (gains) included in net income	(745)	(374)	295
Change during year			
Balance at end of fiscal year	(23,482)	(50,262)	22,999
	(58,558)	(109,872)	(86,873)
Pension liability adjustments:			
Balance at beginning of fiscal year	220,385	196,446	69,455
Unrealized gains (losses) during year	(17,243)	(122,219)	331,668
Less: reclassification adjustments for losses (gains) included in net		(1 770)	(2.070)
income	(6,696)	(4,772)	(3,970)
Change during year	(23,939)	(126,991)	327,698
Balance at end of fiscal year	196,446	69,455	397,153
Own credit risk adjustments :			
Balance at beginning of fiscal year, previously reported		4,114	50,515
Cumulative effect of change in accounting principles ⁽¹⁾	(10,078)	—	—
Balance at beginning of fiscal year, adjusted	(10,078)	4,114	50,515
Unrealized gains (losses) during year	14,293	45,560	(30,345)
Less: reclassification adjustments for losses (gains) included in net	(101)	0.41	(1.1.(2))
income	(101)	841	(4,163)
Change during year	14,192	46,401	(34,508)
Balance at end of fiscal year Total other comprehensive income (loss), net of tax attributable to MHFG	4,114	50,515	16,007
shareholders	(42,731)	(172,463)	327,608
AOCI, balance at end of fiscal year	164,021	(9,494)	318,114

Notes:

- (1) The MHFG Group adopted ASU No.2016-01, "Financial Instruments—Overall (Subtopic 825-10)—Recognition and Measurement of Financial Assets and Financial Liabilities" ("ASU No.2016-01") on April 1, 2018. The ASU No.2016-01 requires equity investments (except those accounted for under the equity method of accounting or those that result in consolidation of the investee) to be measured at fair value with changes in fair value recognized in net income. The ASU No.2016-01 also requires an entity to present separately in other comprehensive income the portion of the total change in the fair value of a liability resulting from a change in the instrument-specific credit risk when the entity has elected to measure the liability at fair value in accordance with the fair value option for financial instruments. Cumulative-effect adjustments to the consolidated balance sheets were recognized upon adoption.
- (2) The MHFG Group adopted ASU No.2017-12, "Derivatives and Hedging (Topic 815)—Targeted Improvements to Accounting for Hedging Activities" ("ASU No.2017-12") on April 1, 2019 and the ASU No.2017-12 eliminated the separate measurement and reporting of hedge ineffectiveness. Cumulative-effect adjustment to the consolidated balance sheets was recognized upon adoption.

The following table shows the amounts reclassified out of AOCI into net income during the fiscal year ended March 31, 2021:

	Before tax ⁽¹⁾	Tax effect ⁽²⁾	Net of tax before allocation to noncontrolling interests	Net of tax attributable to noncontrolling interests ⁽²⁾	Net of tax attributable to MHFG shareholders	
			(in millions	s of yen)		
Amounts reclassified out of						Affected line items in
AOCI into net income:						the consolidated statements of income:
Net unrealized gains						Investment gains
(losses) on						(losses)—net
available-for-sale						Provision (credit) for
securities	(23,528) 7,195	(16,333)	3	(16,330)	credit losses
Foreign currency						
translation						Investment gains
adjustments	(295) —	(295)		(295)	(losses)—net
Pension liability						Salaries and
adjustments	5,371	(1,424)	3,947	23	3,970	employee benefits
Own credit risk						Other noninterest
adjustments	6,241	(1,911)	4,330	(167)	4,163	income (expenses)
Total	(12,211) 3,860	(8,351)	(141)	(8,492)	

Notes:

(1) The financial statement line item in which the amounts in the before tax column are reported in the consolidated statements of income is listed to the right of the table.

(2) The financial statement line items in which the amounts in the tax effect and the net of tax attributable to noncontrolling interest columns are reported in the consolidated statements of income are Income tax expense and Net income, respectively.

17. Regulatory matters

Regulatory capital requirements

MHFG, MHBK, and MHTB are subject to regulatory capital requirements supervised by the Financial Services Agency in accordance with the provisions of Japan's Banking Act and related regulations. Certain foreign banking subsidiaries are subject to regulation and control by local supervisory authorities, including central banks. Failure to meet minimum capital requirements may initiate certain mandatory actions by regulators that, if undertaken, could have a direct material effect on the MHFG Group's consolidated financial condition and results of operations.

The capital adequacy guidelines applicable to Japanese banks and bank holding companies with international operations supervised by the Financial Services Agency closely follow the risk-adjusted approach proposed by the Bank for International Settlements and are intended to further strengthen the soundness and stability of Japanese banks.

In December 2010, Basel Committee on Banking Supervision ("BCBS") issued the Basel III rules text, which builds on the International Convergence of Capital Measurement and Capital Standards document ("Basel II"), to strengthen the regulation, supervision and risk management of the banking sector. Basel III rules text presents the details of global regulatory standards on bank capital adequacy and liquidity. The rules text sets out higher and better-quality capital, better risk coverage, introduction of a leverage ratio as a backstop to the risk-based requirement, measures to promote the build-up of capital that can be drawn down in periods of stress, and introduction of two global liquidity standards.

The Financial Services Agency's capital adequacy guidelines became effective from March 31, 2013, which generally reflect the rules in the Basel III rules text that have been applied from January 1, 2013.

There are three primary regulatory capital ratios used to assess capital adequacy: Common Equity Tier 1, Tier 1 and Total risk-based capital ratios. The ratios are comprised of Common Equity Tier 1 capital, Tier 1 capital (Common Equity Tier 1 capital and Additional Tier 1 capital) and total risk-based capital (Tier 1 and Tier 2 capital) divided by risk-weighted assets. Common Equity Tier 1 capital primarily consists of common stock, capital surplus, retained earnings and AOCI. Regulatory adjustments including certain intangible fixed assets, such as goodwill, and defined-benefit pension fund assets will be deducted from Common Equity Tier 1. Additional Tier 1 capital generally consists of Basel III compliant preferred securities and other capital that meets Tier 1 requirements under Basel II standards, net of regulatory adjustments. Tier 2 capital generally consists of Basel III compliant deferred obligations, such as subordinated debts, capital that meets Tier 2 requirements under Basel II standards, certain allowances for credit losses and noncontrolling interests in subsidiaries' Tier 2 instruments.

Under the revised guidelines, the minimum capital adequacy ratio is 8% on both a consolidated and non-consolidated basis for banks with international operations, such as MHBK and MHTB, or on a consolidated basis for bank holding companies with international operations, such as MHFG. Within the minimum capital adequacy ratio, the Common Equity Tier 1 capital requirement is 4.5% and the Tier 1 capital requirement is 6.0%.

Under Basel III, capital instruments that no longer qualify as Tier 2 capital are being phased out beginning March 2013 by increments of 10% until becoming fully effective in March 2022. The MHFG Group's existing subordinated debt issued before March 2013 (the amounts thereof included within Tier 2 capital as of March 31, 2021 being ¥168.7 billion) are subject to the phase-out arrangements.

In November 2015, the Financial Services Agency published the revised capital adequacy guidelines and related ordinances to introduce the capital buffer requirements under the Basel III rules for Japanese banks and bank holding companies with international operations, which include the capital conservation buffer, the

countercyclical capital buffer and the additional loss absorbency requirements for global systemically important banks ("G-SIBs") and domestic systemically important banks ("D-SIBs"). These guidelines have become effective on March 31, 2016. The capital conservation buffer, the countercyclical capital buffer and the additional loss absorption capacity requirement for G-SIBs and D-SIBs must be met with Common Equity Tier l capital under the revised guidelines, and if such buffer requirements are not satisfied, a capital distribution constraints plan is required to be submitted to the Financial Services Agency and carried out. The capital conservation buffer became fully effective in March 2019 at 2.5%. In addition, subject to national discretion by the respective regulatory authorities, if the relevant national authority judges a period of excess credit growth to be leading to the build-up of system-wide risk, a countercyclical capital buffer ranging from 0% to 2.5% would also be imposed on banking organizations. The countercyclical capital buffer is a weighted average of the buffers deployed across all the jurisdictions to which the banking organization has credit exposures. Further, MHFG is currently designated as both a G-SIB and D-SIB, and the additional loss absorption capacity requirement applied to MHFG was 1.0%. The additional loss absorption capacity requirement was the same as that imposed by the Financial Stability Board, which became fully effective in March 2019 at 1.0%.

Leverage ratio

The leverage ratio framework is critical and complementary to the risk-based capital framework that will help ensure broad and adequate capture of both on- and off-balance sheet sources of banks' leverage.

Basel III's leverage ratio is defined as the capital measure (numerator) divided by the exposure measure (denominator) and is expressed as a percentage. The capital measure for the leverage ratio is the Tier 1 capital of the risk-based capital framework, and the exposure measure is the sum of the on-balance sheet exposures, derivative exposures, securities financing transaction exposures and off-balance sheet items.

In March 2019, the Financial Services Agency published the revised leverage ratio framework and the minimum leverage ratio is defined as 3% on both a consolidated and non-consolidated basis for banks with international operations, such as MHBK and MHTB, or on a consolidated basis for bank holding companies with international operations, such as MHFG.

The capital requirements and regulatory adjustments are being phased in over a transitional period as follows (italicized percentages indicate those still in transition periods):

	March 2020	March 2021	March 2022	March 2023
Minimum Common Equity Tier 1 capital	4.5%	4.5%	4.5%	4.5%
Minimum Tier 1 capital	6.0%	6.0%	6.0%	6.0%
Minimum total capital	8.0%	8.0%	8.0%	8.0%
Phase out of recognition of capital instruments that no longer qualify as				
capital	20.0%	10.0%	0.0%	0.0%
Capital conservation buffer	2.5%	2.5%	2.5%	2.5%
Countercyclical capital buffer ⁽¹⁾	0.01%	0.01%	0.01%	0.01%
Additional loss absorbency requirements for G-SIBs and D-SIBs ⁽²⁾	1.0%	1.0%	1.0%	1.0%
Minimum Leverage Ratio	3.0%	3.0%	3.0%	$3.5\%^{(3)}$

Notes:

- (2) Figures assume that the additional loss absorbency requirements applied to the Group as a G-SIB and D-SIB continue to be 1.0% on a fully effective basis in future years.
- (3) This figure includes a leverage ratio buffer required to be met at 50% of the additional loss absorbency requirements applied to the Group as a G-SIB under the finalized Basel III reforms.

⁽¹⁾ Figures assume that the countercyclical capital buffer will continue to be 0.01% after March 2022.

If the capital adequacy ratio and leverage ratio of a financial institution falls below the required level, the Financial Services Agency may, depending upon the extent of capital deterioration, take certain corrective action, including requiring the financial institution to submit an improvement plan to strengthen its capital base, reduce its total assets, restrict its business operations or other actions that could have a material effect on its financial condition and results of operations.

Capital adequacy ratios and leverage ratios of MHFG, MHBK, and MHTB as of March 31, 2020 and 2021 calculated in accordance with Japanese GAAP and the guidelines established by the Financial Services Agency are set forth in the following table:

	2020		2021	
	Amount	Ratio	Amount	Ratio
	(in billion	is of yen, e	xcept perce	ntages)
Consolidated:				
MHFG:				
Common Equity Tier 1 capital:				
Required ⁽¹⁾	4,978	8.01	5,405	8.01
Actual	7,245	11.65	7,850	11.63
Tier 1 capital:	5.010	0.51	6 410	0.51
Required ⁽¹⁾	5,910	9.51	6,418	9.51
Actual	9,024	14.52	9,702	14.37
Total risk-based capital:	7 1 5 0	11.51	7 7 (7	11.51
Required ⁽¹⁾	7,152	11.51	7,767	11.51
Actual	10,722	17.25	11,385	16.87
Leverage Ratio ⁽²⁾ :	((20)	2.00	(01(2.00
Required	6,629	3.00	6,016	3.00
Actual	9,024	4.08	9,702	4.83
MHBK:				
Common Equity Tier 1 capital:	0.5(7	4.50	0.000	4.50
Required	2,567	4.50	2,823	4.50
Actual	6,501	11.39	6,972	11.11
Tier 1 capital:	2 400	6.00	2764	6.00
Required	3,422	6.00	3,764	6.00
Actual	8,275	14.50	8,819	14.05
Total risk-based capital:	15(2	0.00	5 010	0.00
Required	4,563	8.00	5,019	8.00
Actual	9,865	17.29	10,400	16.57
Leverage Ratio ⁽²⁾ :	6 160	2.00	5 660	2 00
Required	6,160	3.00	5,660	3.00
Actual	8,275	4.02	8,819	4.67
Common Equity Tier 1 capital:	93	4.50	82	4.50
Required	489	23.64	82 527	4.50 28.94
Actual Tier 1 capital:	469	23.04	327	28.94
1	124	6.00	109	6.00
Required	489	23.66	527	28.94
Total risk-based capital:	409	23.00	521	20.94
Required	165	8.00	146	8.00
Actual	491	23.74	527	28.94
Leverage Ratio ⁽²⁾ :	491	23.74	521	20.94
Required	216	3.00	138	3.00
Actual	489	6.79	527	11.41
Non-consolidated:	407	0.77	521	11.71
MHBK:				
Common Equity Tier 1 capital:				
Required	2,403	4.50	2,648	4.50
Actual	6,130	11.47	6,561	11.14
Tier 1 capital:	0,100		0,001	
Required	3,204	6.00	3.531	6.00
Actual	7,905	14.80	8,406	14.28
	.,,,,,,,,,,,,,,,,,,,,,,,,,,,,,,,,,,,,,,		-,	=0

MIZUHO FINANCIAL GROUP, INC. AND SUBSIDIARIES

NOTES TO CONSOLIDATED FINANCIAL STATEMENTS—(Continued)

	2020		2021	
	Amount	Ratio	Amount	Ratio
	(in billions of yen, except percentages)			ntages)
Total risk-based capital:				
Required	4,272	8.00	4,708	8.00
Actual	9,482	17.75	9,987	16.96
Leverage Ratio ⁽²⁾ :				
Required	5,884	3.00	5,343	3.00
Actual	7,905	4.03	8,406	4.72
MHTB:				
Common Equity Tier 1 capital:				
Required	93	4.50	82	4.50
Actual	475	23.10	519	28.63
Tier 1 capital:				
Required	123	6.00	109	6.00
Actual	475	23.10	519	28.63
Total risk-based capital:				
Required	165	8.00	145	8.00
Actual	477	23.18	519	28.64
Leverage Ratio ⁽²⁾ :				
Required	214	3.00	135	3.00
Actual	475	6.66	519	11.51

Notes:

(1) The required ratios disclosed above, at March 31, 2020 and 2021, include the capital conservation buffer of 2.5%, the countercyclical capital buffer of 0.01% and the additional loss absorbency requirements for G-SIBs and D-SIBs of 1.0%, which are all in addition to the regulatory minima. The respective required amounts are determined by applying the ratios to the sum of the risk weighted assets and certain other risk amounts.

(2) The required and actual amounts disclosed above at March 31, 2021 exclude amounts of deposits to the Bank of Japan.

MHFG's securities subsidiary in Japan is also subject to the capital adequacy requirement under Japan's Financial Instruments and Exchange Act. Under this requirement, securities firms must maintain a minimum capital adequacy ratio of 120% calculated as a percentage of capital accounts less certain assets, as calculated using Japanese GAAP figures, against amounts equivalent to market, counterparty, and basic risks. Specific guidelines are issued as a ministerial ordinance that details the definition of essential components of the capital ratios, including capital, disallowed assets and risks, and related measures. Failure to maintain a minimum capital ratio will trigger mandatory regulatory actions. A capital ratio of less than 140% will call for regulatory reporting and a capital ratio of less than 100% may lead to a temporary suspension of all or part of the business operations and further, to the cancellation of the license to act as a securities broker and dealer.

Management believes, as of each latest balance sheet date, that MHFG, MHBK, MHTB, and their securities subsidiary in Japan and foreign banking subsidiaries were in compliance with all capital adequacy requirements to which they were subject.

18. Earnings per common share

The following table sets forth the computation of basic and diluted earnings per common share for the fiscal years ended March 31, 2019, 2020 and 2021:

	2019	2020	2021
	(in millions of yen)		
Net income: Net income attributable to MHFG common shareholders Effect of dilutive securities Net income attributable to common shareholders after assumed	84,471		581,765
conversions	84,471	150,195	581,765
	(the	2020 ousands of shar	2021 res)
Shares:			
Weighted average common shares outstanding	2,536,238	2,537,368	2,537,513
Effect of dilutive securities:			
Stock options and the common shares of MHFG under the stock compensation programs ^(Note)	452	158	89
Weighted average common shares after assumed conversions	2,536,690	2,537,526	2,537,602
	2019	2020 (in yen)	2021
Earnings per common share:		F O 10	
Basic net income per common share	33.31	59.19	229.27
Diluted net income per common share ^(Note)	33.30	59.19	229.26

Note: For the fiscal years ended March 31, 2020 and 2021, the performance-based plan under the stock compensation programs could potentially dilute earnings per common share but were not included in the computation of diluted earnings per common share due to their antidilutive effects.

19. Income taxes

Income tax expense

The following table presents the components of Income tax expense for the fiscal years ended March 31, 2019, 2020 and 2021:

	2019	2020	2021
	(in	millions of yen)	
Current:			
Domestic	116,695	96,231	81,023
Foreign	49,871	52,885	78,992
Total current tax expense	166,566	149,116	160,015
Deferred:			
Domestic	(162,475)	(111,341)	55,927
Foreign	5,244	9,400	(5,226)
Total deferred tax expense (benefit)	(157,231)	(101,941)	50,701
Total income tax expense	9,335	47,175	210,716

The preceding table does not reflect the tax effects of items recorded directly in Equity for the fiscal years ended March 31, 2019, 2020 and 2021. The detailed amounts recorded directly in Equity are as follows:

	2019	2020	2021
	(in millions of yen)		
Net unrealized gains (losses) on available-for-sale securities: Unrealized gains (losses) Less: reclassification adjustments	(3,940) 889	(10,012) (8,410)	(2,810) 7,195
Total	(3,051)	(18,422)	4,385
Pension liability adjustments: Unrealized gains (losses) Less: reclassification adjustments	(6,558) (2,370)	(52,888) (1,765)	143,653 (1,424)
Total	(8,928)	(54,653)	142,229
Own credit risk adjustments : Unrealized gains (losses) Less: reclassification adjustments	3,033 (47)	5,052 387	919 (1,911)
Total	2,986	5,439	(992)
Total tax effect before allocation to noncontrolling interests	(8,993)	(67,636)	145,622

Reconciliation of Income tax expense

The following table shows a reconciliation of Income tax expense at the effective statutory tax rate to the actual income tax expense for the fiscal years ended March 31, 2019, 2020 and 2021:

	2019	2020	2021
	(in millions of yen, except tax rates)		
Income before income tax expense	85,060	153,490	1,028,764
Effective statutory tax rate	30.62%	30.62%	30.62%
Income tax calculated at the statutory tax rate	26,045	46,999	315,007
Income not subject to tax	(8,861)	(7,758)	(7,446)
Expenses not deductible for tax purposes	1,389	1,290	728
Tax rate differentials of subsidiaries	(3,522)	(5,756)	(9,252)
Change in valuation allowance	(2,444)	5,984	(39,410)
Noncontrolling interest income (loss) of consolidated VIEs	3,475	14,796	(70,143)
Effect of enacted change in tax rates	(11)	(210)	(213)
Change in unrecognized tax benefits	9,420		_
Other ^(Note)	(16,156)	(8,170)	21,445
Income tax expense	9,335	47,175	210,716

Note: In the fiscal year ended March 31, 2019, the MHFG Group derecognized the majority of deferred tax liabilities for undistributed earnings of foreign subsidiaries because the Group has intent and ability to reinvest those earnings indefinitely in certain foreign subsidiaries.

Deferred tax assets and liabilities

The components of net deferred tax assets (liabilities) at March 31, 2020 and 2021 are as follows:

	2020	2021
	(in million	ns of yen)
Deferred tax assets:		
Allowance for credit losses	165,665	247,983
Lease liabilities	191,873	195,629
Premises and equipment	77,513	64,389
Derivative financial instruments	4,647	14,893
Trading securities	—	8,519
Available-for-sale securities	5,532	1,164
Investments	3,563	—
Net operating loss carryforwards ^(Note)	163,264	151,383
Other	203,004	237,730
	815,061	921,690
Valuation allowance ^(Note)	(165,278)	(129,150)
Deferred tax assets, net of valuation allowance	649,783	792,540
Deferred tax liabilities:		
Prepaid pension cost and accrued pension liabilities	202,930	292,397
Investments	_	259,276
Right-of-use assets	188,591	188,902
Trading securities	58,266	_
Other	89,157	83,952
Deferred tax liabilities	538,944	824,527
Net deferred tax assets (liabilities)	110,839	(31,987)

Note: The amount includes ¥101,498 million and ¥85,001 million related to MHSC's net operating loss carryforwards resulting mainly from the organizational restructuring of certain foreign subsidiaries as of March 31, 2020 and 2021, respectively. The tax effect of the net operating loss carryforwards is substantially offset by ¥86,591 million and ¥56,928 million, respectively, of valuation allowance as a result of considering all available evidence regarding sources of future taxable income including historical trends in taxable income in the preceding periods and forecasted taxable income.

Deferred tax assets and deferred tax liabilities within the same tax jurisdiction have been netted for presentation purposes in the consolidated balance sheets.

As of March 31, 2021, the accumulated amount of undistributed earnings that will be indefinitely reinvested and the unrecognized deferred tax liabilities related to such subsidiaries are approximately 233 billion and 222 billion, respectively.

The following table and accompanying footnotes provide a breakdown of deferred tax assets and the valuation allowance recognized in respect of net operating loss carryforwards by tax jurisdiction and by year of expiration as of March 31, 2020 and 2021:

	Deferred tax assets	Valuation allowance	Deferred tax assets, net of valuation allowance
		(in billions of yen))
2020			
Japan ⁽¹⁾	110	(92)	18
The United States	3	—	3
The United Kingdom ⁽²⁾	47	(47)	—
Others	3	(2)	1
Total	163	(141)	22
2021			
Japan ⁽³⁾	94	(64)	30
The United States	2	_	2
The United Kingdom ⁽²⁾	54	(54)	_
Others	1		1
Total	151	(118)	33

Notes:

- (1) ¥101 billion of the Japan deferred tax assets of ¥110 billion is related to MHSC, which is substantially offset by a valuation allowance, and will expire during the fiscal year ending March 31, 2026.
- (2) The United Kingdom net operating loss carryforwards may be carried forward indefinitely for tax purposes.
- (3) ¥85 billion of the Japan deferred tax assets of ¥94 billion is related to MHSC, which is substantially offset by a valuation allowance, and will expire during the fiscal year ending March 31, 2026.

Determination of valuation allowance

In accordance with ASC 740, when the MHFG Group determines whether and to what extent a valuation allowance is needed, the Group considers all available evidence, both positive and negative, to estimate future taxable income. In this regard, the Group considers reversals of existing taxable temporary differences, projected future taxable income (exclusive of reversals of existing temporary differences) and qualifying tax-planning strategies to be possible sources of future taxable income. The Group considers the specific pattern and timing of future reversals of existing taxable and deductible temporary differences on available-for-sale securities and equity securities to constitute a prudent and feasible tax-planning strategy and strong positive evidence. The Group has the ability to control when its available-for-sale securities and equity securities with unrealized gains and losses are sold in order to accelerate or decelerate taxable or deductible amounts. The Group also has a long history of effecting such sales as necessary in order to utilize net operating loss carryforwards or otherwise realize deferred tax assets.

Positive evidence includes the Group's results of operations for the current and preceding years on an overall consolidated basis and for most of the principal subsidiaries. In particular, the strong results of operations in recent years of MHFG's principal banking subsidiaries in Japan represent positive evidence that can be objectively verified.

Negative evidence includes the existence of significant amounts of net operating loss carryforwards or cumulative losses recorded at certain entities, and the expiration of unused net operating loss carryforwards in recent years.

A valuation allowance is recorded against deferred tax assets as of the balance sheet date to the extent the Group estimates it is more likely than not that sufficient future taxable income is not available to realize such deferred tax assets. As the Group did not apply a consolidated taxation system for the fiscal years ended March 31, 2019, 2020 and 2021, with a few exceptions of certain subsidiaries, deferred tax assets and liabilities are calculated separately for each legal entity. The Group is applying to the consolidated taxation system beginning with the fiscal year ending March 31, 2022. A consolidated basis for corporate income taxes results in the reporting of taxable income or loss based upon the combined profits or losses of the parent company and its wholly-owned domestic subsidiaries. Therefore, when calculating deferred tax assets and liabilities and valuation allowance as of March 31, 2021, the Group considered the effect of the change to consolidated taxation system. The impact of the change to consolidated taxation system was not material to the consolidated financial statements. The changes in the valuation allowance are primarily due to changes in deductible temporary differences, net operating loss carryforwards and the estimated availability of future taxable income sources.

In general, a valuation allowance is recognized against deferred tax assets related to entities that have accumulated significant net operating loss carryforwards. As of March 31, 2021, the Group's valuation allowance was primarily related to entities in Japan, the United States and the United Kingdom. The valuation allowance was partially recognized in Japan and in the United States, while the valuation allowance was fully recognized in the United Kingdom.

The Group determined whether cumulative losses were recognized by aggregating pretax results for the recent three years as part of the analysis of potential indicators of negative evidence. In each tax jurisdiction, certain entities recognized a cumulative loss on the basis of the most recent three years' pretax results as of March 31, 2021. A valuation allowance was fully recognized against the deferred tax assets if the Group determined there was no positive evidence that overcame the negative evidence. As of March 31, 2021, MHFG's securities subsidiary in the United Kingdom recorded cumulative losses on the basis of the recent three years' pretax results and recognized a full valuation allowance, as there was no positive evidence to overcome the negative evidence. MHFG and its principal banking subsidiaries in Japan did not record cumulative losses in the periods presented.

Change in valuation allowance

The following table presents a roll-forward of the valuation allowance for the fiscal years ended March 31, 2019, 2020 and 2021:

	2019	2020	2021
	(in	millions of y	en)
Balance at beginning of fiscal year	163,358	158,581	165,278
Changes that directly affected Income tax expense	(2,444)	5,984	(39,410)
Changes that did not affect Income tax expense:			
Expiration of net operating loss carryforwards	_	_	_
Others	(2,333)	713	3,282
Total	(2,333)	713	3,282
Balance at end of fiscal year	158,581	165,278	129,150

The decrease in the fiscal year ended March 31, 2019 of ¥2,444 million in the valuation allowance that directly affected Income tax expense was primarily related to an increase of the realizability of deferred tax assets of MHFG's subsidiaries.

The increase in the fiscal years ended March 31, 2020 of ¥5,984 million in the valuation allowance that directly affected Income tax expense was primarily related to a decrease of the realizability of deferred tax assets of MHFG and its subsidiaries.

The decrease in the fiscal years ended March 31, 2021 of ¥39,410 million in the valuation allowance that directly affected Income tax expense was primarily related to an increase of the realizability of deferred tax assets of MHFG and its subsidiaries.

Net operating loss carryforwards

At March 31, 2021, the MHFG Group had net operating loss carryforwards totaling ¥615 billion. These carryforwards are scheduled to expire as follows:

	Net operating loss carryforwards
	(in billions of yen)
Fiscal year ending March 31:	
2022	—
2023	3
2024	3
2025	_
2026	282
2027 and thereafter ^(Note)	327
Total	615

Note: Including the net operating loss carryforwards which may be carried forward indefinitely in the United Kingdom.

In addition, included in the net operating loss carryforwards in the above table are MHSC's net operating loss carryforwards of ¥281 billion resulting mainly from the reversal of an outside basis difference related to certain foreign subsidiaries due to their organizational restructuring. The tax loss was recorded at MHSC in accordance with Japanese tax law. The net operating loss carryforwards due to this restructuring will expire during the fiscal year ending March 31, 2026.

Uncertainty in income tax

The following table is a roll-forward of unrecognized tax benefits for the fiscal years ended March 31, 2019, 2020 and 2021:

	2019	2020	2021
	(in	millions of ye	n)
Total unrecognized tax benefits at beginning of fiscal year	2,345	12,323	3,374
Gross amount of increases related to positions taken during prior years Gross amount of increases related to positions taken during the current	9,550	199	455
year	330	328	524
Amount of decreases related to settlements	_	(9,420)	_
Foreign exchange translation	98	(56)	48
Total unrecognized tax benefits at end of fiscal year	12,323	3,374	4,401

The total amount of unrecognized tax benefits including ¥2,164 million, ¥1,477 million and ¥1,463 million of interest and penalties was ¥12,323 million, ¥3,374 million and ¥4,401 million at March 31, 2019, 2020 and 2021, respectively, which would, if recognized, affect the Group's effective tax rate. The Group classifies interest and penalties accrued relating to unrecognized tax benefits as Income tax expense.

The MHFG Group is currently subject to ongoing tax audits in some jurisdictions. The oldest years open to tax audits in Japan, the United States and the United Kingdom are 2012, 2002 and 2017, respectively. The Group does not anticipate that increases or decreases of unrecognized tax benefits within the next twelve months would have a material effect on its consolidated results of operations or financial condition.

20. Pension and other employee benefit plans

Severance indemnities and pension plans

MHFG and certain subsidiaries sponsor and offer their employees, other than directors and corporate auditors, contributory and non-contributory defined benefit plans. Under these plans, employees are provided with lump-sum cash payments upon leaving the company. The amount of benefits under each plan is principally determined based on the positions in career, the length of service and the reason for severance. When employees meet certain conditions including the length of service, they may opt to receive annuity payments instead of lump-sum payments. MHFG and certain subsidiaries also offer special termination benefits to former employees whose contributions during their careers were deemed meritorious and to those with particular circumstances.

Certain foreign offices and subsidiaries have defined contribution plans and/or defined benefit plans, of which disclosures are combined with those for domestic benefit plans, as they are not significant and those plans don't use significantly different assumptions.

MHFG and certain subsidiaries have several defined contribution plans. The costs recognized in respect of contributions to the plans for the fiscal years ended March 31, 2019, 2020 and 2021 were \$3,217 million, \$3,142 million and \$4,510 million, respectively.

Pension plans are not fully integrated among subsidiaries of MHFG and plan assets are managed separately by each plan.

Net periodic benefit cost and funded status

The following table presents the components of net periodic cost of the severance indemnities and pension plans for the fiscal years ended March 31, 2019, 2020 and 2021:

	2019	2020	2021
	(in a	millions of y	en)
Service cost-benefits earned during the fiscal year	43,698	45,697	39,672
Interest costs on projected benefit obligations	6,933	5,590	5,790
Expected return on plan assets	(38,518)	(40,551)	(41,887)
Amortization of prior service cost (benefits)	152	121	(2,378)
Amortization of net actuarial loss (gain)	(7,886)	(5,873)	1,671
Special termination benefits	2,929	9,793	9,569
Loss (gain) on settlement			(3,945)
Net periodic benefit cost	7,308	14,777	8,492

Other changes in plan assets and benefit obligations recognized in other comprehensive income (loss) before-tax for the fiscal years ended March 31, 2020 and 2021 are summarized as follows:

	2020	2021
	(in million	s of yen)
Net actuarial gain (loss)	(169,963)	395,028
Amortization of net actuarial loss (gain)	(5,873)	1,671
Settlement loss (gain) of net actuarial loss (gain)	_	(3,945)
Prior service benefits (cost)	(2,734)	74,160
Amortization of prior service cost (benefits)	121	(2,378)
Total recognized in other comprehensive income (loss) before-tax	(178,449)	464,536

Weighted-average assumptions used to determine benefit obligations and net periodic benefit cost are as follows:

	2019	2020	2021
Weighted-average assumptions used to determine benefit obligations at fiscal			
year end:			
Discount rates	0.34%	0.37%	0.38%
Rates of increase in future compensation levels	1.80-4.80%	1.80-4.80%	1.80%
Interest credit rates	4.97%	4.95%	4.38%
Weighted-average assumptions used to determine net periodic benefit cost			
during the year:			
Discount rates	0.43%	0.34%	0.37%
Rates of increase in future compensation levels	1.80-4.80%	1.80-4.80% 1	.80-4.80%
Expected rates of return on plan assets	1.60%	1.68%	1.79%
Interest credit rates	5.01%	4.97%	4.95%

In estimating the discount rates, the MHFG Group looks to interest rates on a portfolio of high-quality fixedincome government and corporate bonds. The durations of these bonds closely match those of the benefit obligations. Discount rates are evaluated at each measurement date. The expected rate of return for each asset category is based primarily on various aspects of the long-term prospects for the economy that include historical performance and the market environment.

The following table sets forth the combined funded status and amounts recognized in the accompanying consolidated balance sheets at March 31, 2020 and 2021 for the plans of MHFG and its subsidiaries:

	2020	2021
	(in million	ns of yen)
Change in benefit obligations:		
Benefit obligations at beginning of fiscal year	1,590,818	1,571,296
Service cost	45,697	39,672
Interest cost	5,590	5,790
Plan participants' contributions	1,200	1,131
Amendments ⁽¹⁾	2,734	(74,160)
Actuarial loss (gain)	4,507	(6,938)
Foreign exchange translation	(5,605)	2,971
Benefits paid	(52,902)	(52,930)
Lump-sum payments	(20,743)	(27,357)
Settlement ⁽²⁾		(21,632)
Benefit obligations at end of fiscal year	1,571,296	1,437,843
Change in plan assets:		
Fair value of plan assets at beginning of fiscal year	2,413,556	2,252,624
Actual return (negative return) on plan assets	(125,549)	395,555
Foreign exchange translation	(4,268)	3,570
Partial withdrawal of assets from employee retirement benefits trusts ⁽³⁾		(188,299)
Employer contributions	20,587	24,939
Plan participants' contributions	1,200	1,131
Benefits paid	(52,902)	(52,930)
Settlement ⁽²⁾		(23,845)
Fair value of plan assets at end of fiscal year	2,252,624	2,412,745
Funded status	681,328	974,902
Amounts recognized in the consolidated balance sheets consist of:		
Prepaid pension cost	711,981	999,962
Accrued pension liability	(30,653)	(25,060)
Net amount recognized	681,328	974,902
Amounts recognized in Accumulated other comprehensive income (loss) before-tax consist of:		
Prior service benefits (cost)	(3,914)	67,856
Net actuarial gain (loss)	86,200	478,966
Net amount recognized	82,286	546,822

Notes:

(1) The amount of ¥74,160 million for March 31, 2021 includes ¥73,998 million of prior service benefits recognized during the six months ended September 30, 2020 related to an amendment to the defined benefit pension plans at MHFG and certain domestic subsidiaries. In September 2020, based on various approvals, MHFG and certain domestic subsidiaries communicated to their employees the amendment to the defined benefit pension plans that was effective as of October 1, 2020. In accordance with ASC 715, "Compensation—Retirement Benefits" ("ASC 715"), any change in projected benefit obligations due to a plan amendment is required to be recognized as prior service benefits (cost) as of the amendment date.

- (2) The amount of ¥21,632 million and ¥23,845 million of settlement for March 31, 2021 resulted from partial transition from the defined benefit pension plans to the defined contribution pension plans, which occurred during the second half of the fiscal year ended March 31, 2021 at MHFG and certain domestic subsidiaries. This partial transition constitutes a settlement under ASC 715 and any gain or loss is required to be recognized in the consolidated results of operations once settlement criteria are met. The settlement criteria were met during the second half of the fiscal year ended March 31, 2021.
- (3) During the fiscal year ended March 31, 2021, certain subsidiaries of MHFG partially withdrew assets from employee retirement benefit trusts, which were established for the payment of employees' severance pay and retirement pensions. Overall, the trusts remain in overfunded status as of March 31, 2021. No gains or losses have been recognized as a result of this transaction.

The aggregated accumulated benefit obligations of these plans were ¥1,571,296 million and ¥1,437,843million, as of March 31, 2020 and 2021, respectively. The defined benefit plans generally employ a multi-variable and non-linear formula based upon rank and years of service. Employees with service in excess of one year are qualified to receive lump-sum severance indemnities.

The following table shows the projected benefit obligations and the fair value of plan assets for the plans of MHFG and its subsidiaries with projected benefit obligations in excess of plan assets, and the accumulated benefit obligations and the fair value of plan assets for the plans with accumulated benefit obligations in excess of plan assets at March 31, 2020 and 2021:

	2020	2021
	(in million	ns of yen)
Plans with projected benefit obligations in excess of plan assets:		
Projected benefit obligations	63,619	49,110
Fair value of plan assets	32,966	24,050
Plans with accumulated benefit obligations in excess of plan assets:		
Accumulated benefit obligations	63,619	49,110
Fair value of plan assets	32,966	24,050

Note: The plans with projected benefit obligations in excess of plan assets include those with accumulated benefit obligations in excess of plan assets.

Investment policies and asset allocation

In managing plan assets, the MHFG Group determines the appropriate levels of risk that the Group can assume under the given circumstances to maximize the investment returns from a long-term perspective while ensuring that sufficient funds will be available to plan participants and beneficiaries. Generally, the investment returns are relative to the risks involved. In considering the maximum levels of risk that the MHFG Group can assume, it primarily considers the following factors: the employers' burden of maintaining the benefit plans based on the design of the plans and future plan contributions, the age distribution of the plan participants and beneficiaries, the financial conditions of the employers, and the employers' ability to absorb future variability in plan premiums. The long-term asset allocation to each asset category such as Japanese equity securities, Japanese debt securities, foreign equity securities and foreign debt securities is determined based upon the optimal portfolio, which is estimated to yield the maximum return within the range of an acceptable level of risk. Additionally, the asset allocation is reviewed whenever there are large fluctuations in pension plan liabilities caused by modifications of pension plans, or there are changes in the market environment. When selecting an investment in each asset category, the MHFG Group takes into consideration credit standing of an investee, concentration of credit risk to a certain investee and liquidity of a financial instrument among other things. The investments in each asset category are further diversified across funds, strategies and sectors along with other things. There is no significant investment in a single investee except Japanese government bonds.

Certain subsidiaries of MHFG established employee retirement benefit trusts and transferred their assets to the trusts as plan assets. These assets are separated from the employer's proprietary assets for the payment to the plan beneficiaries. The assets held in these trusts are primarily Japanese equity securities and have been entrusted directly to qualified trustees including trust banks.

MHFG and certain subsidiaries' target allocation for the plan assets, excluding those of the employee retirement benefit trusts, at March 31, 2021 is as follows:

Asset category	Asset ratio
Japanese equity securities	5.00%
Japanese debt securities	
Foreign equity securities	25.00%
Foreign debt securities	23.00%
General account of life insurance companies	11.00%
Other	2.00%
Total	100.00%

Note: General account of life insurance companies is a contract with life insurance companies which guarantees payments of principal and predetermined interest payments.

Fair value of plan assets

The following table presents the fair value of plan assets of MHFG and its subsidiaries at March 31, 2020 and 2021, by asset class. For the detailed information on fair value measurements, including descriptions of Level 1, 2 and 3 of the fair value hierarchy and the valuation methodologies, see Note 27 "Fair value."

	2020			2021				
	Level 1	Level 2	Level 3	Total	Level 1	Level 2	Level 3	Total
				(in billior	ns of yen)			
Japanese equity securities:								
Common stocks ⁽¹⁾	1,194		_	1,194	1,291		—	1,291
Pooled funds ⁽²⁾	10	4		14	13	5		18
Japanese debt securities:								
Government bonds	196		_	196	188		_	188
Pooled funds ⁽²⁾	_	9		9		9		9
Other	—	23	—	23		23	—	23
Foreign equity securities:								
Common stocks	101		—	101	157		—	157
Pooled funds ⁽²⁾	—	4	_	4	—	6	_	6
Foreign debt securities:								
Government bonds	188	7	—	195	180	7	—	187
Pooled funds ⁽²⁾	—	11	—	11		12	—	12
Other	—	20	—	20		19	—	19
General account of life insurance								
companies ⁽³⁾	_	111		111		115		115
Other	68(4)	1		69	30(4)	(13)		17
Plan assets measured at net asset								
value ⁽⁵⁾				306				371
Total assets at fair value	1,757	190		2,253	1,859	183	_	2,413

Notes:

- This class represents equity securities held in the employee retirement benefit trusts of ¥1,194 billion and ¥1,291 billion carried at fair value at March 31, 2020 and 2021, respectively, which are well-diversified across industries.
- (2) These classes primarily include pension investment fund trusts. Investments in these classes are generally measured at fair value and can be redeemed within a short-term period upon request.
- (3) Investments in this class are measured at conversion value, which is equivalent to fair value.
- (4) Amounts primarily include cash and short-term assets carried at fair value.
- (5) In accordance with ASC 820, certain plan assets that are measured at fair value using the net asset value per share (or its equivalent) practical expedient have not been classified in the fair value hierarchy.

There were no returns on and purchases and sales of Level 3 assets during the fiscal years ended March 31, 2020 and 2021.

Contributions

The total contribution of approximately ¥31 billion is expected to be paid to the pension plans during the fiscal year ending March 31, 2022, based on the current funded status and expected asset return assumptions.

Estimated future benefit payments

The following table presents forecasted benefit payments including the effect of expected future service for the fiscal years indicated:

	(in millions of yen)
Fiscal year ending March 31:	
2022	75,362
2023	75,138
2024	75,453
2025	75,230
2026	76,548
2027-2031	350,793

21. Stock-based compensation

Stock options

MHFG, MHBK, MHTB and MHSC have stock options, in the form of stock acquisition rights, for directors (excluding the outside directors) and executive officers of the respective companies (hereinafter referred to collectively as the "Directors").

In this plan ("MHFG Stock Plan"), 100 shares of MHFG common stock shall be issued or transferred upon exercise of each of the stock acquisition rights. The exercise price is 1 yen per share. The contractual term of the stock acquisition rights is 20 years. A holder may exercise the stock acquisition rights only after the date on which such holder loses the status as a Director of MHFG, MHBK, MHTB or MHSC.

The following is a roll-forward of MHFG Stock Plan for the fiscal year ended March 31, 2021:

	Number of shares	Weighted-average exercise price	Weighted-average remaining contractual term	Aggregate intrinsic value
		(in yen)	(in years)	(in millions of yen)
Outstanding at beginning of fiscal year	127,700	1		
Exercised during fiscal year	42,000	1		
Outstanding at end of fiscal year	85,700	1	12.63	137
Exercisable at end of fiscal year		—	—	—

There were no non-vested stock options remaining as of March 31, 2021.

In May 2015, MHFG discontinued the stock option program. Thereafter, MHFG has not issued any new stock options.

Stock compensation programs

MHFG, MHBK, MHTB and MHSC introduced a position-based stock compensation program for Directors ("Stock Compensation I") in July 2018 and a performance-based stock compensation program for Directors ("Stock Compensation II") in May 2015. The stock compensation is paid in the form of shares of common stock of MHFG, acquired from the stock market through a trust, with the aim of aligning the Directors' interests with

those of the shareholders and increasing the incentive to enhance corporate value. Stock Compensation I, in principle, is paid at the time of retirement of the individual Directors in the form of common stock of MHFG and cash, calculated based on their position. Stock Compensation II is calculated and then paid to the Directors based on MHFG Group's immediate, prior-period performance, the recent performance of organizations that the Directors are in charge of, and the performance of each Director. The payment in the form of common stock of MHFG and cash is deferred over a three-year, graded-vesting period. The amount of Stock Compensation I and II is subject to reduction or forfeiture.

The following table presents activities related to the stock compensation programs for the fiscal years ended March 31, 2020 and 2021:

	Stock C	Compensation I	Stock Compensation II		
2020	Weighted-average Number of grant-date fair shares value		Number of shares	Weighted-average grant-date fair value	
		(per share in yen)		(per share in yen)	
Nonvested at the beginning of the year	_	_	1,515,709	1,834.99	
Granted during fiscal year	574,900	1,595.89	328,100	1,595.89	
Vested during fiscal year	574,900	1,595.89	701,480	1,820.70	
Forfeited during fiscal year					
Nonvested at the end of the year			1,142,329	1,775.08	

	Stock C	Compensation I	Stock Compensation II		
2021	Number of shares	Weighted-average grant-date fair value	Number of shares	Weighted-average grant-date fair value	
		(per share in yen)		(per share in yen)	
Nonvested at the beginning of the year	_	_	1,142,329	1,775.08	
Granted during fiscal year	365,074	1,390.08	730,726	1,390.08	
Vested during fiscal year	365,074	1,390.08	245,266	1,665.35	
Forfeited during fiscal year					
Nonvested at the end of the year			1,627,789	1,618.79	

The following table presents the total fair value of the stock compensation that vested and the total amount of the common stock acquired from the stock market by the trustee for the fiscal years ended March 31, 2020 and 2021:

	2(020	2021			
	Stock Stock Compensation I Compensation II		Stock Compensation I	Stock Compensation II		
		(in million	(in millions of yen)			
Fair value of vested shares	917	1,090	507	221		
Common stock shares acquired	917	524	507	1,016		

For both programs, the stock-based compensation cost is determined based on the fair value of MHFG's common stock as of grant date. For Stock Compensation I and II, the liability related to the cash-based compensation cost is remeasured at each reporting date based on the fair value of MHFG's common stock. For Stock Compensation II, the stock-based compensation costs are recognized evenly over the graded-vesting period, which is three years. For Stock Compensation I, as the program is effectively vested on the grant date, the stock-based

MIZUHO FINANCIAL GROUP, INC. AND SUBSIDIARIES

NOTES TO CONSOLIDATED FINANCIAL STATEMENTS—(Continued)

compensation cost is recognized on the grant date. The following table presents the compensation cost recognized in the stock compensation programs for the fiscal years ended March 31, 2019, 2020 and 2021:

	2019	2020	2021
	(in	millions of y	en)
Stock Compensation I	713	917	507
Stock Compensation II	1,287	1,247	1,053

With regard to Stock Compensation II, the total compensation cost related to non-vested awards not yet recognized is ¥1,180 million, and this cost will be recognized over 1.83 years as of the fiscal year ended March 31, 2021.

22. Derivative financial instruments

The MHFG Group enters into derivative financial instruments in response to the diverse needs of customers, to manage the risk related to the assets and liabilities of the Group, as part of its asset and liability management, and for proprietary trading purposes. The Group is exposed primarily to market risk associated with interest rate, commodity, foreign currency, and equity products. Market risk arises from changes in market prices or indices, interest rates and foreign exchange rates that may result in an adverse change in the market value of the financial instrument or an increase in its funding costs. Exposure to market risk is managed by imposing position limits and monitoring procedures and by initiating hedging transactions. In addition to market risk, the Group is exposed to credit risk associated with counterparty default or nonperformance in respect of transactions. Counterparty credit risk arises when a counterparty fails to perform according to the terms and conditions of the contract and the value of the underlying collateral held, if applicable, is not sufficient to recover resulting losses. The exposure to counterparty credit risk is managed by entering into legally enforceable master netting agreements to mitigate the overall counterparty credit risk, requiring underlying collateral and guarantees based on an individual credit analysis of each obligor and evaluating the credit features of each instrument. In addition, credit approvals, limits and monitoring procedures are also imposed.

Notional and fair value amounts of derivative instruments

The following table summarizes the notional and fair value amounts of derivative instruments outstanding as of March 31, 2020 and 2021. The fair values of derivatives are presented on a gross basis; derivative receivables and payables are not offset. In addition, they are not offset against the amounts recognized for the right to reclaim cash collateral or the obligation to return cash collateral under master netting agreements in the consolidated balance sheets, or the table below.

		Fair value				
		Derivativ	e receivables ⁽²⁾	Derivativ	ve payables ⁽²⁾	
2020	Notional amount ⁽¹⁾	Designated as hedges	Not designated as hedges	Designated as hedges	Not designated as hedges	
		(i	n billions of yen)			
Interest rate contracts	1,123,546		7,232		6,788	
Foreign exchange contracts	185,359	_	2,926	—	2,899	
Equity-related contracts	6,684	_	310	—	266	
Credit-related contracts	4,676	_	30	—	29	
Other contracts	400		38		39	
Total	1,320,665		10,536		10,021	

		Fair value				
		Derivative	e receivables ⁽²⁾	Derivativ	ve payables ⁽²⁾	
2021	Notional amount ⁽¹⁾	Designated as hedges	Not designated as hedges	Designated as hedges	Not designated as hedges	
		(ii	n billions of yen)			
Interest rate contracts	1,174,835		4,639	—	4,476	
Foreign exchange contracts	182,809		3,328	—	3,246	
Equity-related contracts	7,865		531	—	384	
Credit-related contracts	10,431		94	—	113	
Other contracts	413		33		33	
Total	1,376,353		8,625		8,252	

Notes:

(1) Notional amount includes the sum of gross long and gross short third-party contracts.

(2) Derivative receivables and payables are recorded in Trading account assets and Trading account liabilities, respectively.

The MHFG Group provided and/or accepted cash collateral for derivative transactions under master netting agreements. The cash collateral, which was not offset against derivative positions, was included in Other assets and Other liabilities, respectively, of which the amounts were \$1,246 billion and \$846 billion at March 31, 2020, and \$1,108 billion and \$764 billion at March 31, 2021, respectively.

Hedging activities

In order to qualify for hedge accounting, a derivative must be considered highly effective at reducing the risk associated with the exposure being hedged. Each derivative must be designated as a hedge, with documentation of the risk management objective and strategy, including identification of the hedging instrument, the hedged item and the risk exposure, and how effectiveness is to be assessed prospectively and retrospectively. The extent

to which a hedging instrument is effective at achieving offsetting changes in fair value or cash flows must be assessed at least quarterly. The MHFG Group's hedging activities include fair value and net investment hedges.

Net investment hedges

The MHFG Group uses forward foreign exchange contracts and foreign currency-denominated debt instruments to protect the value of net investments in non-Japanese subsidiaries from foreign currency exposure. Under net investment hedges, both derivatives and nonderivative financial instruments qualify as hedging instruments. The foreign currency-denominated debt instruments qualifying as hedging instruments include deposits and long-term debt, of which the carrying amounts of the portion designated as net investment hedges are included within the respective items in the consolidated balance sheets as well as relevant accompanying notes. For net investment hedges, the entire change in the fair value of a hedging derivative instrument or nonderivative hedging financial instrument is recorded in Foreign currency translation adjustments within Accumulated other comprehensive income, provided that the hedging instrument is designated as a hedge of the net investment.

The following table summarizes gains and losses information related to net investment hedges for the fiscal years ended March 31, 2019, 2020 and 2021:

	Gains (losses) reco	ains (losses) recorded in other comprehensive income ("OCI")		
	2019	2021		
		(in millions of yen)		
Financial instruments hedging foreign exchange risk	7,512	418	1,483	
Total	7,512	418	1,483	

Note: Related to the net investment hedges, gains (losses) of ¥186 million, ¥(1,336) million and ¥(1,074) million were reclassified from Accumulated other comprehensive income to earnings for the fiscal years ended March 31, 2019, 2020 and 2021, respectively.

Derivative instruments not designated or qualifying as hedges

The MHFG Group enters into the following derivative transactions that do not qualify for hedge accounting with a view to implementing risk management strategies: (1) interest-rate swap transactions for the purpose of economically managing the interest-rate risks in deposits, loans etc., (2) currency swap transactions for the purpose of economically managing the foreign exchange risk of these assets, and (3) credit derivatives for the purpose of economically managing the credit risk in loans, residential mortgage-backed securities ("RMBS"), commercial mortgage-backed securities ("CMBS"), collateralized loan obligations ("CLO") and other similar assets. Such derivatives are accounted for as trading positions. The changes in fair value of these instruments are primarily recorded in Trading account gains (losses)—net, even though they are used to mitigate or transform the risk of exposures arising from banking activities. The net gains (losses) resulting from changes in the fair value of certain credit derivatives where the Group purchases protection to mitigate its credit risk exposure, related to its corporate loan portfolio, is recorded in Other noninterest income (expenses).

The following table summarizes gains and losses on derivatives not designated or qualifying as hedges during the fiscal years ended March 31, 2019, 2020 and 2021:

	Gains (losses) recorded in income		
	2019	2020	2021
	(in	millions of ye	en)
Interest rate contracts	127,242	388,289	(27,893)
Foreign exchange contracts	6,748	(111,920)	115,181
Equity-related contracts ⁽¹⁾	37,875	217,744	(209,488)
Credit-related contracts ⁽²⁾	(467)	8,046	(58,602)
Other contracts	(1,455)	(21,143)	23,680
Total	169,943	481,016	(157,122)

Notes:

- (1) The net gains (losses) excluded from the assessment of the effectiveness of fair value hedges is not included in the above table.
- (2) Amounts include the net gains (losses) of ¥(736) million, ¥2,838 million and ¥(2,956) million on the credit derivatives economically managing the credit risk of loans during the fiscal years ended March 31, 2019, 2020 and 2021, respectively.

Credit derivatives

A credit derivative is a bilateral contract between a seller and a buyer of protection against the credit risk of a particular entity. Credit derivatives generally require that the seller of credit protection make payments to the buyer upon the occurrence of predefined credit events, which include bankruptcy, dissolution or insolvency of the referenced entity. The MHFG Group either purchases or writes protection on either a single name or a portfolio of reference credits. The Group enters into credit derivatives to help mitigate credit risk in its corporate loan portfolio and other cash positions, to take proprietary trading positions, and to facilitate client transactions.

The notional amount of credit derivatives represents the maximum potential amount of future payments the seller could be required to make. If the predefined credit event occurs, the seller will generally have a right to collect on the underlying reference credit and the related cash flows, while being liable for the full notional amount of credit protection to the buyer. The Group manages credit risk associated with written protection by purchasing protection with identical or similar underlying reference credits, which substantially offsets its exposure. Thus, the notional amount is not necessarily a reliable indicator of the Group's actual loss exposure.

The following table summarizes the notional and fair value amounts of credit derivatives at March 31, 2020 and 2021:

	2020		2021	
	Notional amount	Fair value	Notional amount	Fair value
		(in billio	ns of yen)	
Credit protection written:				
Investment grade	1,400	(5)	3,687	71
Non-investment grade	416		872	17
Total	1,816	(5)	4,559	88
Credit protection purchased	3,028	6	5,872	(107)

The following table shows the maximum potential amount of future payments for credit protection written by expiration period at March 31, 2020 and 2021:

	Maximum payout	/Notional amount
	2020	2021
	(in billio	ns of yen)
One year or less	270	249
After one year through five years	1,368	4,184
After five years	178	126
Total	1,816	4,559

Note: The maximum potential amount of future payments is the aggregate notional amount of the credit derivatives where the Group wrote the credit protection, and it has not been reduced by the effect of any amounts that the Group may possibly collect on the underlying assets and the related cash flows, nor netted against that of credit protection purchased.

Credit-related contingent features

Certain of the MHFG Group's derivative instruments contain provisions that require the Group's debt to maintain an investment grade credit rating from the major credit rating agencies. If the Group's debt credit rating were to fall below investment grade, the counterparties to the derivative instruments could request immediate payment or demand immediate and ongoing full overnight collateralization on derivative instruments which are in net liability positions for the Group.

The following table shows the quantitative information about derivative instruments with credit-risk-related contingent features at March 31, 2020 and 2021:

	2020 (in billion	2021 is of yen)
Aggregate fair value of derivative instruments with credit-risk-related contingent features in net		
liability positions	888	780
Collateral provided to counterparties in the normal course of business	818	584
Amount required to be posted as collateral or settled immediately if credit-risk-related		
contingent features were triggered	70	196

23. Commitments and contingencies

Obligations under guarantees

The MHFG Group provides guarantees or indemnifications to counterparties to enhance their credit standing and enable them to complete a variety of business transactions. A guarantee represents an obligation to make payments to third parties if the counterparty fails to fulfill its obligation under a borrowing arrangement or other contractual obligation.

Note: The rating scale is based upon either the external ratings or the internal ratings of the underlying reference credit. The lowest investment grade rating is considered to be BBB-, while anything below or unrated is considered to be non-investment grade. Non-investment grade credit derivatives primarily consist of unrated credit default swap indices such as CDX and iTraxx.

The types of guarantees under ASC 460, "Guarantees" ("ASC 460") provided by the MHFG Group are described below.

Performance guarantees

Performance guarantees are issued to guarantee customers' performance under contractual arrangements such as a tender bid on a construction project or the completion of a construction project.

Guarantees on loans

Guarantees on loans include obligations to guarantee the customers' borrowing contracts. The MHFG Group is required to make payments to the guaranteed parties in the event that customers fail to fulfill obligations under the contracts.

Guarantees on securities

Guarantees on securities include obligations to guarantee securities, such as bonds issued by customers.

Other guarantees

Other guarantees include obligations to guarantee customers' payments, such as tax payments.

Guarantees for the repayment of trust principal

The MHFG Group provides certain trust products with guarantees for the repayment of trust principal, e.g., loan trusts and certain jointly operated designated money trusts. Pursuant to Japanese trust-related laws, trustees are prohibited from compensating beneficiaries for any loss in the beneficial interests in each trust. However, under a special condition of the Japanese trust-related laws, trust banks as trustees are allowed to enter into an agreement to provide compensation for any loss in the principal of the trust. The MHFG Group manages and administers the trust assets to minimize exposures against losses from the guarantees for the repayment of trust principal, including writing-off nonaccrual loans and charging it to the trust account profits. In performing its fiduciary duties, the MHFG Group also manages the trust assets separately from its own proprietary assets on behalf of customers and keeps separate records for the trust activities. The MHFG Group consolidates certain guaranteed principal money trusts. See Note 24 "Variable interest entities and securitizations" for further discussion of the guaranteed principal money trusts. The contract amounts of guarantees for repayment of unconsolidated trust principal are presented in the tables below.

Part of the trust account profits is set aside as a reserve in trust accounts to absorb losses in the trust asset portfolios in accordance with relevant Japanese laws concerning the trust business and/or trust agreements. Statutory reserves for loan trusts and reserves for jointly operated designated money trusts are calculated based on the trust principal or the balance of loans and other assets in the trust accounts. Since the probability of principal indemnification is considered to be remote, the MHFG Group had no related reserve for credit losses recorded in its consolidated financial statements.

Liabilities of trust accounts

The MHFG Group, as trustee, may enter into an agreement with a third party who is not the party to the relevant trust agreement to the extent necessary to handle the trust affairs for the purpose of fulfilling the objectives of the trust and, as such, the trustee shall be allowed to assume certain liabilities. Pursuant to Japanese trust-related

laws, the trustee is ultimately liable to pay those liabilities out of its proprietary assets in the event that the trust assets are insufficient to cover those liabilities. The amount of trust liabilities rarely exceeds the amount of trust assets and, therefore, those liabilities are generally covered by the corresponding trust assets. To avoid the demand for payment out of the proprietary assets, the trustee can enter into a special covenant of limited liability under which the trust creditors agree to limit the trustee's liability to the value of the trust assets and to waive the right for compulsory execution against the trustee's proprietary assets. The MHFG Group regularly monitors the condition of trust accounts to minimize exposures against making payment.

The amounts of such liabilities in the trust accounts, excluding those with the special covenant of limited liability, are presented in the tables below. Liabilities of trust accounts principally include obligations to return collateral under security lending transactions and other transactions.

Derivative financial instruments

Certain written options and credit default swaps are deemed guarantees pursuant to the definition of guarantees in ASC 460 if these contracts require the MHFG Group to make payments to counterparties based on changes in an underlying instrument or index that is related to an asset, a liability, or an equity security of the counterparties. The MHFG Group's payments could involve a gross settlement or a net settlement. Because it is difficult in practice to determine whether the counterparty has the asset, the liability or the equity security relating to the underlying, the MHFG Group has decided to include all credit default swaps and written options, excluding written options outside the scope of ASC 460, in the guarantee disclosures.

The MHFG Group records all guarantees and similar obligations subject to ASC 460 at fair value in the consolidated balance sheets at the inception of the guarantee. The total carrying amount of guarantees and similar obligations at March 31,2020 and 2021 was \$521 billion and \$160 billion, respectively, and was included in Other liabilities and Trading account liabilities. The total includes the carrying amounts of derivatives that are deemed to be guarantees, which amounted to \$502 billion and \$138 billion at March 31, 2020 and 2021, respectively.

The table below summarizes the remaining term and maximum potential amount of future payments by type of guarantee at March 31, 2020 and 2021. The maximum potential amount of future payments disclosed below represents the contractual amounts that could be required to be repaid in the event of the guarantees being executed, without consideration of possible recoveries under recourse provisions or from collateral held. With respect to written options included in derivative financial instruments in the table below, in theory, the MHFG Group is exposed to unlimited losses; therefore, the table shows the notional amounts of the contracts as a substitute for the maximum exposure.

The MHFG Group, when necessary, requires collateral such as cash, investment securities and real estate or third-party guarantees depending on the amount of credit risk involved, and employs means such as sub-participation to reduce the credit risk associated with guarantees. The maximum exposure or notional amount below does not represent the expected losses from the execution of the guarantees.

		Amo	ount by expiration	n period
2020	Maximum potential/Contractual or Notional amount	One year or less	After one year through five years	After five years
		(in billions	of yen)	
Performance guarantees	2,456	1,511	735	210
Guarantees on loans	301	204	34	63
Guarantees on securities	110	22	88	
Other guarantees	2,314	1,925	319	70
Guarantees for the repayment of trust				
principal	59		42	17
Liabilities of trust accounts	446	80	201	165
Derivative financial instruments	21,756	11,045	7,951	2,760

		Am	ount by expiration	n period
2021	Maximum potential/Contractual or Notional amount	One year or less	After one year through five years	After five years
		(in billions	of yen)	
Performance guarantees	2,730	1,662	882	186
Guarantees on loans	348	242	84	22
Guarantees on securities	79	23	56	
Other guarantees	2,390	1,913	348	129
Guarantees for the repayment of trust				
principal	28		13	15
Liabilities of trust accounts	480	61	235	184
Derivative financial instruments	23,933	8,821	12,048	3,064

The table below presents the maximum potential amount of future payments of performance guarantees, guarantees on loans, guarantees on securities and other guarantees classified based on internal ratings at March 31, 2020 and 2021:

	2020	2021
	(in billion	s of yen)
Investment grade	4,233	4,427
Non-investment grade	948	1,120
Total	5,181	5,547

Note: Investment grade in the internal rating scale generally corresponds to BBB- or above in the external rating scale.

Other off-balance-sheet instruments

In addition to guarantees, the MHFG Group issues other off-balance-sheet instruments to its customers, such as lending-related commitments and commercial letters of credit. Under the terms of these arrangements, the MHFG Group is required to extend credit or make certain payments upon the customers' requests.

Commitments to extend credit

Commitments to extend credit are legally binding agreements to lend to customers on demand. They usually have set maturity dates. These agreements differ from guarantees in that they are generally revocable or contain provisions that enable the MHFG Group to avoid payment or reduce the amount of credit extended under certain conditions, such as the deterioration of the borrower's financial condition or other reasonable conditions. The MHFG Group monitors the financial condition of the potential borrowers throughout the commitment period to determine whether additional collateral or changes in the terms of the commitment are necessary. Since many of these commitments to extend credit expire without being drawn upon, the total commitment amounts do not necessarily represent future cash requirements.

Commitments to invest in securities

Commitments to invest in securities include legally binding contracts to make additional contributions to investment funds, such as private equity funds in accordance with the terms of investment agreements.

Commercial letters of credit

Commercial letters of credit are issued in connection with customers' trade transactions. Normally, the customers cannot receive the goods until they make payment to a bank, and therefore these commercial letters of credit are collateralized by the underlying goods. Upon issuance of commercial letters of credit, the MHFG Group monitors the credit risk associated with these transactions to determine if additional collateral is required.

The table below summarizes the contractual amounts with regard to these undrawn commitments at March 31, 2020 and 2021:

	2020	2021
	(in billion	is of yen)
Commitments to extend credit (Note)	76,633	93,999
Commercial letters of credit	690	797
Total	77,323	94,796

Note: Commitments to extend credit include commitments to invest in securities.

Legal proceedings and investigations

The MHFG Group is involved in normal collection proceedings initiated by the Group, other legal proceedings and investigations in the ordinary course of business. In accordance with ASC 450, the Group recognizes a liability for loss contingencies arising from such proceedings and investigations when a loss is probable and the loss amount or the range of the loss can be reasonably estimated. If a loss does not meet this condition but is reasonably possible, the Group does not recognize a liability but discloses the detail of such proceedings and investigations. Based on the information available as of the date of the consolidated financial statements, the Group believes that the outcome of the collection, legal proceedings and investigations will not have a significant adverse effect on the consolidated financial statements.

Leases

The MHFG Group is obligated under a number of lease arrangements. The Group's lessee arrangements mainly consist of operating leases for real estate, such as office space, including its head office, and branches. Finance leases are not significant. Some of the Group's operating leases include variable lease payments.

MIZUHO FINANCIAL GROUP, INC. AND SUBSIDIARIES

NOTES TO CONSOLIDATED FINANCIAL STATEMENTS—(Continued)

The following table presents the consolidated balance sheet information related to operating leases as of March 31, 2020 and 2021:

	2020	2021
	(in millions of yen, except term and disco	
Right-of-use assets ^(Note)	613,068	611,533
Lease liabilities ^(Note)	627,250	636,541
Weighted average:		
Remaining lease term	15.7 years	15.6 years
Discount rate	0.55%	0.54%

Note: Right-of-use assets and lease liabilities are included in Other assets and Other liabilities, respectively, on the consolidated balance sheets.

The following table presents lease cost and supplemental information related to operating leases for the fiscal years ended March 31, 2020 and 2021:

	2020	2021
	(in million	ns of yen)
Lease cost ^(Note)	126,840	119,453
Right-of-use assets obtained in exchange for new lease liabilities	60,047	108,430
Operating cash flows	102,066	102,150

Note: Lease cost for operating leases are included in Occupancy expenses on the consolidated statements of income. The Group's variable lease costs and costs for leases with terms of twelve months or less are not significant. Total rental expense for the fiscal year ended March 31, 2019 prior to the adoption of ASU No.2016-02, "Leases (Topic 842)" was ¥115,239 million.

The following table shows future lease payments under operating leases as of March 31, 2021:

	As of March 31, 2021
	(in millions of yen)
Fiscal year ending March 31:	
2022	94,950
2023	64,146
2024	56,631
2025	50,158
2026	40,603
2027 and thereafter	357,096
Total lease payments	663,584
Amount representing interest	27,043
Total lease liabilities for operating leases	636,541

24. Variable interest entities and securitizations

Variable interest entities

In the normal course of business, the MHFG Group is involved with VIEs primarily through the following types of transactions: asset-backed commercial paper/loan programs, asset-backed securitizations, investments in

securitization products, investment funds, trust arrangements, structured finance, and funding vehicles. The Group consolidates certain of these VIEs, where the Group is deemed to be the primary beneficiary because it has both (1) the power to direct the activities of the VIE that most significantly impact the VIE's economic performance and (2) the obligation to absorb losses or the right to receive benefits that could potentially be significant to the VIE. The MHFG Group reassesses whether it is the primary beneficiary on an ongoing basis as long as the Group has any continuing involvement with the VIE. There are also other VIEs, where the Group has determined that it is not the primary beneficiary but has significant variable interests. In evaluating the significance of the variable interests, the Group takes into consideration the extent of its involvement with each VIE, such as the seniority of its investments, the share of its holding in each tranche and the variability it expects to absorb, as well as other relevant facts and circumstances. The likelihood of loss is not necessarily relevant to the determination of significance, and therefore, "significant" does not imply that there is high likelihood of loss. The maximum exposure to loss that is discussed in this section refers to the maximum loss that the Group could possibly be required to record in its consolidated statements of income as a result of its involvement with the VIEs. This represents exposures associated with both on-balance-sheet assets and off-balance-sheet liabilities related to the VIEs. Further, this maximum potential loss is disclosed regardless of the probability of such losses and, therefore, it is not indicative of the ongoing exposure which is managed within the Group's risk management framework.

The table below shows the consolidated assets of the Group's consolidated VIEs as well as total assets and maximum exposure to loss for its significant unconsolidated VIEs, in which the Group has determined that its maximum exposure to loss is greater than specific thresholds or meets certain other criteria as of March 31, 2020 and 2021:

	Consolidated VIEs	Significant unconsolidated VIEs	
2020	Consolidated assets	Total assets	Maximum exposure to loss
	(in billions of yen)		
Asset-backed commercial paper/loan programs	2,160		
Asset-backed securitizations	572	77	7
Investments in securitization products	370		
Investment funds	2,694	2,299	514
Trust arrangements and other	19	—	_
Total	5,815	2,376	521

	Consolidated VIEs	Significant unconsolidated VIEs	
2021	Consolidated assets	Total assets	Maximum exposure to loss
	(in billions of yen)		
Asset-backed commercial paper/loan programs	2,628		
Asset-backed securitizations	921	127	48
Investments in securitization products	390	_	
Investment funds	2,299	3,219	768
Trust arrangements and other	5,535		
Total	11,773	3,346	816

As of March 31, 2020 and 2021, the noncontrolling interests in consolidated VIEs amounted to ¥541 billion and ¥464 billion, respectively, and included in the Group's equity-classified noncontrolling interests.

The Group has not provided financial or other support to consolidated or unconsolidated VIEs that the Group was not previously contractually required to provide.

The tables below present the carrying amounts and classification of assets and liabilities on the MHFG Group's balance sheets that relate to its variable interests in significant unconsolidated VIEs, as of March 31, 2020 and 2021:

Assets on balance sheets related to unconsolidated VIEs:	2020	2021
	(in billion	is of yen)
Trading account assets	108	127
Investments	267	513
Loans		
Total	430	706

Liabilities on balance sheets and maximum exposure to loss related to unconsolidated VIEs:	2020 (in billior	2021 15 of yen)
Payables under securities lending transactions Trading account liabilities		
Total	49	55
Maximum exposure to loss ^(Note)	521	816

Note: This represents the maximum amount the Group could possibly be required to record in its consolidated statements of income associated with on-balance-sheet exposures and off-balance-sheet liabilities such as undrawn commitments.

In the table above the nature of the Group's variable interest can take different forms, as described further in the notes below. Additionally the Group's exposure to the obligations of VIEs is generally limited to its interest in these entities. In certain instances the Group provides undrawn commitments to the VIEs.

The Group's maximum exposure to loss presented in the table above does not include the benefit of offsetting financial instruments that are held to mitigate the risks associated with these variable interests. Furthermore, the Group's maximum exposure to loss presented in the table above is not reduced by the amount of collateral held as part of the transaction with the VIE or any party to the VIE directly against a specific exposure to loss.

Asset-backed commercial paper/loan programs

The MHFG Group manages several asset-backed commercial paper/loan programs that provide its clients with off-balance-sheet and/or cost-effective financing. The VIEs used in the programs purchase financial assets, primarily receivables, from clients participating in the programs and provide liquidity through the issuance of commercial paper or borrowings from the MHFG Group backed by the financial assets. While customers normally continue to service the transferred receivables, the MHFG Group underwrites, distributes, and makes a market in commercial paper issued by the conduits. The MHFG Group typically provides program-wide liquidity and credit support facilities and, in some instances, financing to the VIEs. The MHFG Group has the power to determine which assets will be held by the VIEs and has an obligation to monitor these assets. The Group is also responsible for liability management. In addition, through the liquidity and credit support facilities provided to the VIEs, the Group has the obligation to absorb losses that could potentially be significant to the VIEs. Therefore, the Group consolidates such VIEs.

Asset-backed securitizations

The MHFG Group acts as an arranger of various types of structured finance schemes to meet its clients' needs for off-balance-sheet financing. In substantially all of these structured financing transactions, the transfer of the financial asset by the client is structured to be bankruptcy remote by use of a bankruptcy remote entity, which is deemed to be a VIE because its equity holder does not have decision making rights. The MHFG Group receives fees for structuring and/or distributing the securities sold to investors. In some cases, the MHFG Group itself purchases the securities issued by the entities and/or provides loans to the VIEs.

In addition, the MHFG Group establishes several single-issue and multi-issue special purpose entities that issue collateralized debt obligations ("CDO") or CLO, synthetic CDO/CLO or other repackaged instruments to meet clients' and investors' financial needs. The MHFG Group also arranges securitization transactions including CMBS, RMBS and others. In these transactions, the MHFG Group acts as an underwriter, placement agent, asset manager, derivatives counterparty, and/or investor in debt and equity instruments.

In these cases, the MHFG Group consider that these variable interests are not significant as the MHFG Group does not have material balance sheet or off-balance exposure at risk related to these variable interests. However, when the MHFG Group has invested in securities issued by the VIEs and/or provides loans to the VIEs and its investment is most part of shares, such variable interests are deemed to be "significant." In certain VIEs, where the MHFG Group provides liquidity and credit support facilities, writes credit protection or invests in debt or equity instruments in its role as an arranger, servicer, administrator or asset manager, etc., the Group has the power to determine which assets will be held by the VIEs or to manage and monitor these assets. In addition, through the variable interests above, the Group has the obligation to absorb losses and the right to receive benefits that could potentially be significant to the VIEs. Therefore, the Group consolidates such VIEs.

The MHFG Group established certain VIEs to securitize its own mortgage loans. The Group provides servicing for and holds retained subordinated beneficial interests in the securitized mortgage loans. In addition, the Group retains credit exposure in the form of guarantees on these loans. In its role as a servicer, the Group has the power to direct the entity's activities that most significantly impact the entity's economic performance by managing defaulted mortgage loans. In addition, through its retained interests and its aforementioned involvement as a guarantor, the Group has the obligation to absorb losses and the right to receive benefits that could potentially be significant to the entity. Therefore, the Group consolidates such VIEs.

The MHFG Group started Tender Option Bond ("TOB") programs in the fiscal year ended March 31, 2020, which is associated with trusts that hold highly-rated, fixed-rate and tax-exempt municipal bonds. The trust finances the purchase of their municipal bonds by issuing two types of certificates: (1) short-term puttable and floating-rate certificates ("floaters"), typically purchased by money market funds and (2) certificates that earn all excess cash flow received by the trust after floaters and fees are paid ("residuals"), purchased by the transferor of the municipal bond to the trust as a sponsor. The Group is engaged in two types of TOB trusts: customer TOB trusts and non-customer TOB trusts. Customer TOB trusts are those for which the residuals are purchased by customers of the Group, whereas the residuals issued by non-customer TOB trusts are purchased by the Group. Both types of TOB trusts are deemed to be VIEs because its equity holder does not have decision making rights. The MHFG Group considers that it is a "significant" variable interest when the Group has the residuals as a sponsor and/or provides liquidity and credit support facilities. For customer TOB trusts, often times, the Group commits to provide liquidity to the trusts and the maximum exposure to loss from these liquidity agreements was ¥38 billion at March 31, 2021. The residual holders of customer TOB trusts are obligated to reimburse the Group for any payment the Group makes under those liquidity and credit support facilities. In non-customer TOB trusts, where MHFG Group holds the residuals as a sponsor, the Group has the power to determine which assets will be held by the VIEs or to manage and monitor these assets. In addition, through the variable interests above, the Group has the obligation to absorb losses and the right to receive benefits that could potentially be significant to the VIEs. Therefore, the Group consolidates such VIEs. Customer TOB trusts are not consolidated in the financial statements of the Group, as the residuals are held by customers and the Group does not have power to determine which assets will be held by the VIEs or to manage and monitor these assets.

Investments in securitization products

The MHFG Group invests in, among other things, various types of CDO/CLO, synthetic CDO/CLO and repackaged instruments, CMBS and RMBS arranged by third parties for the purpose of generating current income or capital appreciation, which all utilize entities that are deemed to be VIEs. By design, such investments were investment grade at issuance and held by a diverse group of investors. The potential loss amounts of the securities and the loans are generally limited to the amounts invested because the Group has no contractual involvement in such VIEs beyond its investments. Since the Group is involved in these VIEs only as an investor, the Group does not ordinarily have the power to direct the VIEs' activities that most significantly impact the

VIEs' economic performance. Similar to the criteria noted in the asset-backed securitization section, the Group views this investment activity to be "significant" when it has a large investment share and/or provides loans to the VIEs. The Group consolidates VIEs, where the transactions are tailored by the third party arrangers to meet the Group's needs as a main investor, who is ultimately deemed to have the power to determine which assets are to be held by the VIEs. The Group also invests in certain beneficial interests issued by VIEs which hold real estate that the Group utilizes. In addition to these variable interests, when the Group has the power including the sole unilateral ability to liquidate the VIEs, the Group consolidates such VIEs.

Investment funds

The MHFG Group invests in various investment funds, including securities investment trusts, which collectively invest in equity and debt securities that include listed Japanese securities and investment grade bonds. Investment advisory companies or fund management companies, including the Group's subsidiaries and affiliates, administer and make investment decisions about such investment funds. The Group considers that it is a "significant" variable interest when the Group's investment share is greater than threshold. The Group consolidates certain investment funds where it is deemed to be the primary beneficiary.

The Group determines whether it is the primary beneficiary by evaluating whether it has both (1) the power to make investment decisions about the investment funds and (2) the obligation to absorb losses or the right to receive benefits that could potentially be significant to the investment funds. The Group consolidates certain investment funds where it is deemed to be the primary beneficiary.

Trust arrangements

The MHFG Group offers a variety of asset management and administration services under trust arrangements including security investment trusts, pension trusts and trusts used in the securitization of assets originated by and transferred to third parties. The Group receives trust fees for providing services as an agent or fiduciary on behalf of beneficiaries. In these cases, the MHFG Group considers that these variable interests are not significant other than specific involvements such as the following;

With respect to guaranteed principal money trust products, the MHFG Group assumes certain risks by providing guarantees for the repayment of principal as required by the trust agreements or relevant Japanese legislation. The MHFG Group manages entrusted funds primarily through the origination of high quality loans and other credit-related products, investing in investment grade marketable securities such as Japanese government bonds and placing cash with the MHFG Group's subsidiary trust banks. The Group has the power to determine which assets will be held by the VIEs or to manage these assets. In addition, through the principal guarantee agreements, the Group has the obligation to absorb losses that could potentially be significant to the VIEs. Therefore, the Group consolidates such VIEs. However, the MHFG Group does not consolidate certain guaranteed principal money trusts, which invest all the entrusted funds in the MHFG Group itself, as the Group has determined that it has no variable interests. See Note 23 "Commitments and contingencies" for the balances of guaranteed trust principal that are not consolidated at March 31, 2020 and 2021.

With respect to non-guaranteed trust arrangements, the MHFG Group manages and administers assets on behalf of its customers (trust beneficiaries) in the capacity of a trustee and fiduciary. For substantially all non-guaranteed trust arrangements, the Group generally does not have the power to direct the activities of the VIEs that most significantly impact the VIEs' economic performance or has neither the obligation to absorb losses nor the right to receive benefits that could potentially be significant to the VIEs. Therefore, such trust accounts are not included in the consolidated financial statements of the MHFG Group.

The MHFG Group has established a trust in August 2020, which holds the Group's housing loans and in turn issues beneficiary interests to the Group, as a result from Special Funds-Supplying Operations implemented by the Bank of Japan to facilitate financing in response to COVID-19. The Group pledges the beneficiary interests as a collateral for borrowing from the Bank of Japan. In its role as a servicer, the Group has power to direct the entity's activities that most significantly impact the entity's economic performance by managing mortgage loans owned by a trust. The Group considers that it is a "significant" variable interest since the Group can determine which assets will be held by the VIE. In addition, through the beneficiary interest, the Group has obligation to absorb losses and the right to receive benefits that could potentially be significant to the VIE. Therefore, the Group consolidates the VIE.

Special purpose entities created for structured finance

The MHFG Group is involved in real estate, commercial aircraft and other vessel and machinery and equipment financing to VIEs and financing in securitized receivable. As the Group typically only provides senior financing with credit enhanced by subordinated interests and may sometimes act as an interest rate swap counterparty, the Group has determined that it does not have the power to direct the activities of the VIEs that most significantly impact the VIEs' economic performance, or it does not have "significant" variable interests. Therefore, the Group does not consolidate such VIEs.

Funding Vehicles

The MHFG Group has established several wholly-owned off-shore vehicles which issue securities, typically preferred stock that is fully guaranteed by the MHFG Group, to investors unrelated to the MHFG Group to fund purchases of debt instruments issued by the MHFG Group. These entities are considered VIEs because they lack sufficient equity to finance their activities; however, the MHFG Group's investment in the vehicles' equity is not a variable interest because the investment is not considered to be at risk as the entire amount raised by the vehicles was used to purchase debt instruments issued by the MHFG Group. Because the MHFG Group does not have variable interests in these vehicles, the MHFG Group does not consolidate these entities. Debt instruments issued by the MHFG Group, which are included in Long-term debt, were ¥356 billion and ¥332 billion at March 31, 2020 and 2021, respectively.

Securitization

The MHFG Group engages in securitization activities and securitizes mortgage loans, other loans, government and corporate securities and other types of financial assets in the normal course of business. In these securitization transactions, the Group records the transfer of a financial asset as a sale when all the accounting criteria for a sale under ASC 860 are met. These criteria are (1) the transferred financial assets are legally isolated from the Group's creditors, (2) the transferee or beneficial interest holder has the right to pledge or exchange the transferred financial assets, and (3) the Group does not maintain effective control over the transferred financial assets. If all the criteria are not met, the transfer is accounted for as a secured borrowing.

For the fiscal years ended March 31, 2019, 2020 and 2021, the MHFG Group neither made significant transfers of financial assets nor recognized significant gains or losses in securitization transactions accounted for as sales. The Group did not retain significant interests in securitization transactions accounted for as sales as of March 31, 2020 and 2021.

There are certain transactions where transfers of financial assets do not qualify for the aforementioned sales criteria and are accounted for as secured borrowings. These transferred assets continue to be carried on the

consolidated balance sheets of the MHFG Group. Such assets are associated with securitization transactions and loan participation transactions, which amounted to ¥176 billion and ¥153 billion as of March 31, 2020, and ¥176 billion and ¥181 billion as of March 31, 2021, respectively. Liabilities associated with securitization and loan participation transactions are presented as Payables under securities lending transactions and Other short-term borrowings or Long-term debt, respectively, on the consolidated balance sheets.

25. Noninterest income

Details of Noninterest income for the fiscal years ended March 31, 2019, 2020 and 2021 are as follows:

	2019	2020	2021
		(in millions of yen)	
Fee and commission income:			
Securities-related business ⁽¹⁾	145,270	139,124	170,216
Deposits and lending business ⁽²⁾	152,283	157,420	174,083
Remittance business ⁽¹⁾	110,382	112,275	109,111
Asset management business ⁽¹⁾	97,852	98,720	104,753
Trust-related business ⁽¹⁾	124,843	129,298	122,215
Agency business ⁽¹⁾	36,466	31,879	31,331
Guarantee-related business ⁽³⁾	28,582	28,974	31,665
Fees for other customer services ⁽¹⁾	157,612	170,195	169,310
Total Fee and commission income	853,290	867,885	912,684
Foreign exchange gains (losses)—net ⁽³⁾	93,577	44,345	89,267
Trading account gains (losses)—net ⁽²⁾	328,841	745,692	120,596
Investment gains (losses)—net:			
Debt securities ⁽³⁾	(3,842)	31,032	(22,032)
Equity securities ⁽³⁾	(155,947)	(557,391)	850,567
Equity in earnings (losses) of equity method investees—net ⁽³⁾	29,172	34,012	31,027
Gains on disposal of premises and equipment ⁽³⁾	5,145	2,583	7,125
Other noninterest income ⁽²⁾⁽⁴⁾	72,135	139,582	52,086
Total	1,222,371	1,307,740	2,041,320

Notes:

- (1) These amounts are revenues from contracts within the scope of ASC 606, "Revenue from contracts with customers" ("ASC 606").
- (2) Part of these amounts are considered to be revenues from contracts that are within the scope of ASC 606.
- (3) These amounts are revenues from contracts that do not meet the scope of ASC 606.
- (4) These amounts include the net unrealized gains resulting from changes in fair values of structured notes that contain embedded derivatives. See Note 27 "Fair value" for further details.

Certain Fee and commission income, Trading account gains (losses)—net and Other noninterest income outlined in the table above are considered to be revenues from contracts that are within the scope of ASC 606. The MHFG Group disaggregates Fee and commission income, which is the main part of revenues within the scope of ASC 606, by type of business or service in the table above.

Fee and commission income

For the MHFG Group's accounting policy for the recognition of Fee and commission income, see Note 1 "Basis of presentation and summary of significant accounting policies."

Deposits and lending business fees consist of deposit-related fees and lending-related fees. Deposit-related fees, which amounted to ¥14 billion and ¥15 billion for the fiscal years ended March 31, 2020 and 2021, respectively, are within the scope of ASC 606. Lending-related fees amounted to ¥143 billion and ¥159 billion for the fiscal years ended March 31, 2020 and 2021, respectively. Most of the lending-related fees such as commitment fees and arrangement fees are not within the scope of ASC 606.

Trust-related business fees consist of trust fees earned primarily through fiduciary asset management and administrative service and other trust-related fees, which amounted to ¥51 billion and ¥74 billion for the fiscal year ended March 31, 2019, respectively, ¥54 billion and ¥75 billion for the fiscal year ended March 31, 2020, respectively, and ¥51 billion and ¥71 billion for the fiscal year ended March 31, 2021, respectively.

Trading account gains (losses)—net and Other noninterest income

In addition to Fee and commission income, Trading account gains (losses)—net and Other noninterest income include certain revenues within the scope of ASC 606. Underwriting fees from trading securities, which amounted to ¥68 billion, ¥60 billion and ¥86 billion for the fiscal years ended March 31, 2019, 2020 and 2021, respectively, are within the scope of ASC 606 and accounted for in Trading account gains (losses)—net. Underwriting fees are primarily recognized at the point in time and all considerations of the transaction are fixed on trade date or pricing date . For the fiscal years ended March 31, 2019, 2020 and 2021, approximately ¥26 billion, ¥24 billion and ¥15 billion, respectively, of Other noninterest income were within the scope of ASC 606. Credit card interchange fees are within the scope of ASC 606 and accounted for in Other noninterest income. Credit card interchange fees are earned on credit card transactions conducted through payment networks and recognized upon settlement of the credit card payment transactions.

Contract balances relating to revenues from contracts with customers subject to ASC 606

Contract assets and receivables from contracts with customers subject to ASC 606 are recognized in Accrued income or accounts receivable of Other assets. As of March 31, 2020 and 2021, the balance of contract assets was not material. Contract liabilities are recognized in unearned income of Other liabilities. As of March 31, 2020 and 2021, the balance of contract liabilities was not material.

Remaining performance obligations relating to revenues from contracts with customers subject to ASC 606

Remaining performance obligations are services that the MHFG Group has committed to provide in the future in connection with its contracts with customers. As of March 31, 2020 and 2021, the amount of expected revenues from current obligations to provide services in the future was not material. It excludes revenues from contracts less than one year or contracts that have provisions that allow the Group to recognize revenue at the amount it has the right to invoice.

26. Trading account gains and losses

The MHFG Group performs trading activities through market making, sales, and arbitrage. Accordingly, Trading account gains (losses)—net include gains and losses from transactions undertaken for trading purposes, including both market making for customers and proprietary trading, or transactions through which the Group seeks to capture gains arising from short-term changes in market value. Trading account gains (losses)—net also include gains and losses related to changes in the fair value of derivatives and other financial instruments not eligible for hedge accounting under U.S. GAAP that are utilized to offset mainly interest rate risk related to the Group's various assets and liabilities, as well as gains and losses related to

MIZUHO FINANCIAL GROUP, INC. AND SUBSIDIARIES

NOTES TO CONSOLIDATED FINANCIAL STATEMENTS—(Continued)

changes in the fair value of foreign currency-denominated debt securities reported as Trading securities. Net trading gains (losses) for the fiscal years ended March 31, 2019, 2020 and 2021 are comprised of the following:

	2019	2020	2021
	(in millions of yen)		
Trading account gains (losses)—net:			
Trading securities	158,162	267,514	274,762
Derivative contracts:			
Interest rate contracts	127,242	388,289	(27,893)
Foreign exchange contracts ⁽¹⁾	6,748	(111,920)	115,181
Equity-related contracts ⁽²⁾	37,875	217,744	(209,488)
Credit-related contracts ⁽³⁾	269	5,208	(55,646)
Other contracts	(1,455)	(21,143)	23,680
Total	328,841	745,692	120,596
Foreign exchange gains (losses)—net ⁽⁴⁾	93,577	44,345	89,267
Net trading gains (losses)	422,418	790,037	209,863

Notes:

(1) Amounts include gains and losses on currency swaps.

- (2) The net gains (losses) excluded from the assessment of the effectiveness of fair value hedges is included in the above table.
- (3) Amounts do not include the net gains (losses) of ¥(736) million, ¥2,838 million and ¥(2,956) million on the credit derivatives economically managing the credit risk of loans during the fiscal years ended March 31, 2019, 2020 and 2021, respectively. The net gains (losses) is recorded in Other noninterest income (expenses).
- (4) Amounts include realized and unrealized gains and losses on both derivative instruments and nonderivative instruments. Amounts on derivative instruments include gains and losses on forward foreign exchange contracts and currency options. Amounts on nonderivative instruments include translation gains and losses related to foreign currency-denominated debt securities reported as Trading securities.

27. Fair value

Fair value measurements

ASC 820 defines fair value as the exchange price that would be received for an asset or paid to transfer a liability (an exit price) in the principal or most advantageous market for the asset or liability in an orderly transaction between market participants on the measurement date. ASC 820 also establishes a fair value hierarchy which requires an entity to maximize the use of observable inputs and minimize the use of unobservable inputs when measuring fair value. In addition, ASC 820 precludes (1) the deferral of gains and losses at inception of certain derivative contracts whose fair value was not evidenced by market-observable data, and (2) the use of block discounts when measuring the fair value of instruments traded in an active market, which were previously applied to large holdings of publicly traded financial instruments.

Fair value hierarchy

ASC 820 specifies a hierarchy of valuation techniques based on whether the inputs to those valuation techniques are observable or unobservable. The standard describes three levels of inputs that may be used to measure fair value:

- Level 1 Quoted prices in active markets for identical assets or liabilities. Level 1 assets and liabilities include debt and equity securities and derivative contracts that are traded in an active exchange market.
- Level 2 Observable inputs other than Level 1 prices, such as quoted prices for similar assets or liabilities; quoted prices in markets that are not active; or other inputs that are observable or can be corroborated by observable market data for substantially the full term of the assets or liabilities. Level 2 assets and liabilities include debt securities with quoted prices that are traded less frequently than exchange-traded instruments. If no quoted market prices are available, the fair values of debt securities and over-the-counter derivative contracts in this category are determined using pricing models with inputs that are observable in the market or can be derived principally from or corroborated by observable market data.
- Level 3 Unobservable inputs that are supported by little or no market activity and that are significant to the fair value of the assets or liabilities. Level 3 assets and liabilities include financial instruments whose values are determined using pricing models, discounted cash flow methodologies, or similar techniques, as well as instruments for which the determination of fair value requires significant management judgment or estimation.

Valuation process

The MHFG Group has established valuation policies which govern the principles of fair value measurements and the authority and duty of each department. The Group has also established procedure manuals which describe valuation techniques and related inputs for determining the fair values of various financial instruments. The policies require that the measurement of fair values be carried out in accordance with the procedures performed by the risk management departments or the back offices which are independent from the front offices. The policies also require the risk management departments to check and verify whether the valuation methodologies defined in the procedure manuals are fair and proper and the internal audit departments to periodically review the compliance with the procedures throughout the Group. Although the valuation methodologies and related inputs are consistently used from period to period, a change in the market environment sometimes leads to a change in the valuation methodologies and the inputs. For instance, a change in market liquidity due to a delisting or a new listing is one of the key drivers of revisions to the valuation methodologies and the inputs. The key drivers also include the availability or the lack of market observable inputs and the development of new valuation methodologies. Price verification performed through the Group's internal valuation process has an important role in identifying whether the valuation methodologies and the inputs need to be changed. The internal valuation process over the prices broker-dealers provide, primarily for Japanese securitization products, is described in more detail below in Available-for-sale securities. A change in the valuation methodologies and/or the inputs requires the revision of the valuation policies and procedure manuals, which is required to be approved by the appropriate authority, either the CEO, the head of risk management, and/or the head of accounting, depending on the nature and characteristics of the change.

The following is a description of valuation methodologies and inputs used for assets and liabilities measured at fair value on a recurring basis, including the general classification of such instruments pursuant to the fair value hierarchy and the MHFG Group's valuation techniques used to measure fair values. During the fiscal year ended March 31, 2021, there were no significant changes made to the Group's valuation techniques and related inputs.

Trading securities and trading securities sold, not yet purchased

When quoted prices for identical securities are available in an active market, the Group uses the quoted prices to measure the fair values of securities and such securities are classified in Level 1 of the fair value hierarchy. Level 1 securities include highly liquid government bonds and equity securities. When quoted prices for identical securities are available, but not actively traded, such securities are classified in Level 2 of the fair value hierarchy. When no quoted market prices are available, the Group estimates fair values by using pricing models with inputs that are observable in the market and such securities are classified in Level 2 of the fair value hierarchy. Level 2 securities include Japanese local government bonds, corporate bonds, and commercial paper. When less liquid market conditions exist for securities, the quoted prices are stale or the prices from independent sources vary significantly, such securities are generally classified in Level 3 of the fair value hierarchy. The fair values of securitization products such as RMBS, CMBS, ABS, and CLO are determined primarily by using a discounted cash flow model. The key inputs used for the model include default rates, recovery rates, prepayment rates, and discount rates. In the event that certain key inputs are unobservable or cannot be corroborated by observable market data, these financial instruments are classified in Level 3.

Hedge funds the Group invests in are primarily multi strategy funds that employ a fundamental bottom-up investment approach across various asset classes globally. Hedge funds are measured at the net asset value ("NAV") per share and the Group has the ability to redeem its investment with the investees at the NAV per share at the measurement date or within the near term. Private equity funds have specific investment objectives in connection with their acquisition of equity interests in new and emerging firms in need of capital. Employing venture capital strategies, they provide financing and other support to start-up businesses, medium and small entities in particular geographical areas, and to companies with certain technologies or companies in high-growth industries. Real estate funds invest globally and primarily in real estate companies, debt recapitalizations and direct property. Private equity funds and real estate funds are measured using the NAV per share practical expedient and the Group does not have the ability to redeem its investment in the investees at the NAV per share at the measurement date or within the near term. It is estimated that the underlying assets of the funds would be liquidated within a ten-year period.

Derivative financial instruments

Exchange-traded derivatives are valued using quoted market prices and consequently are classified in Level 1 of the fair value hierarchy. However, the majority of derivatives entered into by the Group are executed over-the-counter and are valued using internal valuation techniques as no quoted market prices are available for such instruments. The valuation techniques depend on the type of derivatives. The principal techniques used to value these instruments are discounted cash flow models and the Black-Scholes option pricing model, which are widely accepted in the financial services industry. The key inputs vary by the type of derivatives and the nature of the underlying instruments and include interest rate yield curves, foreign exchange rates, the spot price of the underlying, volatility and correlation. Each item is classified in either Level 2 or Level 3 depending on the observability of the significant inputs to the model. Level 2 derivatives include plain vanilla interest rate and currency swaps and option contracts. Derivative contracts valued using significant unobservable correlation or volatility are classified in Level 3 of the fair value hierarchy. In addition, the Group records credit-risk valuation adjustments on over-the-counter derivatives to reflect the credit quality of its counterparties. The Group calculates these credit-risk valuation adjustments using modeled expected exposure, and default probabilities and severity factors that are developed from market credit spreads and other related market information. Also, the Group records funding valuation adjustments to reflect the impact of funding on uncollateralized over-the-counter derivatives and derivatives where the Group is not permitted to use the collateral received, and is recognized where there is evidence that a market participant would incorporate the adjustment into the transfer of the instrument. The Group calculates these funding valuation adjustments incorporating the expected future

funding requirements arising from the Group's positions and the estimated market funding cost which considers the Group's credit risk.

Available-for-sale securities

The fair values of available-for-sale securities are determined primarily using the same procedures described under trading securities above. Since private placement bonds have no quoted market prices, the fair values of such bonds are estimated based on a discounted cash flow model using interest rates approximating the current rates for instruments with similar maturities and credit risk. Private placement bonds are classified in either Level 2 or Level 3 depending on the observability of the significant inputs to the model, such as credit risk. The fair values of securitization products such as RMBS, CMBS and ABS are generally based upon single non-binding quoted prices from broker-dealers. Such quotes are validated through the Group's internal processes and controls. In rare instances where the Group finds the quoted prices to be invalid through its internal valuation process, it adjusts those prices or alternatively estimates their fair values by using a discounted cash flow model to incorporate the Group's estimates of key inputs such as the most recent value of each underlying asset, cash flows of the underlying assets, and discount margin. The validation of such prices varies depending on the nature and type of the products. For the majority of RMBS and ABS, broker quotes are validated by investigating significant unusual monthly valuation fluctuations and comparing to prices internally computed through discounted cash flow models using assumptions and parameters provided by brokers such as the cash flows of underlying assets, yield curve, prepayment speed and credit spread. For the majority of CMBS, the Group validates broker quotes through a review process that includes the investigation of significant unusual monthly valuation fluctuations and/or a review of underlying assets with significant differences between the valuations of the Group and the broker-dealers being identified. Though most Japanese securitization products are classified in Level 3, certain securitization products such as Japanese RMBS are classified in Level 2, if the quoted prices are verified through either recent market transactions or a pricing model that can be corroborated by observable market data.

Equity securities

Equity securities mainly consist of marketable equity securities. The fair values of the marketable equity securities are based upon quoted market prices for identical equity securities trading as securities in an active market. Equity securities also include investments in certain investment funds measured using the NAV per share practical expedient including private equity funds and real estate funds. These securities are determined primarily using the same procedures described under *Trading securities and trading securities sold, not yet purchased* above.

Other investments

Other investments consist of investments held by consolidated investment companies. These companies typically hold investments in marketable and non-marketable equity securities and debt securities. The fair value of the marketable equity securities is based upon quoted market prices. The fair value of the non-marketable equity securities is based upon significant management judgment, as very limited quoted prices exist. When evaluating such securities, the Group firstly considers recent market transactions of identical securities, if applicable. Thereafter, the Group uses commonly accepted valuation techniques such as earnings multiples based on comparable public securities. Non-marketable equity securities are generally classified in Level 3 of the fair value hierarchy. The fair value of the debt securities is estimated using a discounted cash flow model, since they have no quoted market prices. Those debt securities are classified in Level 3, because the credit risk is unobservable.

Long-term debt

Fair value accounting is elected for certain long-term debt instruments with embedded derivatives. The fair values are determined using a discounted cash flow model that considers the embedded derivatives and the terms and payment structures of the notes. The fair values of the derivatives embedded in such notes are primarily derived by using the same procedures described in *Derivative financial instruments* above. Such notes are classified in Level 2 or Level 3 depending on the observability of the significant inputs into the model used to determine the fair value of the embedded derivatives. The Group also measures certain notes that contain embedded derivatives at fair value under the practicability exception. For these instruments, fair value is based on quoted prices for identical debt traded as a security in inactive markets. These instruments are classified in Level 2 of the fair value hierarchy.

Items measured at fair value on a recurring basis

Assets and liabilities measured at fair value on a recurring basis at March 31, 2020 and 2021, including those for which the MHFG Group has elected the fair value option, are summarized below:

<u>2020</u>	Level 1		Level 3	Assets/ Liabilities measured at fair value
Assets:		(III DIIII)	ons of yen)
Trading securities ⁽¹⁾ :				
Japanese government bonds	1,516	22		1,538
Japanese local government bonds		170		1,550
U.S. Treasury bonds and federal agency securities	4,580	461		5,041
Other foreign government bonds	1,128	547		1,675
Agency mortgage-backed securities		3,390		3,390
Residential mortgage-backed securities			10	10
Certificates of deposit and commercial paper		1,036		1,036
Corporate bonds and other ⁽²⁾ \ldots \ldots	41	1,398	1.115	2,554
Equity securities	1,000	650	30	1,680
Trading securities measured at net asset value ⁽³⁾	,			462
Derivative financial instruments:				
Interest rate contracts	153	7,070	9	7,232
Foreign exchange contracts	9	2,900	17	2,926
Equity-related contracts	169	125	16	310
Credit-related contracts		22	8	30
Other contracts	3	11	24	38
Available-for-sale securities:				
Japanese government bonds	11,950	653		12,603
Japanese local government bonds		273		273
U.S. Treasury bonds and federal agency securities	935			935
Other foreign government bonds	436	975		1,411
Agency mortgage-backed securities		505		505
Residential mortgage-backed securities		53	31	84
Commercial mortgage-backed securities	—	—	615	615
Japanese corporate bonds and other debt securities	—	1,678	157	1,835
Foreign corporate bonds and other debt securities	—	678	174	852
Equity securities:				
Equity securities with readily determinable fair values	2,670	95		2,765

MIZUHO FINANCIAL GROUP, INC. AND SUBSIDIARIES

NOTES TO CONSOLIDATED FINANCIAL STATEMENTS—(Continued)

2020	Level 1	Level 2	Level 3	Assets/ Liabilities measured at fair value
		(in billi	ons of yen)
Equity securities measured at net asset value ⁽³⁾				72
Other investments			39	39
Total assets measured at fair value on a recurring basis	24,590	22,712	2,245	50,081
Liabilities:				
Trading securities sold, not yet purchased	1,880	515		2,395
Derivative financial instruments:				
Interest rate contracts	163	6,611	14	6,788
Foreign exchange contracts	8	2,890	1	2,899
Equity-related contracts	186	47	33	266
Credit-related contracts		19	10	29
Other contracts	6	10	23	39
Long-term debt ⁽⁴⁾		1,916	621	2,537
Total liabilities measured at fair value on a recurring basis	2,243	12,008	702	14,953

MIZUHO FINANCIAL GROUP, INC. AND SUBSIDIARIES

NOTES TO CONSOLIDATED FINANCIAL STATEMENTS—(Continued)

<u>2021</u>	Level 1	Level 2	Level 3 ons of yen)	Assets/ Liabilities measured at fair value
Assets:		(m bini	ons or yen)	
Trading securities ⁽¹⁾ :				
Japanese government bonds	1,923	11		1,934
Japanese local government bonds		120		120
U.S. Treasury bonds and federal agency securities	3,544	604	_	4,148
Other foreign government bonds	775	500	_	1,275
Agency mortgage-backed securities	_	4,727	_	4,727
Residential mortgage-backed securities	_		9	9
Certificates of deposit and commercial paper	_	1,204		1,204
Corporate bonds and other ⁽²⁾	34	1,638	1,033	2,705
Equity securities	1,220	326	29	1,575
Trading securities measured at net asset value ⁽³⁾				431
Derivative financial instruments:				
Interest rate contracts	63	4,564	12	4,639
Foreign exchange contracts	—	3,304	24	3,328
Equity-related contracts	170	339	22	531
Credit-related contracts	—	91	3	94
Other contracts	10	6	17	33
Japanese government bonds	20,598	323	_	20,921
Japanese local government bonds	_	463	_	463
U.S. Treasury bonds and federal agency securities	911	_	_	911
Other foreign government bonds	535	972	_	1,507
Agency mortgage-backed securities	_	521	_	521
Residential mortgage-backed securities	_	48	23	71
Commercial mortgage-backed securities	_		716	716
Japanese corporate bonds and other debt securities	—	1,539	365	1,904
Foreign corporate bonds and other debt securities Equity securities:		707	132	839
Equity securities with readily determinable fair values	3,375	104	_	3,479
Equity securities measured at net asset value ⁽³⁾				121
Other investments	2	_	53	55
Total assets measured at fair value on a recurring basis	33,160	22,111	2,438	58,261
Liabilities:				
Trading securities sold, not yet purchased Derivative financial instruments:	2,138	488	—	2,626
Interest rate contracts	64	4,408	4	4,476
Foreign exchange contracts		3,245	1	3,246
Equity-related contracts	224	117	43	384
Credit-related contracts	_	112	1	113
Other contracts	7	9	17	33
Long-term debt ⁽⁴⁾	_	1,990	713	2,703
Total liabilities measured at fair value on a recurring basis	2,433	10,369	779	13,581

Notes:

- (1) Trading securities include foreign currency denominated securities for which the MHFG Group elected the fair value option.
- (2) The amount includes CLO and convertible bonds, which are classified in Level 3.
- (3) In accordance with ASC 820, certain investments that are measured at fair value using the net asset value per share (or its equivalent) practical expedient have not been classified in the fair value hierarchy. The fair value amounts presented for these classes of assets are intended to permit the reconciliation of the fair value hierarchy to the amounts presented in the statements of financial position. The amounts of unfunded commitments related to these investments at March 31, 2020 and 2021 were ¥47 billion and ¥55 billion, respectively.
- (4) Amounts represent items for which the Group elected the fair value option or for which it applied the practicability exception.

Items measured at fair value on a recurring basis using significant unobservable inputs (Level 3)

The following table presents a reconciliation for all assets and liabilities measured at fair value on a recurring basis using significant unobservable inputs (Level 3) for the fiscal years ended March 31, 2020 and 2021:

<u>2020</u>		Gains (losses) in Earnings	(losses)	Transfers into Level 3	out of Level 3	Purchases		Issuances		March 31, 2020	Change in unrealized gains (losses) still held ⁽⁶⁾
					(in b	illions of y	ven)				
Assets:											
Trading securities:											
Residential mortgage- backed											
securities	11	(2)	_	_	_	_		_	(1)	10	_
Corporate bonds and other		$(52)^{(2)}$	—	—	—	802	(297)	—	(382)	1,115	(52)
Equity securities	28	$(1)^{(2)}$	_	_	_	6	(2)	_	(1)	30	(1)
Derivative financial instruments,											
$net^{(1)}$:											
Interest rate contracts	13	$(6)^{(2)}$	—	1	—	—	—	—	(13)	(5)	(16)
Foreign exchange contracts	22	$(4)^{(2)}$	_	_	_	_		_	(2)	16	(3)
Equity-related contracts	(5)	$(8)^{(2)}$	—	—	—	—	—	—	(4)	(17)	(10)
Credit-related contracts	1	$(2)^{(2)}$	_	(1)	(1)	_		_	1	(2)	(1)
Other contracts	1	$2^{(2)}$	_	_	—		—	—	(2)	1	1
Available-for-sale securities:											
Residential mortgage- backed											
securities	40	(3)	(4)	_	_	3	—	_	(12)	31	—
Commercial mortgage- backed											
securities	500	(3)	1(4)	_	_	201	(77)	_	(10)	615	—
Japanese corporate bonds and											
other debt securities	120	2(3)	(4)	—		106		—	(71)	157	—
Foreign corporate bonds and											
other debt securities	103	(3)	$(11)^{(4)}$	·)		94		—	(12)	174	—
Other investments	35	3(3)	—	—	_	15	—	_	(14)	39	3
Liabilities:											
Trading securities sold, not yet	1	(2)				(19)	17				
purchased		(2) 53 ⁽⁵⁾	17(4)	77	(8)	(18)	1/	312	(345)	621	
Long-term debt	655	33(3)	1/(4)	//	(8)	_	_	512	(343)	021	19

MIZUHO FINANCIAL GROUP, INC. AND SUBSIDIARIES

NOTES TO CONSOLIDATED FINANCIAL STATEMENTS—(Continued)

2021		Gains (losses) in Earnings	(losses)	Transfers into Level 3	out of	Purchases	Sales	Issuances		March 31, 2021	Change in unrealized gains (losses) still held ⁽⁶⁾
					(in b	illions of y	ven)				
Assets:											
Trading securities:											
Residential mortgage- backed											
securities	10	(2)		—		—	—	_	(1)	9	—
Corporate bonds and other	1,115	70(2)		_	(1)	443	(216)	_	(378)	1,033	65
Equity securities	30	1 ⁽²⁾		_	_	2	(3)	_	(1)	29	
Derivative financial instruments,											
$net^{(1)}$:											
Interest rate contracts	(-)		—	—	—	—	—	—	9	8	13
Foreign exchange contracts		9(2)	—	—	—	—	—	—	(2)	23	10
Equity-related contracts				—	—	—	—	—	(5)	(21)	(17)
Credit-related contracts	(=)		—	1	1	—	—	—	(2)	2	1
Other contracts	1	(2)	—	—	—	—	—	—	(1)	—	_
Available-for-sale securities:											
Residential mortgage- backed											
securities	31	(3)	(4)	—	—	—	—	—	(8)	23	
Commercial mortgage- backed											
securities	615	(3)	1(4)	—	—	181	(78)	_	(3)	716	
Japanese corporate bonds and											
other debt securities	157	$(13)^{(3)}$	6(4)	—	(22)	391	(118)	_	(36)	365	(8)
Foreign corporate bonds and											
other debt securities		7(3)	16(4)	12	—	36	—	_	(113)	132	
Other investments	39	2(3)		_	—	38	(6)	_	(20)	53	1
Liabilities:											
Trading securities sold, not yet											
purchased	_	(2)		_	_	(1)	1	_		_	_
Long-term debt	621	(66)(5)	(19)(4	⁴⁾ 20	(42)		—	374	(345)	713	(34)

Notes:

(1) Total Level 3 derivative exposures have been netted on the table for presentation purposes only.

(2) Gains (losses) in Earnings are reported in Trading account gains (losses)—net, Foreign exchange gains (losses)—net or Other noninterest income (expenses).

- (3) Gains (losses) in Earnings are reported in Investment gains (losses)—net.
- (4) Gains (losses) in OCI are reported in Other comprehensive income (loss).

(5) Gains (losses) in Earnings are reported in Other noninterest income (expenses).

(6) Amounts represent total gains or losses recognized in earnings and OCI during the period. These gains or losses were attributable to the change in fair value relating to assets and liabilities classified as Level 3 that were still held at March 31, 2020 and 2021. The amounts of unrealized gains (losses) in OCI related to Available-for-sale securities and Long-term debt were ¥6 billion and ¥(17) billion, at March 31, 2021, respectively.

Transfers between levels

During the fiscal year ended March 31, 2020, the transfers into Level 3 included ¥1 billion of net Derivative assets, ¥1 billion of net Derivative liabilities and ¥77 billion of Long-term debt. Transfers into Level 3 for net Derivative assets and liabilities were primarily due to changes in the observability of the inputs used to measure fair value of certain interest rate derivatives and credit-related derivatives. Transfers into Level 3 for Long-term debt were primarily due to changes in the observability of the default rate when valuing certain structured notes. During the fiscal year ended March 31, 2020, the transfers out of Level 3 included ¥1 billion of net Derivative assets and ¥8 billion of Long-term debt. Transfers out of Level 3 for net Derivative assets were primarily due to

changes in the observability of the inputs used to measure fair value of certain credit-related derivatives. Transfers out of Level 3 for Long-term debt were primarily due to changes in the observability of the default rate when valuing certain structured notes.

During the fiscal year ended March 31, 2021, the transfers into Level 3 included ¥1 billion of net Derivative assets, ¥12 billion of Available-for-sale securities and ¥20 billion of Long-term debt. Transfers into Level 3 for net Derivative assets were primarily due to changes in the observability of the inputs used to measure fair value of certain credit-related derivatives. Transfers into Level 3 for Available-for-sale securities were primarily due to decreased liquidity for certain Foreign corporate bonds and other debt securities. Transfers into Level 3 for Long-term debt were primarily due to changes in the observability of the default rate when valuing certain structured notes. During the fiscal year ended March 31, 2021, the transfers out of Level 3 included ¥1 billion of Trading securities, ¥1 billion of net Derivative liabilities, ¥22 billion of Available-for-sale securities and ¥42 billion of Long-term debt. Transfers out of Level 3 for Trading securities were primarily due to increased price transparency for certain Japanese corporate bonds. Transfers out of Level 3 for net Derivative liabilities were primarily due to changes in the observability of the inputs used to measure fair value of certain credit-related derivatives. Transfers out of Level 3 for Available-for-sale securities and ¥12 billion of Long-term debt. Transfers out of Level 3 for Available-for-sale securities and ¥42 billion of Long-term debt. Transfers out of Level 3 for Trading securities were primarily due to increased price transparency for certain Japanese corporate bonds. Transfers out of Level 3 for net Derivative liabilities were primarily due to changes in the observability of the inputs used to measure fair value of certain credit-related derivatives. Transfers out of Level 3 for Available-for-sale securities were primarily due to increased liquidity for certain Japanese corporate bonds and other debt securities. Transfers out of Level 3 for Long-term debt were primarily due to changes in the observability of the default rate

Quantitative information about Level 3 fair value measurements

The following table presents information about significant unobservable inputs related to the MHFG Group's material classes of Level 3 assets and liabilities at March 31, 2020 and 2021:

2020

Products/Instruments	Fair value	Principal valuation technique	Unobservable inputs	Range of input values W	eighted ave
		(in billions of yen, except for	percentages and basis poin	nts)	
Trading securities and Available-for-sale securities: Residential mortgage- backed securities	41	Discounted cash flow Price-based	Prepayment rate Default rate Recovery rate	4%-16% 0%-1% 100%-100%	7% 0% 100%
			Discount margin	5bps-170bps	52bps
Commercial mortgage-backed securities	615	Discounted cash flow Price-based	Discount margin	7bps–185bps	22bps
Corporate bonds and other debt securities	1,446	Discounted cash flow Price-based	Prepayment rate ⁽¹⁾ Default rate ⁽¹⁾ Recovery rate ⁽¹⁾ Discount margin ⁽¹⁾ Discount margin ⁽²⁾	13%–21% 0%–2% 10%–70% 61bps–1,160bps 5bps–1,528bps	21% 2% 67% 256bps 58bps
Derivative financial instruments, net: Interest rate contracts	(5)	Internal valuation model ⁽³⁾	IR – IR correlation Default rate ⁽⁴⁾	23%-100% 0%-63%	
Foreign exchange contracts	16	Internal valuation model ⁽³⁾	FX – IR correlation FX – FX correlation Default rate ⁽⁴⁾	-37%-49% 56%-65% 0%-63%	
Equity-related contracts	(17)	Internal valuation model ⁽³⁾	Equity – IR correlation Equity correlation Equity volatility	25%-25% 0%-100% 13%-157%	
Credit-related contracts	(2)	Internal valuation model ⁽³⁾	Default rate Credit correlation	0%–15% 30%–100%	
Long-term debt	621	Internal valuation model ⁽³⁾	IR – IR correlation FX – IR correlation FX – FX correlation Equity – IR correlation Equity – FX correlation Equity correlation Equity volatility Default rate Credit correlation	$\begin{array}{c} 23\% -100\% \\ -37\% -50\% \\ 56\% -65\% \\ 25\% -25\% \\ -33\% -100\% \\ 0\% -100\% \\ 15\% -157\% \\ 0\% -12\% \\ 15\% -100\% \end{array}$	

2021

Fair value	Principal valuation techniq	ue Unobservable inputs Rai	nge of input values	Average ⁽⁵⁾
	(in billions of yen, except for	percentages and basis points	s)	
32	Discounted cash flow Price-based	Prepayment rate Default rate	2%-17% 0%-1%	7%
		Recovery rate Discount margin	100%–100% 28bps–170bps	100% 51bps
716	Discounted cash flow Price-based	Discount margin	5bps-210bps	22bps
1,530	Discounted cash flow Price-based	Prepayment rate ⁽¹⁾ Default rate ⁽¹⁾ Recovery rate ⁽¹⁾ Discount margin ⁽¹⁾ Discount margin ⁽²⁾	10%-18% 1%-24% 10%-68% 45bps-143bps 4bps-507bps	18% 2% 66% 115bps 284bps
8	Internal valuation model ⁽³⁾	IR – IR correlation	35%-100%	76%
23	Internal valuation model ⁽³⁾	FX – IR correlation FX – FX correlation	23%-50% 43%-65%	30% 54%
(21)	Internal valuation model ⁽³⁾	Equity – IR correlation Equity correlation Equity volatility	25%-25% 0%-100% 8%-71%	25% 88% 41%
2	Internal valuation model ⁽³⁾	Default rate Credit correlation	0%–5% 40%–100%	1% 66%
_	Internal valuation model (3)	Commodity volatility	0%-63%	33%
713	Internal valuation model (3)	IR – IR correlation FX – IR correlation FX – FX correlation Equity – IR correlation Equity – FX correlation Equity – FX correlation Equity correlation Equity volatility	$\begin{array}{r} 49\% -100\%\\ 23\% -50\%\\ 43\% -65\%\\ 25\% -25\%\\ -33\% -50\%\\ 0\% -100\%\\ 8\% -71\%\end{array}$	78% 36% 54% 0% 88% 29%
	32 -716 1,530 	(in billions of yen, except for 32 Discounted cash flow Price-based 716 Discounted cash flow 716 Discounted cash flow Price-based 1,530 Discounted cash flow Price-based	32 Discounted cash flow Price-based Prepayment rate Default rate Recovery rate Discount margin 716 Discounted cash flow Price-based Prepayment rate (1) Discount margin 716 Discounted cash flow Price-based Prepayment rate (1) Default rate (1) Recovery rate (1) Discount margin (2) 8 Internal valuation model (3) Internal valuation model (3) IR – IR correlation FX – IR correlation Equity correlation Equity volatility 2 Internal valuation model (3) Equity – IR correlation Equity volatility 2 Internal valuation model (3) Equity rate Credit correlation Equity volatility 713 Internal valuation model (3) IR – IR correlation Equity volatility 713 Internal valuation model (3) IR – IR correlation Equity correlation Equity - FX correlation Equity volatility	Price-basedDefault rate Recovery rate Discount margin $0\%-1\%$ Recovery rate $100\%-100\%$ $28bps-170bps$ 716Discounted cash flow Price-basedDiscount margin $5bps-210bps$ 1,530Discounted cash flow Price-basedPrepayment rate ⁽¹⁾ Default rate ⁽¹⁾ 10\%-18\% Default rate ⁽¹⁾ 10\%-68% Discount margin ⁽¹⁾ 10\%-68% Discount margin ⁽²⁾ $10\%-18\%$ $10\%-68\%$ Discount margin ⁽²⁾ 45bps-143bps Discount margin ⁽²⁾ 45bps-143bps Discount margin ⁽²⁾ 8Internal valuation model ⁽³⁾ Internal valuation model ⁽³⁾ IR – IR correlation FX – IX correlation Equity - IR correlation 23\%-25% Credit correlation Equity volatility $25\%-25\%$ Credit correlation $0\%-100\%$ 2Internal valuation model ⁽³⁾ Internal valuation model ⁽³⁾ Default rate Commodity volatility $0\%-5\%$ Credit correlation $40\%-100\%$ -Internal valuation model ⁽³⁾ Internal valuation model ⁽³⁾ Commodity volatility $0\%-5\%$ Credit correlation $40\%-100\%$ -Internal valuation model ⁽³⁾ Internal valuation model ⁽³⁾ IR – IR correlation $23\%-50\%$ FX – FX correlation $43\%-65\%$ -Internal valuation model ⁽³⁾ Internal valuation model ⁽³⁾ IR – IR correlation $23\%-50\%$ FX – FX correlation $5X – 55\%$ Equity – IR correlation $23\%-50\%$ Equity – IR correlation $53\%-50\%$ Equity – IR correlation $53\%-50\%$ Equity correlation $0\%-100\%$

Notes:

(1) These inputs are mainly used for determining the fair values of securitization products such as CDO, CLO and ABS, other than RMBS and CMBS.

(2) This input is mainly used for determining the fair values of Japanese corporate bonds and foreign corporate bonds.

(3) Internal valuation model includes discounted cash flow models and the Black-Scholes option pricing model.

(4) This input represents the counterparty default rate derived from the MHFG Group's own internal credit analyses.

(5) Averages are calculated by weighting each input by the relative fair value of the respective financial instruments except for derivative related inputs where medians are used.

IR = Interest rate

FX = Foreign exchange

Uncertainty of fair value measurements relating to unobservable inputs and interrelationships among unobservable inputs

The following is a description of the uncertainty of the fair value measurements from the use of significant unobservable inputs and a description of interrelationships of the significant unobservable inputs used to measure the fair values of Level 3 assets and liabilities.

(1) Prepayment rate

The prepayment rate is the estimated rate at which voluntary unscheduled repayments of the principal of the underlying assets are expected to occur. The movement of the prepayment rate is generally negatively correlated with borrower delinquency. A change in prepayment rate would impact the valuation of the fair values of financial instruments either positively or negatively, depending on the structure of financial instruments.

(2) Default rate

The default rate is an estimate of the likelihood of not collecting contractual payments. An increase in the default rate would generally be accompanied by a decrease in the recovery rate and an increase in the discount margin. It would also generally impact the valuation of the fair values of financial instruments negatively.

(3) Recovery rate

The recovery rate is an estimate of the percentage of contractual payments that would be collected in the event of a default. An increase in recovery rate would generally be accompanied by a decrease in the default rate. It would also generally impact the valuation of the fair values of financial instruments positively.

(4) Discount margin

The discount margin is the portion of the interest rate over a benchmark market interest rate such as LIBOR or swap rates. It primarily consists of a risk premium component which is the amount of compensation that market participants require due to the uncertainty inherent in the financial instruments' cash flows resulting from credit risk. An increase in discount margin would generally impact the valuation of the fair values of financial instruments negatively.

(5) Correlation

Correlation is the likelihood of the movement of one input relative to another based on an established relationship. The change in correlation would impact the valuation of derivatives either positively or negatively, depending on the nature of the underlying assets.

(6) Volatility

Volatility is a measure of the expected change in variables over a fixed period of time. Some financial instruments benefit from an increase in volatility and others benefit from a decrease in volatility. Generally, for a long position in an option, an increase in volatility would result in an increase in the fair values of financial instruments.

Items measured at fair value on a nonrecurring basis

Certain assets and liabilities are measured at fair value on a nonrecurring basis. These assets and liabilities primarily include items that are measured at the lower of cost or fair value, and items that were initially measured at cost and have been written down to fair value as a result of impairment. The following table shows the fair value hierarchy for these items as of March 31, 2020 and 2021:

2020	Total	Level 1	Level 2 (in billior	Level 3	Aggregate cost
Assets:				is of yell)	
Loans	90			90	136
Loans held-for-sale	26		20	6	26
Equity securities (without readily determinable fair values)	2			2	2
Premises and equipment—net	1		1		12
Other assets					3
Goodwill	_		_		2
Total assets measured at fair value on a nonrecurring basis	119		<u>21</u>	98	181
2021	Total	Level 1	Level 2	Level 3	Aggregate cost
			(in billior	s of yen)	
Assets:					
Loans	85		3	82	167
Loans held-for-sale	22		21	1	23
Equity securities (without readily determinable fair values)	3			3	4
Premises and equipment—net					7
Other assets	_24	_	_	24	34

Note: The fair values may not be current as of the dates indicated, but rather as of the date the fair value change occurred. Accordingly, the carrying values may not equal current fair value.

Loans in the table above became nonaccrual and are measured based upon the observable market price of the loan, which is classified as Level 2, or the fair value of the underlying collateral, which is classified as Level 3.

Loans held-for-sale in the table above are accounted for at the lower of cost or fair value at the end of the period. The items for which fair values are determined by using actual or contractually determined selling price data are classified as Level 2. Due to the lack of current observable market information, the determination of the fair values for items other than the aforementioned requires significant adjustment based upon management judgment and estimation, which results in such items being classified in Level 3 of the hierarchy.

Equity securities (without readily determinable fair values) in the table above consist of non-marketable equity securities which are measured at fair value on a nonrecurring basis, using the measurement alternative for non-marketable equity securities. These equity securities are on a nonrecurring basis either (1) written down to fair value as a result of impairment or (2) adjusted upward or downward to fair value as a result of transactions observed for the identical or similar securities of the same issuer. The fair values of the impaired non-marketable equity securities are determined primarily by using a liquidation value technique. As significant management judgment or estimation is required in the determination of the fair values of non-marketable equity securities, they are classified as Level 3.

Premises and equipment—net and Other assets in the table above have been impaired and written down to fair value.

Goodwill in the table above is due to the decline in the fair value of the reporting unit, the carrying amount of the goodwill was reduced to its fair value. There was no goodwill measured at fair value on a nonrecurring basis as of March 31, 2021.

Fair value option

The MHFG Group elected the fair value option for certain eligible financial instruments described below.

Foreign currency denominated debt securities

The MHFG Group elected the fair value option for foreign currency denominated debt securities to mitigate the volatility in earnings due to the difference in the recognition of foreign exchange risk between foreign currency denominated debt securities and financial liabilities. Following the election of the fair value option, these debt securities are reported as trading securities in Trading account assets.

Certain hybrid financial instruments

The MHFG Group issues structured notes as part of its client-driven activities. Structured notes are debt instruments that contain embedded derivatives. The Group elected the fair value option for certain structured notes to mitigate accounting mismatches and to achieve operational simplifications. Fair value option has only been elected for part of the portfolio as the Group would not achieve operational simplifications. In addition, the Group measures certain notes that contain embedded derivatives at fair value under the practicability exception. These notes continue to be reported in Long-term debt and interest on these notes continues to be reported in Interest expense on long-term debt based on the contractual rates. Only an immaterial amount included in Long-term debt in the statement of financial position is not eligible for fair value option. The differences between the aggregate fair value of these notes and the aggregate unpaid principal balance of such instruments were \$112 billion and \$14 billion at March 31, 2020 and 2021, respectively. The net unrealized gains (losses) resulting from changes in fair values of these notes recorded in Other noninterest income (expenses) were of \$56 billion and \$(10) billion for the fiscal years ended March 31, 2020 and 2021, respectively. Changes in fair value resulting from changes in instrument-specific credit risk were estimated by incorporating the Company's current credit spreads observable in the bond market.

Fair value of financial instruments

ASC 825, "Financial Instruments" ("ASC 825"), requires the disclosure of the estimated fair value of financial instruments. The fair value of financial instruments is the amount that would be exchanged between willing parties, other than in a forced sale or liquidation. Quoted market prices, if available, are best utilized as estimates of the fair values of financial instruments. However, since no quoted market prices are available for certain financial instruments, fair values for such financial instruments have been estimated based on management's assumptions, discounted cash flow models or other valuation techniques. Such estimation methods are described in more detail below. These estimates could be significantly affected by different sets of assumptions. There are certain limitations to management's best judgment in estimating fair values of financial instruments and inherent subjectivity involved in estimation methodologies and assumptions used to estimate fair value. Accordingly, the net realizable or liquidation values could be materially different from the estimates presented below.

The following is a description of the valuation methodologies used for estimating the fair value of financial assets and liabilities not carried at fair value on the MHFG Group's consolidated balance sheets.

Cash and due from banks, interest-bearing deposits in other banks, call loans and funds sold, and receivables under resale agreements and securities borrowing transactions

The carrying value of short-term financial assets, such as cash and due from banks, interest-bearing deposits in other banks, call loans and funds sold, and receivables under resale agreements and securities borrowing transactions approximates the fair value of these assets since they generally involve limited losses from credit risk or have short-term maturities with interest rates that approximate market rates.

Investments

The fair value of held-to-maturity securities is determined primarily by using the same procedures and techniques described for trading securities and available-for-sale securities aforementioned in this Note. The fair value of non-marketable equity securities is not readily determinable, nor practicable to estimate, due to the lack of available information. Their carrying amounts of ¥420 billion and ¥186 billion at March 31, 2020 and 2021, respectively, were not included in the disclosure.

Loans

Loans have been fair valued based on the type of loan, credit quality, prepayment assumptions and remaining maturity. The fair value of loans is determined based on discounted cash flows using interest rates approximating the MHFG Group's current rates for similar loans. The fair value of collateral dependent nonaccrual loans is determined based on the fair value of the underlying collateral.

Other financial assets

The carrying value of other financial assets, which primarily consist of accounts receivable from brokers, dealers, and customers for securities transactions, accrued income and collateral provided for derivative transactions, approximates the fair value of these assets since they generally involve limited losses from credit risk or have short-term maturities with interest rates that approximate market rates. The majority of other financial assets is classified as Level 2, and included in the table in Note 12 "Other assets and liabilities."

Noninterest-bearing deposits, call money and funds purchased, and payables under repurchase agreements and securities lending transactions

The carrying value of short-term financial liabilities, such as noninterest-bearing deposits, call money and funds purchased, and payables under repurchase agreements and securities lending transactions approximates the fair value of these liabilities since they generally have short-term maturities with interest rates that approximate market rates.

Interest-bearing deposits

The carrying value of demand deposits approximates the fair value since it represents the amount payable on demand at the balance sheet date. The fair value of time deposits and certificates of deposit is primarily estimated based on discounted cash flow analysis using current interest rates for instruments with similar maturities. The carrying value of short-term certificates of deposit approximates the fair value.

Due to trust accounts

The carrying value of due to trust accounts approximates the fair value since they generally have short-term maturities with interest rates that approximate market rates.

Other short-term borrowings

The carrying value of the majority of other short-term borrowings approximates the fair value since they generally have short-term maturities with interest rates that approximate market rates. The fair value of certain borrowings is estimated based on discounted cash flow analysis using interest rates approximating the MHFG Group's incremental borrowing rates for instruments with similar maturities.

Long-term debt

Long-term debt is fair valued using quoted market prices, if available. Otherwise, the fair value of long-term debt is estimated based on discounted cash flow analysis using interest rates approximating the MHFG Group's incremental borrowing rates for instruments with similar maturities.

Other financial liabilities

The carrying value of other financial liabilities, which primarily consist of accounts payable to brokers, dealers, and customers for securities transactions, accrued expenses and collateral accepted for derivative transactions, approximates the fair value since they generally have short-term maturities with interest rates that approximate market rates. The majority of other financial liabilities is classified as Level 2, and included in the table in Note 12 "Other assets and liabilities."

The fair value of certain off-balance-sheet financial instruments, such as commitments to extend credit and commercial letters of credit, was not considered material to the consolidated balance sheets at March 31, 2020 and 2021.

MIZUHO FINANCIAL GROUP, INC. AND SUBSIDIARIES

NOTES TO CONSOLIDATED FINANCIAL STATEMENTS—(Continued)

The following table shows the carrying amounts and fair values at March 31, 2020 and 2021, of certain financial instruments, excluding financial instruments which are carried at fair value on a recurring basis and those outside the scope of ASC 825 such as equity method investments as defined in ASC 323, "Investments-Equity Method and Joint Ventures" ("ASC 323") and lease contracts as defined in ASC 842, "Leases" ("ASC 842"):

			2020		
	Carrying		Estimated	l fair value	
	amount	Total	Level 1	Level 2	Level 3
		(in	billions of y	en)	
Financial assets:					
Cash and due from banks, interest-bearing deposits					
in other banks, call loans and funds sold, and					
receivables under resale agreements and	() 755	() 755	1 210	(2.427	
securities borrowing transactions	63,755	63,755	1,318	62,437	
Investments	862 86,914	875 88,124	493	382	88,124
Financial liabilities:	80,914	00,124	_	_	00,124
Noninterest-bearing deposits, call money and funds					
purchased, and payables under repurchase					
agreements and securities lending transactions	51,954	51,954	29,812	22,142	
Interest-bearing deposits	114,653	114,659	58,935	55,724	
Due to trust accounts	250	250		250	
Other short-term borrowings	4,914	4,914	_	4,914	
Long-term debt	7,821	7,708		6,813	895
			2021		
	Carrying	Total	Level 1	fair value	Level 3
	amount		billions of y		Level 5
Financial assets:		(111		CII)	
Cash and due from banks, interest-bearing deposits					
in other banks, call loans and funds sold, and					
in other banks, call loans and funds sold, and receivables under resale agreements and	63,910	63,910	47,441	16,469	_
in other banks, call loans and funds sold, and	63,910 887	63,910 904		16,469 414	_
in other banks, call loans and funds sold, and receivables under resale agreements and securities borrowing transactions	,	<i>,</i>	47,441	,	 88,845
in other banks, call loans and funds sold, and receivables under resale agreements and securities borrowing transactions Investments Loans, net of allowance for loan losses ^(Note)	887	904	47,441	,	 88,845
in other banks, call loans and funds sold, and receivables under resale agreements and securities borrowing transactions Investments Loans, net of allowance for loan losses ^(Note) Financial liabilities:	887	904	47,441	,	 88,845
 in other banks, call loans and funds sold, and receivables under resale agreements and securities borrowing transactions Investments Loans, net of allowance for loan losses^(Note) Financial liabilities: Noninterest-bearing deposits, call money and funds 	887	904	47,441	,	 88,845
 in other banks, call loans and funds sold, and receivables under resale agreements and securities borrowing transactions Investments Loans, net of allowance for loan losses^(Note) Financial liabilities: Noninterest-bearing deposits, call money and funds purchased, and payables under repurchase 	887 87,708	904 88,845	47,441	414	 88,845
 in other banks, call loans and funds sold, and receivables under resale agreements and securities borrowing transactions Investments Loans, net of allowance for loan losses^(Note) Financial liabilities: Noninterest-bearing deposits, call money and funds purchased, and payables under repurchase agreements and securities lending transactions 	887 87,708 53,278	904 88,845 53,278	47,441	,	 88,845
 in other banks, call loans and funds sold, and receivables under resale agreements and securities borrowing transactions Investments Loans, net of allowance for loan losses^(Note) Financial liabilities: Noninterest-bearing deposits, call money and funds purchased, and payables under repurchase 	887 87,708	904 88,845	47,441	414 	 88,845
 in other banks, call loans and funds sold, and receivables under resale agreements and securities borrowing transactions Investments Loans, net of allowance for loan losses^(Note) Financial liabilities: Noninterest-bearing deposits, call money and funds purchased, and payables under repurchase agreements and securities lending transactions Interest-bearing deposits 	887 87,708 53,278 118,860	904 88,845 53,278 118,849	47,441	414 	 88,845

Note: Loans, net of allowance include items measured at fair value on a nonrecurring basis.

28. Offsetting of financial assets and financial liabilities

Derivatives

The MHFG Group enters into master netting arrangements such as International Swaps and Derivatives Association, Inc. ("ISDA") or similar agreements with counterparties to manage mainly credit risks associated with counterparty default. If the predetermined events including counterparty default occur, these enforceable master netting arrangements or similar agreements give the Group the right to offset derivative receivables and derivative payables and related financial collateral such as cash and securities with the same counterparty.

Repurchase and resale agreements and securities lending and borrowing transactions

Repurchase and resale agreements and securities lending and borrowing transactions are generally covered by industry standard master repurchase agreements and industry standard master securities lending agreements with netting terms to manage mainly credit risks associated with counterparty default. In the event of default by the counterparty, these agreements with netting terms provide the Group with the right to offset receivables and payables related to such transactions with the same counterparty, and to liquidate the collateral held.

The following table provides information about the offsetting of financial assets and financial liabilities at March 31, 2020 and 2021. The table includes derivatives, repurchase and resale agreements, and securities lending and borrowing transactions that are subject to enforceable master netting arrangements or similar agreements irrespective of whether or not they are offset on the Group's consolidated balance sheets.

				Amounts not the balance		
	Gross amounts recognized	Gross amounts offset on the balance sheet		Financial instruments ⁽⁴⁾	Cash collateral	Net amounts
2020			(in billions of yea	1)		
2020 Assets ⁽¹⁾ :						
Derivatives Receivables under resale	9,819		9,819	(7,723)	(629)	1,467
agreements	17,347	—	17,347	(17,197)		150
borrowing transactions	1,753	_	1,753	(1,709)	_	44
Total	28,919		28,919	(26,629)	(629)	1,661
Liabilities ⁽¹⁾ :						
Derivatives Payables under repurchase	9,220	—	9,220	(7,519)	(1,215)	486
agreements Payables under securities lending	17,542	—	17,542	(17,191)		351
transactions	626		626	(623)		3
Total	27,388		27,388	(25,333)	(1,215)	840
2021						
Assets ⁽¹⁾ :						
Derivatives Receivables under resale	8,625	—	8,625(5)	(6,323)	(588)	1,714
agreements	11,623	—	11,623(6)	(10,478)	_	1,145
borrowing transactions	2,694	_	2,694(7)	(2,621)	_	73
Total	22,942	_	22,942	(19,422)	(588)	2,932
Liabilities ⁽¹⁾ :						
Derivatives Payables under repurchase	8,252	—	8,252(5)	(6,033)	(933)	1,286
agreements	18,607	—	18,607(6)	(17,979)		628
transactions	1,208		1,208(7)	(953)		255
Total	28,067		28,067	(24,965)	(933)	2,169

Notes:

(1) Amounts relating to master netting arrangements or similar agreements where the MHFG Group does not have the legal right of set-off or where uncertainty exists as to the enforceability of these agreements are excluded. For derivatives, the table includes amounts relating to over-the-counter ("OTC") and OTC-cleared derivatives that are subject to enforceable master netting arrangements or similar agreements.

(3) Amounts do not exceed the net amounts presented on the balance sheet and do not include the effect of overcollateralization, where it exists.

(4) For derivatives, amounts include derivative assets or liabilities and securities collateral that are eligible for offsetting under enforceable master netting arrangements or similar agreements.

⁽²⁾ Derivative assets and liabilities are recorded in Trading account assets and Trading account liabilities, respectively.

- (5) The amounts of derivative assets and liabilities subject to enforceable master netting arrangements or similar agreements at March 31, 2021 were ¥8,168 billion and ¥7,652 billion, respectively.
- (6) The amounts of Receivables under resale agreements and Payables under repurchase agreements subject to enforceable industry standard master repurchase agreements with netting terms at March 31, 2021 were ¥10,551 billion and ¥18,321 billion, respectively.
- (7) The amounts of Receivables under securities borrowing transactions and Payables under securities lending transactions subject to enforceable industry standard master lending agreements with netting terms at March 31, 2021 were ¥2,694 billion and ¥958 billion, respectively.

29. Repurchase agreements and securities lending transactions accounted for as secured borrowings

The following table shows the gross amounts of liabilities associated with repurchase agreements and securities lending transactions, by remaining contractual maturity at March 31, 2020 and 2021:

	Overnight and continuous	Up to 30 days	31-90 days	Greater than 90 days	Total
		(in bi	llions of yen)		
2020					
Repurchase agreements	6,357	5,467	4,867	1,280	17,971
Securities lending transactions	877	231		316	1,424
Total	7,234	5,698	4,867	1,596	19,395
2021					
Repurchase agreements	9,459	3,586	4,315	1,247	18,607
Securities lending transactions	943	15		250	1,208
Total	10,402	3,601	4,315	1,497	19,815

The following table shows the gross amounts of liabilities associated with repurchase agreements and securities lending transactions, by class of underlying collateral at March 31, 2020 and 2021:

	Repurchase agreements	Securities lending transactions
	(in bil	llions of yen)
2020		
Japanese government bonds and Japanese local government bonds	1,790	269
Foreign government bonds and foreign agency mortgage-backed securities	15,218	359
Commercial paper and corporate bonds	273	50
Equity securities	542	730
Other	148	16
Total (Note)	17,971	1,424
2021		
Japanese government bonds and Japanese local government bonds	1,787	352
Foreign government bonds and foreign agency mortgage-backed securities	15,917	131
Commercial paper and corporate bonds	284	57
Equity securities	544	654
Other	75	14
Total	18,607	1,208

Note: Amounts exceeded the gross amounts recognized in Note 28 "Offsetting of financial assets and financial liabilities" by ¥1,227 billion at March 31, 2020, which excluded the amounts relating to master netting agreements or similar agreements where the MHFG Group did not have the legal right of set-off or where uncertainty exists as to the enforceability.

The MHFG Group is required to post securities as collateral with a fair value equal to or in excess of the principal amount of the cash borrowed under repurchase agreements. For securities lending transactions, the Group receives collateral in the form of cash. These contracts involve risks, including (1) the counterparty may fail to return the securities at maturity and (2) the fair value of the securities posted may decline below the amount of the Group's obligation and therefore the counterparty may require additional amounts. The Group attempts to mitigate these risks by entering into transactions mainly with central counterparty clearing houses which revalue assets and perform margin maintenance activities on a regular basis, diversifying the maturities and counterparties, and using mainly highly liquid securities.

30. Related party transactions

The banking subsidiaries of MHFG make loans to the MHFG Group's directors, executive officers, and other related parties. At March 31, 2020 and 2021, the aggregate loans to the Group's equity method investees amounted to ¥497 billion and ¥ 550 billion, respectively, and outstanding loans to MHFG Group's directors, executive officers, and other related parties were not considered significant. There were no loans to related parties that were considered nonaccrual. During the fiscal year ended March 31, 2021, certain subsidiaries of MHFG partially withdrew assets from employee retirement benefit trusts, which were established for the payment of employees' severance pay and retirement pensions. See Note 20 "Pension and other employee benefit plans" for further details. In addition, the other transactions with the related parties excluding loan transactions and partial withdrawal of assets from employee retirement benefit trusts, are considered immaterial.

Summarized Financial Information of the MHFG Group's Equity Method Investees

Summarized financial information of the MHFG Group's equity method investees as of March 31, 2020 and 2021, and for each of the three years ended March 31, 2021, is as follows:

	2020	2021
	(in billior	ns of yen)
Loans	7,268	7,521
Total assets	27,036	29,540
Deposits	8,665	10,301
Total liabilities	25,014	27,247
Total equity	2,022	2,293
Noncontrolling interests	11	13

	2019	2020	2021
	(ir	billions of ye	en)
Total interest and dividend income	503	586	570
Total interest expense	165	198	188
Provision (credit) for credit losses	84	81	91
Net interest income after provision (credit) for credit losses	254	307	291
Income before income tax expense	229	196	237
Net income	201	150	178

31. Business segment information

The MHFG Group consists of the following five in-house companies which are categorized based on a customer segment: the Retail & Business Banking Company, the Corporate & Institutional Company, the Global Corporate Company, the Global Markets Company, and the Asset Management Company. These customer segments are regarded as operating segments and constitute reportable segments.

The services that each in-house company is in charge of are as follows.

Retail & Business Banking Company

This company provides financial services for individual customers, small and medium-sized enterprises and middle market firms in Japan.

Corporate & Institutional Company

This company provides financial services for large corporations, financial institutions and public corporations in Japan.

Global Corporate Company

This company provides financial services for Japanese overseas affiliated corporate customers and non-Japanese corporate customers.

Global Markets Company

This company invests in financial products with market risk, such as interest rate risk, equity risk, and credit risk.

Asset Management Company

This company develops financial products and provides financial services that match the asset management needs of its wide range of customers from individuals to institutional investors.

The reportable segment information, set forth below, is derived from the internal management reporting systems used by management to measure the performance of the Group's operating segments. Management measures the performance of each of the operating segments in accordance with internal managerial accounting rules and practices. In addition, the format and information are presented primarily on the basis of Japanese GAAP.

Therefore, they are not consistent with the consolidated financial statements prepared in accordance with U.S. GAAP. A reconciliation is provided for the total amount of all business segments' "Net business profits (losses) + Net gains (losses) related to ETFs and others" with income before income tax expense under U.S. GAAP, and the total amount of all business segments' "Fixed assets" with the total amount of Premises and equipment-net, Goodwill, Intangible assets, and right-of-use assets related to operating leases included in Other assets reported under U.S. GAAP. "Fixed assets" pertaining to MHBK, MHTB, and MHSC have been allocated to each segment.

	MHFG (Consolidated)						
2019(1)	Retail & Business Banking Company	Corporate & Institutional Company	Global Corporate Company	Global Markets Company	Asset Management Company	Others ⁽⁶⁾	Total
	(in billions of yen)						
Gross profits + Net gains (losses)							
related to ETFs and others ⁽²⁾	708.2	469.0	398.6	191.7	54.1	6.1	1,827.7
General and administrative expenses ⁽³⁾	717.0	205.4	234.1	201.0	31.4	51.7	1,440.6
Equity in earnings (losses) of equity							
method investees—net	18.1	0.9	5.8		1.3	25.1	51.2
Amortization of goodwill and others	2.8	0.1	0.4	1.1	8.0	1.2	13.6
Others	_			_		(16.3)	(16.3)
Net business profits (losses) ⁽⁴⁾ + Net gains							
(losses) related to ETFs and others	6.5	264.4	169.9	(10.4)	16.0	(38.0)	408.4
Fixed assets ⁽⁵⁾	515.7	219.0	164.9	93.4	0.1	664.1	1,657.2

	MHFG (Consolidated)						
<u>2020⁽¹⁾</u>	Retail & Business Banking Company	Corporate & Institutional Company	Global Corporate Company	Global Markets Company	Asset Management Company	Others ⁽⁶⁾	Total
			(in b	illions of ye	n)		
Gross profits + Net gains (losses)							
related to ETFs and others ⁽²⁾	676.4	459.5	410.9	411.5	52.9	61.6	2,072.8
General and administrative							
expenses ⁽³⁾	673.2	215.7	245.3	202.6	33.1	41.6	1,411.5
Equity in earnings (losses) of equity							
method investees—net	11.7	2.0	10.4	_	1.3	5.0	30.4
Amortization of goodwill and others	2.7	0.1	0.4	1.1	7.8	1.1	13.2
Others				_		(5.9)	(5.9)
Net business profits (losses) ⁽⁴⁾ + Net gains							
(losses) related to ETFs and others	12.2	245.7	175.6	207.8	13.3	18.0	672.6
Fixed assets ⁽⁵⁾	520.1	197.3	161.0	92.3	0.1	769.0	1,739.8

MIZUHO FINANCIAL GROUP, INC. AND SUBSIDIARIES

NOTES TO CONSOLIDATED FINANCIAL STATEMENTS—(Continued)

			MHFG	(Consolida	nted)		
2021 ⁽¹⁾	Retail & Business Banking Company	Corporate & Institutional Company	Global Corporate Company	Global Markets Company	Asset Management Company	Others ⁽⁶⁾	Total
			(in b	illions of ye	n)		
Gross profits + Net gains (losses)							
related to ETFs and others ⁽²⁾	679.9	491.9	450.6	487.2	50.4	40.8	2,200.8
General and administrative expenses ⁽³⁾	640.6	209.6	251.1	218.2	32.9	56.3	1,408.7
Equity in earnings (losses) of equity	5.5	2.0	10.0		1 1	(1 5)	10.0
method investees—net		3.9	10.9		1.1	(1.5)	19.9
Amortization of goodwill and others	2.3	0.1	0.4	0.8	7.6	1.0	12.2
Others							
Net business profits (losses) ⁽⁴⁾ + Net gains (losses) related to ETFs and							
others	42.5	286.1	210.0	268.2	11.0	(18.0)	799.8
Fixed assets ⁽⁵⁾	547.0	185.1	162.1	93.9	0.1	767.5	1,755.7

Notes:

- (1) Income and expenses of foreign branches of MHBK and foreign subsidiaries with functional currencies other than Japanese Yen have been translated for purposes of segment reporting using the budgeted foreign currency rates. Prior period comparative amounts for such foreign currency income and expenses have been translated using current period budgeted foreign currency rates.
- (2) "Gross profits + Net gains (losses) related to ETFs and others" is reported instead of sales reported by general corporations. Gross profits is defined as the sum of net interest income, fiduciary income, net fee and commission income, net trading income and net other operating income. Net gains (losses) related to ETFs and others consist of net gains (losses) on ETFs held by MHBK and MHTB on their non-consolidated basis and net gains (losses) on operating investment securities of MHSC on its consolidated basis. For the fiscal years ended March 31, 2019, 2020 and 2021, net gains (losses) related to ETFs and others amounted to ¥15.0 billion, ¥10.6 billion and ¥2.0 billion, respectively, of which ¥7.3 billion, ¥7.3 billion and ¥(1.3) billion are included in "Global Markets Company," respectively.
- (3) "General and administrative expenses" excludes non-allocated gains (losses), net.
- (4) Net business profits (losses) is used in Japan as a measure of the profitability of core banking operations, and is defined as gross profits (as defined above) less general and administrative expenses (excluding non-allocated gains (losses), net) plus equity in earnings (losses) of equity method investees—net and others. Measurement of net business profits (losses) is required for regulatory reporting to the Financial Services Agency of Japan.
- (5) "Fixed assets" is presented based on Japanese GAAP and corresponds to the total amount of the following U.S. GAAP accounts: Premises and equipment-net; Goodwill; Intangible assets; and right-of-use assets related to operating leases included in Other assets. The above table does not include other asset amounts because "Fixed assets" is the only balance sheet metric that management uses when evaluating and making decisions pertaining to the operating segments. "Others" in "Fixed assets" includes assets of headquarters that have not been allocated to each segment, "Fixed assets" pertaining to consolidated subsidiaries that are not subject to allocation, consolidating adjustments, and others. Certain "Fixed assets" expenses have been allocated to each segment using reasonable allocation criteria.
- (6) "Others" includes the following items:
 - profits and expenses pertaining to consolidated subsidiaries that are not subject to allocation;
 - consolidating adjustments, including elimination of internal transaction between each segment;

MIZUHO FINANCIAL GROUP, INC. AND SUBSIDIARIES

NOTES TO CONSOLIDATED FINANCIAL STATEMENTS—(Continued)

- equity in earnings (losses) of equity method investees-net that are not subject to allocation; and
- profits and losses pertaining to derivative transactions that reflect the counterparty risk of the individual parties and other factors in determining fair market value.

Reconciliation

As explained above, the measurement bases of the internal management reporting systems and the income and expenses items included are different from the accompanying consolidated statements of income. Therefore, it is impracticable to present reconciliations of all the business segment's information, other than net business profits (losses), to the corresponding items in the accompanying consolidated statements of income. A reconciliation of "Net business profits (losses) + Net gains (losses) related to ETFs and others" for the fiscal years ended March 31, 2019, 2020 and 2021 presented above to income before income tax expense shown on the consolidated statements of income and a reconciliation of "Fixed assets" at March 31, 2020 and 2021 to the total amount of Premises and equipment-net, Goodwill, Intangible assets, and right-of-use assets related to operating leases included in Other assets are as follows:

	2019	2020	2021
		billions of y	en)
Net business profits (losses) + Net gains (losses) related to ETFs and others	408.4	672.6	799.8
Adjustment to reconcile management reporting to Japanese GAAP:			
General and administrative expenses: non-allocated gains (losses), net Expenses related to portfolio problems (including reversal of (provision for)	23.3	46.3	6.3
general reserve for losses on loans)	(30.7)	(183.3)	(209.9)
Gains on reversal of reserves for possible losses on loans, and others Net gains (losses) related to stocks—Net gains (losses) related to ETFs and	11.2	11.6	4.9
others	259.9	126.6	10.1
Net extraordinary gains (losses)	(497.9)	(19.2)	115.9
Others	(57.9)	(35.9)	(74.9)
Income before income tax expense under Japanese GAAP Adjustment to reconcile Japanese GAAP to U.S. GAAP:	116.3	618.7	652.2
Derivative financial instruments and hedging activities	45.3	111.2	(86.4)
Investments	(273.3)	(480.9)	523.5
Loans	(11.9)	(3.0)	(16.9)
Allowances for credit losses ⁽¹⁾	(5.8)	0.7	83.3
Premises and equipment	303.6	(96.1)	(56.5)
Land revaluation	10.2	2.1	6.4
Business combinations	(12.8)	6.0	(1.0)
Pension liabilities	(32.2)	(56.7)	(153.2)
Consolidation of variable interest entities	(39.0)	39.3	104.6
Foreign currency translation	1.7	17.3	(31.5)
Others	(17.0)	(5.1)	4.3
Income before income tax expense under U.S. GAAP	85.1	153.5	1,028.8
	2019	2020	2021
	(in	billions of y	en)
Fixed assets	1,657.2	1,739.8	1,755.7
U.S. GAAP adjustments ⁽²⁾	413.1	887.2	816.1
Premises and equipment-net, Goodwill, Intangible assets, and right-of-use assets			
related to operating leases included in Other assets	2,070.3	2,627.0	2,571.8

- (1) The MHFG Group adopted ASU No.2016-13, 2019-04, 2019-05, and 2019-11 on April 1, 2020. Allowances for credit losses for the fiscal year ended March 31, 2021 substitute allowances for loan losses and off-balance-sheet instruments for the fiscal years ended March 31, 2019 and 2020. See Note 2 "Issued accounting pronouncements" for further details.
- (2) The U.S. GAAP adjustments are primarily comprised of GAAP differences mainly from right-of-use assets related to operating leases not recognized under Japanese GAAP; internally developed software, which was impaired under Japanese GAAP; land, which was revalued under Japanese GAAP; and the consolidation of certain variable interest entities, which are not consolidated under Japanese GAAP.

Notes:

32. Foreign activities

The following table presents consolidated income statement and total assets information by major geographic area. Foreign activities are defined as business transactions that involve customers residing outside of Japan. However, as the MHFG Group's operations are highly integrated globally, estimates and assumptions have been made for an allocation among the geographic areas.

		Amer	ricas			
	Japan	United States of America	Others	Europe	Asia/Oceania excluding Japan, and others	Total
			(in bill	ions of yen)		
Fiscal year ended March 31, 2019:						
Total revenue ⁽¹⁾	1,705.5	792.1	66.0	249.7	616.5	3,429.8
Total expenses ⁽²⁾	2,082.6	696.5	46.1	203.2	316.3	3,344.7
Income (loss) before income tax						
expense	(377.1)	95.6	19.9	46.5	300.2	85.1
Net income (loss)	(331.4)	85.3	17.0	34.6	270.2	75.7
Total assets at end of fiscal year	133,443.5	25,913.5	4,824.7	15,322.5	18,107.0	197,611.2
Fiscal year ended March 31, 2020:						
Total revenue ⁽¹⁾	1,681.0	801.5	95.1	270.4	610.9	3,458.9
Total expenses ⁽²⁾	2,008.9	679.2	41.5	239.1	336.7	3,305.4
Income (loss) before income tax						
expense	(327.9)	122.3	53.6	31.3	274.2	153.5
Net income (loss)	(312.8)	100.4	51.5	23.6	243.6	106.3
Total assets at end of fiscal year	137,470.4	34,650.4	4,137.3	15,487.0	19,473.7	211,218.8
Fiscal year ended March 31, 2021:						
Total revenue ⁽¹⁾	2,290.8	503.8	154.5	188.7	360.1	3,497.9
Total expenses ⁽²⁾	1,918.2	243.5	14.4	115.8	177.2	2,469.1
Income (loss) before income tax						
expense	372.6	260.3	140.1	72.9	182.9	1,028.8
Net income (loss)	235.6	227.4	137.2	60.9	156.9	818.0
Total assets at end of fiscal year	152,613.7	31,939.9	4,405.3	14,150.6	18,542.0	221,651.5

Notes:

(1) Total revenue is comprised of Interest and dividend income and Noninterest income.

(2) Total expenses are comprised of Interest expense, Provision (credit) for credit losses and Noninterest expenses.

33. Mizuho Financial Group, Inc., parent company

The following tables present the parent company only financial information of MHFG:

Condensed balance sheets

	2020	2021
	(in millio	ns of yen)
Assets:		
Cash and due from banking subsidiaries	43,016	44,619
Interest-bearing deposits in banking subsidiaries	218	347
Investments in subsidiaries and affiliated companies:		
Banking subsidiaries	8,104,662	8,561,350
Non-banking subsidiaries and affiliated companies	1,139,694	1,241,783
Long-term loans receivable from a banking subsidiary	6,539,819	7,851,894
Other	471,225	549,068
Total	16,298,634	18,249,061
Liabilities and shareholders' equity:		
Short-term borrowings from a banking subsidiary	860,000	850,000
Long-term debt	6,555,053	7,875,414
Other liabilities	371,216	418,409
Shareholders' equity	8,512,365	9,105,238
Total	16,298,634	18,249,061

Condensed statements of income

	2019	2020	2021
	(in r	nillions of y	en)
Income:			
Dividends from subsidiaries and affiliated companies:			
Banking subsidiaries	267,724	23,824	214,473
Non-banking subsidiaries and affiliated companies	23,392	12,850	17,499
Management fees from subsidiaries	39,292	38,004	36,334
Interest income on loans and discounts	106,920	123,354	128,697
Gains on disposal of premises and equipment	_	10,866	_
Other income	9,575	7,088	12,010
Total	446,903	215,986	409,013
Expenses:			
Operating expenses	40,680	38,951	37,979
Interest expense	110,861	126,516	130,812
Other expense	59,049	25,313	8,842
Total	210,590	190,780	177,633
Equity in undistributed net income (loss) of subsidiaries	(173,142)	130,930	341,369
Income before income tax expense	63,171	156,136	572,749
Income tax expense (benefit)	(21,300)	5,941	(9,016)
Net income	84,471	150,195	581,765

Condensed statements of cash flows

	2019	2020	2021
	(ii	n millions of yer	ı)
Cash flows from operating activities:			
Net income	84,471	150,195	581,765
Adjustments and other	197,193	(92,059)	(390,748)
Net cash provided by operating activities	281,664	58,136	191,017
Cash flows from investing activities:			
Proceeds from sales of Equity securities	139,719	—	—
Net change in loans	(1,075,059)	(1,496,047)	(1,167,385)
Purchases of premises and equipment	(11,640)	(43,406)	(41,382)
Proceeds from sales of premises and equipment		209,657	55,624
Net change in other investing activities	(1,310)	(5,150)	(1,245)
Net cash used in investing activities	(948,290)	(1,334,946)	(1,154,388)
Cash flows from financing activities:			
Net change in short-term borrowings	(140,000)	(85,505)	(10,000)
Proceeds from issuance of long-term debt	1,075,059	1,531,047	1,477,385
Repayment of long-term debt		(35,000)	(310,000)
Proceeds from issuance of common stock	3	_	
Purchases of treasury stock	(2,124)	(1,441)	(1,849)
Dividends paid	(190,413)	(190,386)	(190,498)
Net change in other financing activities	437	962	65
Net cash provided by financing activities	742,962	1,219,677	965,103
Effect of exchange rate changes on cash and cash equivalents	540		
Net increase (decrease) in cash and cash equivalents	76,876	(57,133)	1,732
Cash and cash equivalents at beginning of fiscal year	23,491	100,367	43,234
Cash and cash equivalents at end of fiscal year	100,367	43,234	44,966

34. Subsequent events

Sale of partial shares of our subsidiary in response to the subsidiary's share buyback

MHFG sold a part of its common shares of MHSC in response to the share buyback conducted by MHSC. The details are as follows.

(1) Reason of MHSC's share buyback

MHSC conducted the share buyback for capital improvement following the MHFG Group's capital policy, which MHFG, the parent company of MHSC, presented in light of the MHFG Group's financial structure reforms.

(2) The number of sold shares, the selling price and the date of the sale

The number of sold shares	1,205,211,726 shares
The selling price	¥370,000 millions of yen
The date of the sale	June 29, 2021

(3) Impact of the share sale on the MHFG Group's future consolidated results of operations or financial condition.

The sale of some of MHSC's shares is expected to impact the results of operations such as decreasing MHFG's taxable income. Currently an estimated impact cannot be made as MHFG Group is evaluating the impact of this sale on the MHFG Group's consolidated results of operations or financial condition.

EXHIBIT INDEX

Exhibit Number	Description of Exhibits
1.1	Articles of Incorporation of Mizuho Financial Group, Inc., dated October 1, 2020 (English Translation)
1.2	Regulations of the Board of Directors of Mizuho Financial Group, Inc., as amended on April 1, 2021 (English Translation)
1.3	Share Handling Regulations of Mizuho Financial Group, Inc., dated April 1, 2018 (English Translation)*
2.1	Form of American Depositary Receipt
2.2	Form of Deposit Agreement, amended and restated as of April 2, 2018, among the registrant, The Bank of New York Mellon as Depositary and all owners and holders from time to time of American Depositary Receipts issued thereunder**
2.3	Description of Our Shares of Common Stock and Preferred Stock—see "Item 10.B. Memorandum and Articles of Association."
2.4	Description of Our American Depositary Shares
8	List of significant subsidiaries of Mizuho Financial Group, Inc.—see "Item 4.C. Information on the Company—Organizational Structure."
11	Code of Ethics for Financial Professionals of Mizuho Financial Group, Inc., as amended on April 1, 2021 (English Translation)
12.1	CEO Certification required by Rule 13a-14(a) (17 CFR 240.13a-14(a)).
12.2	CFO Certification required by Rule 13a-14(a) (17 CFR 240.13a-14(a)).
13.1	Certification required by Rule 13a-14(b) (17 CFR 240.13a-14(b)) and Section 1350 of Chapter 63 of Title 18 of the United States Code (18 U.S.C. 1350).
15	Consent of Independent Registered Public Accounting Firm
101.INS	Inline XBRL Instance Document—the instance document does not appear in the Interactive Data File because its XBRL tags are embedded within the Inline XBRL document
101.SCH	Inline XBRL Taxonomy Extension Schema
101.CAL	Inline XBRL Taxonomy Extension Calculation Linkbase
101.DEF	Inline XBRL Taxonomy Extension Definition Linkbase
101.LAB	Inline XBRL Taxonomy Extension Label Linkbase
101.PRE	Inline XBRL Taxonomy Extension Presentation Linkbase
104	The cover page for the Company's Annual Report on From 20-F for the year ended March 31, 2021, has been formatted in Inline XBRL

* Incorporated by reference to our annual report on Form 20-F (No. 001-33098) filed on July 3, 2018

** Incorporated by reference to our annual report on Form 20-F (No. 001-33098) filed on July 3, 2018, except Exhibit A thereto. Exhibit A to the Deposit Agreement has been revised as of October 1, 2020. For the latest Exhibit A, see Exhibit 2.1 to this annual report.

Signature

The registrant hereby certifies that it meets all of the requirements for filing on Form 20-F and that it has duly caused and authorized the undersigned to sign this annual report on its behalf.

MIZUHO FINANCIAL GROUP, INC.

By: /s/ Tatsufumi Sakai

Name: Tatsufumi Sakai Title: President & Group CEO

July 2, 2021

Exhibit 1.1

ARTICLES OF INCORPORATION

OF

MIZUHO FINANCIAL GROUP, INC.

October 1, 2020

[Translation]

ARTICLES OF INCORPORATION OF MIZUHO FINANCIAL GROUP, INC.

CHAPTER I

GENERAL PROVISIONS

Article 1. (Trade Name)

The company shall be called "Kabushiki Kaisha Mizuho Financial Group" and in English, "Mizuho Financial Group, Inc." (hereinafter referred to as the "Company").

Article 2. (Purpose)

The purpose of the Company shall be to engage in the following businesses as a bank holding company:

- (1) Operation and management of bank holding companies, banks, specialized securities companies and other companies which may be owned by the Company as its subsidiaries under the Banking Act, and any other business incidental thereto; and
- (2) Any other business that a bank holding company may engage in under the Banking Act.

Article 3. (Head Office)

The Company shall have its head office in Chiyoda-ku, Tokyo.

Article 4. (Organizations)

The Company shall establish the following organizations, in addition to the general meeting of shareholders and Directors.

- (1) Board of Directors;
- (2) Nominating Committee, Audit Committee, and Compensation Committee; and
- (3) Accounting Auditors.

Article 5. (Method of Public Notices)

Public notices by the Company shall be given by electronic public notices; provided, however, that in the case where an electronic public notice is impracticable due to an accident or any other unavoidable reason, the same public notice of the Company may be given in the *Nikkei*.

CHAPTER II

SHARES

Article 6. (Total Number of Authorized Shares)

The total number of shares which the Company is authorized to issue shall be 5,130,000,000 shares, and each total number of the classes of shares which the Company is authorized to issue shall be as set forth below; provided, however, that the total number of the classes of shares which the Company is authorized to issue in respect of the First to Fourth Series of Class XIV preferred stock shall not exceed ninety million (90,000,000) in

total, the total number of the classes of shares which the Company is authorized to issue in respect of the First to Fourth Series of Class XV preferred stock shall not exceed ninety million (90,000,000) in total, and the total number of the classes of shares which the Company is authorized to issue in respect of the First to Fourth Series of Class XVI preferred stock shall not exceed one hundred fifty million (150,000,000) in total:

Common stock:	4,800,000,000 shares
First Series of Class XIV preferred stock:	90,000,000 shares
Second Series of Class XIV preferred stock:	90,000,000 shares
Third Series of Class XIV preferred stock:	90,000,000 shares
Fourth Series of Class XIV preferred stock:	90,000,000 shares
First Series of Class XV preferred stock:	90,000,000 shares
Second Series of Class XV preferred stock:	90,000,000 shares
Third Series of Class XV preferred stock:	90,000,000 shares
Fourth Series of Class XV preferred stock:	90,000,000 shares
First Series of Class XVI preferred stock:	150,000,000 shares
Second Series of Class XVI preferred stock:	150,000,000 shares
Third Series of Class XVI preferred stock:	150,000,000 shares
Fourth Series of Class XVI preferred stock:	150,000,000 shares

Article 7. (Number of Shares Constituting One (1) Unit of Shares)

The number of shares constituting one (1) unit of shares of the Company shall be one hundred (100) with respect to the common stock and each class of preferred stock, respectively.

Article 8. (Rights Pertaining to Shares Constituting Less Than One (1) Unit)

A shareholder of the Company may not exercise any rights, except for the rights set forth below (excluding the rights which may not be exercised as the rights pertaining to shares constituting one (1) unit of shares), with respect to shares constituting less than one (1) unit held by such shareholder:

- 1. The rights provided for in each item of Article 189, Paragraph 2 of the Companies Act of Japan (the "Act");
- 2. The right to make a request pursuant to Article 166, Paragraph 1 of the Act;
- 3. The right to receive an allotment of offered shares and offered stock acquisition rights in proportion to the number of shares held by such shareholder; and
- 4. The right to make a request provided for in the following Article.

Article 9. (Additional Purchase of Shares Constituting Less Than One (1) Unit)

A shareholder of the Company may request the Company to sell to such shareholder a number of shares which will, when combined with the shares constituting less than one (1) unit already held by such shareholder, constitute one (1) unit of shares pursuant to the Share Handling Regulations.

Article 10. (Record Date)

- 1. The Company shall deem shareholders having voting rights appearing in writing or electronically in the register of shareholders as of the end of March 31 of each year as the shareholders who are entitled to exercise their rights at the ordinary general meeting of shareholders for the relevant business year.
- 2. The provisions of the preceding paragraph shall apply *mutatis mutandis* to the record date for voting rights at the general meetings of holders of classes of stock, where there is a matter to be resolved at an ordinary general meeting of shareholders that requires, in addition to such resolution, a resolution by the relevant general meeting of holders of class of stock.

3. In addition to the preceding two paragraphs, the Company may set an extraordinary record date, when necessary, by a determination by Executive Officer(s) under the authority delegated by the Board of Directors and upon giving a prior public notice thereof.

Article 11. (Shareholder Register Manager, Etc.)

- 1. The Company shall appoint a shareholder register manager.
- 2. The shareholder register manager and its handling office shall be determined by a determination by Executive Officer(s) under the authority delegated by the Board of Directors, and a public notice shall be given with respect thereto.
- 3. The preparation and keeping of, and other operations relating to, the register of shareholders and the register of stock acquisition rights of the Company shall be entrusted to the shareholder register manager and shall not be handled by the Company.

Article 12. (Share Handling Regulations)

An entry, whether written or electronic, in the register of shareholders, a repurchase by the Company and an additional purchase by a shareholder of shares constituting less than one (1) unit, and other operations relating to shares and handling fees therefor and the method of request or notice by shareholders with respect to general meetings of shareholders shall be governed by the Share Handling Regulations prescribed by Executive Officer(s) under the authority delegated by the Board of Directors, in addition to laws and regulations and these Articles of Incorporation.

CHAPTER III

PREFERRED STOCK

Article 13. (Preferred Stock Dividends)

1. In respect of dividends from its surplus provided for in Article 48 (except for interim dividends provided for in the same Article), the Company shall distribute dividends from its surplus by cash on preferred stock (hereinafter referred to as the "Preferred Stock Dividends") in such amount as provided for below to shareholders of preferred stock (hereinafter referred to as the "Shareholders of Preferred Stock") or registered stock pledgees in respect of preferred stock (hereinafter referred to as the "Registered Preferred Stock Pledgees") in priority to holders of common stock (hereinafter referred to as the "Shareholders of Common Stock"), registered stock pledgees in respect of common stock (hereinafter referred to as the "Registered to as the "Registered to as the "Registered to as the "Preferred to as the "Preferred to as the "Shareholders of Common Stock"), registered stock pledgees in respect of common stock (hereinafter referred to as the "Registered to as the "Shareholders of Common Stock"), registered stock pledgees in respect of common stock (hereinafter referred to as the "Registered to as the "Registered Common Stock Pledgees"); provided, however, that in the case where all or a part of the Preferred Stock Interim Dividends provided for in Article 14 have been paid in the relevant business year, the amount so paid shall be reduced accordingly:

First to Fourth Series of Class XIV preferred stock:	Amount decided by the resolution of the Board of Directors or the determination by Executive Officer(s) under the authority delegated by the Board of Directors on the issuance of such stock, which amount shall not exceed 1,000 yen per share per year
First to Fourth Series of Class XV preferred stock:	Amount decided by the resolution of the Board of Directors or the determination by Executive Officer(s) under the authority delegated by the Board of Directors on the issuance of such stock, which amount shall not exceed 1,000 yen per share per year

First to Fourth Series of Class XVI preferred stock:	Amount decided by the resolution of the Board of
	Directors or the determination by Executive
	Officer(s) under the authority delegated by the
	Board of Directors on the issuance of such stock,
	which amount shall not exceed 1,000 yen per
	share per year

- 2. In a given business year, if all or a part of the Preferred Stock Dividends have not been paid to the Shareholders of Preferred Stock or Registered Preferred Stock Pledgees, the unpaid amount shall not be accumulated for the subsequent business years.
- The Company shall not distribute dividends from its surplus to any Shareholder of Preferred Stock or Registered Preferred Stock Pledgee, any amount in excess of the amount of the relevant Preferred Stock Dividends.

Article 14. (Preferred Stock Interim Dividends)

In respect of interim dividends provided for in Article 48, the Company shall distribute dividends from its surplus by cash in one half (1/2) of the amount of the Preferred Stock Dividends provided for in the main clause of Paragraph 1 of the preceding Article (referred to as the "Preferred Stock Interim Dividends" in these Articles of Incorporation) to the Shareholders of Preferred Stock or Registered Preferred Stock Pledgees in priority to the Shareholders of Common Stock or Registered Common Stock Pledgees.

Article 15. (Distribution of Residual Assets)

 In respect of distribution of residual assets, the Company shall pay to the Shareholders of Preferred Stock or Registered Preferred Stock Pledgees in priority to the Shareholders of Common Stock or Registered Common Stock Pledgees in such amount as provided for below:

First Series of Class XIV through the Fourth Series of Class XVI preferred stock: 10,000 yen per share

2. No distribution of residual assets other than those provided for in the preceding paragraph shall be made to any Shareholder of Preferred Stock or Registered Preferred Stock Pledgee.

Article 16. (Voting Rights)

The Shareholders of Preferred Stock shall not have voting rights at a general meeting of shareholders; provided, however, that the Shareholders of Preferred Stock may have voting rights from the date of an ordinary general meeting of shareholders, in the case where a proposal on the Preferred Stock Dividends is not submitted to such ordinary general meeting of shareholders (except in the case where a resolution of the Board of Directors to pay the Preferred Stock Dividends is made pursuant to the provisions of Article 47 between the last day of the business year and the date of such ordinary general meeting of shareholders, in the case where a proposal on the Preferred Stock Dividends is rejected at such ordinary general meeting of shareholders, until such time as a resolution of the Board of Directors to pay the Preferred Stock Dividends is made pursuant to the provisions of Article 47 or a resolution of an ordinary general meeting of shareholders, until such time as a resolution of the Board of Directors to pay the Preferred Stock Dividends is made pursuant to the provisions of Article 47 or a resolution of an ordinary general meeting of shareholders is passed to grant the Preferred Stock Dividends.

Article 17. (Consolidation or Split of Preferred Stock, Free Allotment of Stock and Rights to Receive Allotment of Offered Stock, Etc.)

- 1. The Company shall not consolidate or split any preferred stock, and shall not make any free allotment of any stock for the Shareholders of Preferred Stock.
- 2. The Company shall not grant the Shareholders of Preferred Stock any rights to receive allotment of offered stock, offered stock acquisition rights, bonds with stock acquisition rights, or offered stock acquisition rights and bonds, either of which are capable of being transferred separately from the others and shall not make any free allotment of any stock acquisition rights for the Shareholder of Preferred Stock.

Article 18. (Acquisition of Preferred Stock)

- 1. In respect of the First Series of Class XV through the Fourth Series of Class XVI preferred stock, the Company may acquire each such class of preferred stock, in whole or in part, on the date separately determined by a resolution of the Board of Directors or a determination by Executive Officer(s) under the authority delegated by the Board of Directors, after such time and at such acquisition price as respectively determined by a resolution of the Board of Directors or a determination by Executive Officer(s) under the authority delegated by the Board of Directors relating to the issuance of the relevant preferred stock.
- 2. In the case of a partial acquisition pursuant to the preceding paragraph, such redemption shall be made by way of lot or pro rata allocation.

Article 19. (Request for Acquisition of Preferred Stock)

Any holder of the First to Fourth Series of Class XIV and the First to Fourth Series of Class XV preferred stock may request to the Company to acquire the relevant preferred stock held by such Shareholder of Preferred Stock during the period in which such Shareholder of Preferred Stock is entitled to request such acquisition as determined by a resolution of the Board of Directors or a determination by Executive Officer(s) under the authority delegated by the Board of Directors relating to the issuance of the relevant preferred stock (hereinafter, together with the period provided for in the preceding paragraph, referred to as the "Period for Acquisition Request"). The Company shall deliver its own common stock to such Shareholder of Preferred Stock, in exchange for the Company's acquisition of the relevant preferred stock. The terms of acquisition, including the number of the common stock to be delivered per one (1) share of the relevant preferred stock upon such request for acquisition, shall be determined by the relevant resolution of the Board of Directors.

Article 20. (Mandatory Acquisition of Preferred Stock)

- The Company may acquire any of the First to Fourth Series of Class XIV and the First to Fourth Series of 1. Class XV preferred stock, in respect of which a request for acquisition has not been made during the Period for Acquisition Request, on the day immediately following the last day of such period (hereinafter referred to as the "Mandatory Acquisition Date") and instead, the Company shall deliver its own common stock to holders of the relevant preferred stock. In this case, the number of shares of the common stock to be delivered in exchange for the acquisition of one (1) share of the relevant preferred stock shall be obtained by dividing the amount equivalent to the subscription money per one (1) share of the relevant preferred stock by the current market price of a share of the common stock of the Company; provided, however, that such current market price of a share of the common stock shall be the daily average price of closing prices (including the closing bid or offered price) of the common stock of the Company (in regular trading) as reported by the Tokyo Stock Exchange for the 30 consecutive trading days (excluding any trading day or days on which no closing prices or closing bids or offered prices are reported) commencing on the 45th trading day prior to the Mandatory Acquisition Date, and such calculation shall be made to units of 0.01 yen, and by rounding up to the nearest 0.1 yen when equal to or more than 0.05 yen and disregarding amounts less than 0.05 yen.
- 2. In respect of the First to Fourth Series of Class XIV and the First to Fourth Series of Class XV preferred stock, the number of common stock referred to in the preceding paragraph shall not exceed the number of shares obtained by dividing the amount equivalent to the subscription money per one (1) share of each such class of preferred stock by the minimum acquisition price determined by a resolution of the Board of Directors or a determination by Executive Officer(s) under the authority delegated by the Board of Directors relating to the issuance of the relevant preferred stock.
- 3. In respect of the First and Second Series of Class XIV, the First and Second Series of Class XV and the First and Second Series of Class XVI preferred stock, upon the occurrence of an event determined by a resolution of the Board of Directors or a determination by Executive Officer(s) under the authority delegated by the

Board of Directors relating to the issuance of the relevant preferred stock as an event where a write-off of the relevant preferred stock or a conversion of the relevant preferred stock into common stock, or financial support or other similar measures taken by a public sector, without which the Company would become non-viable, is determined to be necessary, the Company shall mandatorily acquire the relevant preferred stock, in whole, free of consideration, on a date which falls after the occurrence of such event as determined by the resolution of the Board of Directors or the determination by Executive Officer(s) under the authority delegated by the Board of Directors relating to the issuance of the relevant preferred stock and which date shall be separately determined by the Board of Directors or the determination by Executive Officer(s) under the authority delegated by the Board of Directors or the relevant certain event and which date shall be determined by the resolution of the Board of Directors or the determination by Executive Officer(s) under the authority delegated by the Board of Directors or the determination by Executive Officer(s) under the authority delegated by the Board of Directors or the determination by Executive Officer(s) under the authority delegated by the Board of Directors or the determination by Executive Officer(s) under the authority delegated by the Board of Directors or the determination by Executive Officer(s) under the authority delegated of Directors or the determination by Executive Officer(s) under the authority delegated of Directors relating to the issuance of the relevant preferred stock, or a date which falls after the occurrence of the relevant certain event and which date shall be determined by the resolution of the Board of Directors relating to the issuance of the relevant preferred stock, giving due consideration to the capital adequacy requirements applicable to the Company and other factors.

- 4. In respect of the Third and Fourth Series of Class XIV, the Third and Fourth Series of Class XV and the Third and Fourth Series of Class XVI preferred stock, upon the occurrence of an event determined by a resolution of the Board of Directors or a determination by Executive Officer(s) under the authority delegated by the Board of Directors relating to the issuance of the relevant preferred stock as an event where a write-off of the relevant preferred stock or a conversion of the relevant preferred stock into common stock, or financial support or other similar measures taken by a public sector, without which the Company would become non-viable, is determined to be necessary, the Company shall mandatorily acquire the relevant preferred stock, in whole, on a date which falls after the occurrence of such event as determined by the resolution of the Board of Directors or the determination by Executive Officer(s) under the authority delegated by the Board of Directors relating to the issuance of the relevant preferred stock and which date shall be separately determined by a resolution of the Board of Directors or a determination by Executive Officer(s) under the authority delegated by the Board of Directors after the issuance of the relevant preferred stock, or a date which falls after the occurrence of the relevant certain event and which date shall be determined by the resolution of the Board of Directors or the determination by Executive Officer(s) under the authority delegated by the Board of Directors relating to the issuance of the relevant preferred stock, giving due consideration to the capital adequacy requirements applicable to the Company and other factors, and instead, the Company shall deliver its own common stock to holders of the relevant preferred stock. In this case, the terms of acquisition, including the number of shares of the common stock to be delivered in exchange for the acquisition of one (1) share of the relevant preferred stock, shall be determined by the relevant resolution of the Board of Directors or the relevant determination by Executive Officer(s) under the authority delegated by the Board of Directors relating to the issuance of the relevant preferred stock, giving due consideration to the market price of common stock, the subscription price of the relevant preferred stock and other factors.
- 5. In the calculation of the number of common stock provided for in Paragraphs 1, 2 and 4, any number less than one (1) share shall be treated pursuant to the provisions provided for in Article 234 of the Act.

Article 21. (Order of Priority)

All classes of preferred stock authorized to be issued by the Company shall rank *pari passu* with each other in respect of the payment of the Preferred Stock Dividends and the Preferred Stock Interim Dividends, and the distribution of residual assets.

CHAPTER IV

GENERAL MEETINGS OF SHAREHOLDERS

Article 22. (Convocation of General Meetings of Shareholders)

An ordinary general meeting of shareholders of the Company shall be convened no later than 3 months from the last day of each business year and an extraordinary general meeting of shareholders shall be convened whenever necessary.

Article 23. (*Person Authorized to Convene General Meetings of Shareholders and the Chairman of the Meeting*)

- 1. The Director concurrently serving as President & CEO shall convene and chair the general meeting of shareholders.
- 2. When there is no Director concurrently serving as President & CEO, or the Director concurrently serving as President & CEO is unable to so act, one of the other Director(s) shall convene the general meeting of shareholders and one of the other Director(s) or Executive Officer(s) shall act as the chairman in the order previously determined by the Board of Directors.

Article 24. (Disclosure of Reference Materials, Etc. for General Meetings of Shareholders via Internet)

The Company may, at the time of convocation of a general meeting of shareholders, deem to have provided shareholders with information with respect to matters which shall be stated or indicated in the reference materials for a general meeting of shareholders, business reports, non-consolidated financial documents and consolidated financial documents by disclosing those by way of using the Internet as provided for in the ordinances of the Ministry of Justice.

Article 25. (Method of Adopting Resolutions)

- 1. Unless otherwise provided for by laws or regulations or these Articles of Incorporation, resolutions of a general meeting of shareholders shall be adopted by an affirmative vote of a majority of the voting rights held by the shareholders present at the meeting who are entitled to exercise their voting rights.
- 2. Resolutions of a meeting of shareholders governed by Article 309, Paragraph 2 of the Act shall be adopted by an affirmative vote of not less than two-thirds (2/3) of the voting rights held by the shareholders present at the relevant meeting who shall hold in aggregate not less than one-third (1/3) of the voting rights of the shareholders entitled to exercise their voting rights.

Article 26. (Voting by Proxy)

- 1. Shareholders may exercise their voting rights at the relevant general meeting of shareholders by a proxy who shall also be a shareholder of the Company holding voting rights at such meeting.
- 2. The shareholder or his/her proxy shall submit to the Company a document evidencing the authority of such proxy to act as such at each general meeting of shareholders.

Article 27. (*Minutes of General Meetings*)

The minutes of general meetings of shareholders shall be prepared in writing or by electromagnetic file as provided for in laws and regulations.

Article 28. (General Meetings of Holders of Classes of Stock)

1. Unless otherwise provided for by laws or regulations or these Articles of Incorporation, resolutions of a general meeting of holders of classes of stock shall be adopted by an affirmative vote of a majority of the voting rights held by the holders present at the meeting who are entitled to exercise their voting rights.

- 2. Resolutions provided for in Article 324, Paragraph 2 of the Act shall be adopted by an affirmative vote of not less than two-thirds (2/3) of the voting rights held by the holders present at the relevant meeting who shall hold in aggregate not less than one-third (1/3) of the voting rights of the holders entitled to exercise their voting rights.
- 3. The provisions of Articles 23, 24 and 26 and the preceding Article shall apply *mutatis mutandis* to the general meetings of holders of classes of stock.

CHAPTER V

DIRECTORS AND BOARD OF DIRECTORS

Article 29. (Number)

The Company shall have not more than fifteen (15) Directors.

Article 30. (Method of Appointment)

- 1. The Director(s) shall be appointed at a general meeting of shareholders.
- 2. A resolution for the appointment of Director(s) shall be adopted by an affirmative vote of a majority of the voting rights held by the shareholders present at the relevant meeting who shall hold in aggregate not less than one-third (1/3) of the voting rights of the shareholders entitled to exercise their voting rights.
- 3. Cumulative voting shall not be used for the appointment of Director(s).

Article 31. (Method of Dismissal)

A resolution for the dismissal of Director(s) shall be adopted by an affirmative vote of a majority of the voting rights held by the shareholders present at the relevant general meeting of shareholders who shall hold in aggregate not less than one-third (1/3) of the voting rights of the shareholders entitled to exercise their voting rights.

Article 32. (Term of Office)

The term of office of Director(s) shall expire at the closing of the ordinary general meeting of shareholders concerning the last business year ending within one (1) year after their appointment.

Article 33. (Chairman and Deputy Chairman)

The Board of Directors may, by its resolutions, appoint Chairman and Deputy Chairman.

Article 34. (Person Authorized to Convene Meetings of the Board of Directors and Chairman of the Meeting)

- 1. Unless otherwise provided for by laws or regulations, a Director previously appointed by the Board of Directors shall convene and chair the meeting of the Board of Directors.
- 2. In the case where the Director appointed pursuant to the preceding paragraph is unable to so act, one of the other Director(s) in the order previously determined by the Board of Directors shall take such person's place.

Article 35. (Notice to Convene Meetings of the Board of Directors)

Notice to convene a meeting of the Board of Directors shall be given to each Director not less than three

 (3) days prior to the date set for such meeting; provided, however, that in case of emergency, such period
 may be shortened.

2. A meeting of the Board of Directors may be held without taking the procedures of convocation with the consent of all the Directors.

Article 36. (Method of Adopting Resolutions of the Board of Directors)

- 1. Resolutions of a meeting of the Board of Directors shall be adopted by an affirmative vote of a majority of the Directors present at the relevant meeting who shall constitute a majority in number of all the Directors entitled to take part in the vote.
- 2. Notwithstanding the provisions of the preceding paragraph, in cases where Director(s) submit a proposal with respect to a matter which is the purpose of the resolution of the Board of Directors, if all Directors who are entitled to vote agree in writing or by means of electromagnetic file to such proposal, it shall be deemed that the resolution to approve such proposal at a meeting of the Board of Directors has been made.

Article 37. (Minutes of Meetings of the Board of Directors)

The minutes of the meetings of the Board of Directors shall be prepared in writing or by electromagnetic file as provided for in laws and regulations, and the Director(s) present thereat shall affix their names and seals thereon, or electronic signatures thereto.

Article 38. (Regulations of the Board of Directors)

Matters concerning the Board of Directors shall be governed by the Regulations of the Board of Directors prescribed by the Board of Directors, in addition to laws and regulations and these Articles of Incorporation.

Article 39. (*Liability Limitation Agreements with Outside Director(s)*)

Pursuant to the provisions provided for in Article 427, Paragraph 1 of the Act, the Company may enter into liability limitation agreements with any Outside Director which limit the liability provided for in Article 423, Paragraph 1 of the Act to the higher of either (i) the pre-determined amount not less than twenty million (20,000,000) yen or (ii) the amount prescribed in laws and regulations, provided that such Outside Director is bona fide and without gross negligence in performing his/her duty.

CHAPTER VI

NOMINATING COMMITTEE, AUDIT COMMITTEE, AND COMPENSATION COMMITTEE

Article 40. (Method of Designation)

- 1. Committee members who shall constitute the Nominating Committee, the Audit Committee, and the Compensation Committee shall be designated by the Board of Directors.
- 2. The chairman of each committee shall be designated by the Board of Directors.

Article 41. (*Regulations of Each Committee*)

Matters concerning each committee shall be governed by the Regulations of each committee prescribed by the Board of Directors, in addition to laws and regulations and these Articles of Incorporation.

CHAPTER VII

EXECUTIVE OFFICERS

Article 42. (Number)

The Company shall have no less than one (1) Executive Officer.

Article 43. (Method of Appointment)

Executive Officers shall be appointed by the Board of Directors.

Article 44. (Term of Office)

The term of office of Executive Officers shall expire at the closing of the first meeting of the Board of Directors convened after the closing of the ordinary general meeting of shareholders concerning the last business year ending within one (1) year after their appointment.

Article 45. (*Representative Executive Officer(s) and Executive Officer(s) with Tittles*)

- 1. The Representative Executive Officer(s) shall be designated by the Board of Directors.
- 2. The Board of Directors shall, by its resolutions, appoint the President & CEO.
- 3. The Board of Directors may, by its resolutions, appoint Deputy President & CEO(s), Senior Managing Executive Officer(s), and Managing Executive Officer(s).

CHAPTER VIII

ACCOUNTING

Article 46. (Business Year)

The business year of the Company shall be the one-year period from April 1 of each year through March 31 of the following year.

Article 47. (Organizations that Decide Dividends from Surplus, Etc.)

The Company may decide distribution of dividends from surplus and other matters provided for in each item of Article 459, Paragraph 1 of the Act, by a resolution of the Board of Directors, unless otherwise provided for in laws or regulations.

Article 48. (Record Date for Distribution of Dividends from Surplus)

The record dates for distribution of dividends from surplus of the Company shall be March 31 and September 30 of each year (in these Articles of Incorporation, distribution of dividends from surplus made with the record date of September 30 of each year shall be referred to as "interim dividends").

Article 49. (Prescription for Payment of Dividends)

In the case where the dividends from its surplus are distributed by cash, the Company shall be released from the obligation to pay such dividends from the surplus which have not been received after the lapse of five (5) years from the date of commencement of payment thereof.

Exhibit 1.2

[Translation]

Effective from January 8, 2003 As amended on April 1, 2021

REGULATIONS OF THE BOARD OF DIRECTORS

CHAPTER I

PURPOSE

Article 1. (Purpose)

These Regulations provide for matters concerning the Board of Directors pursuant to laws and regulations, the Articles of Incorporation, and the Corporate Governance Guidelines.

CHAPTER II

ORGANIZATION

Article 2. (Function)

The Board of Directors shall conduct the following matters.

- (1) Determine the matters provided for in Article 10 of these Regulations
- (2) Supervise the execution of duties by directors, executive officers as defined in the Companies Act, and executive officers as defined in our internal regulations

Article 3. (Constitution)

The Board of Directors shall consist of all the directors.

CHAPTER III

HOLDING, CONVOCATION AND CHAIRMAN OF MEETINGS

Article 4. (Holding of Meetings)

- 1. Meetings of the Board of Directors shall be held ordinarily and extraordinarily.
- 2. Ordinary meetings of the Board of Directors shall be held at least once every three (3) months.
- 3. Extraordinary meetings of the Board of Directors shall be held whenever necessary.
- 4. Meetings of the Board of Directors shall be held at the head office of the Company; provided, however, that when necessary, a meeting of the Board of Directors may be held at another location or at multiple locations by a method such as teleconference.

Article 5. (Person Authorized to Convene Meetings and Chairman of Meetings)

1. Unless otherwise provided for in laws and regulations, each meeting of the Board of Directors will be convened and chaired by a director who does not concurrently serve as an executive officer as defined

in the Companies Act, executive director, executive officer as defined in our internal regulations or employee of the Company or a subsidiary of the Company ("Non-Executive Director") as previously appointed by the Board of Directors.

- 2. In the case where the director appointed pursuant to the preceding paragraph is unable to so act, one of the other Non-Executive Director(s) in the order previously determined by the Board of Directors shall take such person's place.
- 3. The Board of Directors may, by its resolution, appoint a Non-Executive Director as a Deputy Chairman to assist the Chairman.
- 4. Any Director who is not a director provided for under the provisions of paragraph 1 or paragraph 2 or any executive officer as defined in the Companies Act may demand the convocation of a meeting of the Board of Directors in accordance with the provisions of laws and regulations.
- 5. Any person appointed by the Nominating Committee, the Compensation Committee, or the Audit Committee from among their members may convene a meeting of the Board of Directors in accordance with the provisions of laws and regulations.

Article 6. (Convocation and Reduction of Convocation Period)

Notices to convene a meeting of the Board of Directors shall be issued to each director not less than three (3) days prior to the date of that meeting; provided, however, that in case of emergency, such period may be shortened.

Article 7. (Omission of Convocation Notice)

A meeting of the Board of Directors may be held without taking the procedures for convocation provided for in the preceding Article with the consent of all of the directors.

CHAPTER IV

QUORUM AND METHOD OF ADOPTING RESOLUTIONS

Article 8. (*Quorum and Method of Adopting Resolutions*)

- 1. Resolutions of meetings of the Board of Directors shall be adopted by an affirmative vote of a majority of the directors present at the relevant meeting who shall constitute a majority in number of all the directors entitled to take part in the vote.
- 2. Notwithstanding the provisions of the preceding paragraph, in the case where director(s) submit a proposal with respect to a matter which is the purpose of the resolution of the Board of Directors, if all directors who are entitled to vote agree in writing or by means of electromagnetic file to such proposal, it shall be deemed that the resolution to approve such proposal at a meeting of the Board of Directors has been made.

Article 9. (Person Who Has Special Interests)

Any person who has special interests with respect to a matter to be resolved at a meeting of the Board of Directors may not participate in voting for resolution thereof.

CHAPTER V

MATTERS TO BE RESOLVED

Article 10. (Matters to be Resolved)

- 1. The following matters shall be resolved at a meeting of the Board of Directors.
 - (1) Important matters concerning the management policy of the Company and its subsidiaries and other entities administered by the Company (collectively, the "Mizuho Group")
 - (i) Basic matters concerning the management of the Mizuho Group
 - Basic matters concerning annual business plans and mid- and long-term business plans of the Mizuho Group;
 - (iii) Basic matters concerning the capital policy of the Mizuho Group (together with the preceding two items, these form the "basic management policy" under Article 416, Paragraph 1, Item 1 (a) of the Companies Act);
 - (iv) "System to ensure the properness of operations" of the Mizuho Group (the "Internal Control System");
 - (v) Matters concerning changes of particularly important companies of the Mizuho Group; and
 - (vi) Basic matters concerning risk governance, risk management, compliance, and internal auditing of the Mizuho Group.
 - (2) Important matters concerning the Company
 - (i) Determination of convocation of general meetings of shareholders and agenda thereof;
 - (ii) Determination of person authorized to convene general meetings of shareholders and the chairman thereof (including the order in which substitutes are to be determined);
 - (iii) Appointment and removal of directors with special titles;
 - (iv) Appointment and dismissal of executive officers as defined in the Companies Act;
 - (v) Appointment and removal of representative executive officers as defined in the Companies Act, and executive officers as defined in the Companies Act with special titles;
 - (vi) Matters concerning the interrelationship between executive officers as defined in the Companies Act, including the commission to executive officers as defined in the Companies Act, and hierarchy of commands of executive officers as defined in the Companies Act;
 - (vii) Appointment of, removal of, and commission to executive officers as defined in our internal regulations with special titles;
 - (viii) Approval of competitive transactions and conflicting interest transactions by directors and executive officers as defined in the Companies Act;
 - (ix) Determination of person authorized to convene meetings of the Board of Directors and the Chairman thereof (including the order in which substitutes are to be determined);
 - Determination of director to receive demands for convocation of meetings of the Board of Directors from executive officers as defined in the Companies Act;
 - (xi) Appointment and removal of members who constitute the Nominating Committee, the Compensation Committee, and the Audit Committee;
 - (xii) Appointment and removal of the Chairman of each of the Nominating Committee, the Compensation Committee, and the Audit Committee;

- (xiii) Determination of a person to represent the Company in any action between the Company and a member of the Audit Committee;
- (xiv) Matters concerning business transfers, etc. (including transfers of shares or equity of subsidiaries), mergers, absorption-type company splits, incorporation-type company splits, share exchanges, and share transfers of the Company which require the approval of a general meeting of shareholders;
- (xv) Establishment, modification, and abolition of important organizations;
- (xvi) Approval of financial statements, business reports and supplementary schedules, temporary financial statements, and consolidated financial statements;
- (xvii) Distribution of surplus and other matters the Board of Directors is authorized to determine pursuant to the provisions of the Articles of Incorporation;
- (xviii) Determination of approval of transfers of stock acquisition rights with restriction on transfers; and
- (xix) Determination of filing for bankruptcy in the recovery plan (under the Deposit Insurance Act)
- (xx) Determination of the contents of "Indemnification agreement for directors and officers" or "Directors and Officers Liability Insurance"
- (xxi) Establishment of, revisions to, and abolition of particularly important internal regulations.
- (3) Important matters concerning the management of subsidiaries, etc.
 - (i) Matters concerning transfer of particularly important subsidiaries and other entities administered by the Company
 - Basic matters concerning risk governance, risk management, compliance, and internal auditing of the core group companies (meaning the "core group companies" as provided in the Group Management Administration Regulations)
 - (iii) Appointment of, removal of, and commission to executive officers as defined in our internal regulations with special titles of management category A1 companies (companies categorized into "management category A1" under the Group Management Administration Regulations)
- (4) Other matters provided for in laws and regulations or the Articles of Incorporation, or resolved at a General Meeting of Shareholders
- (5) Any other matter that a Director believes should be proposed at a meeting of the Board of Directors
- 2. The Supplementary Provisions of the Regulations of the Board of Directors shall apply as the operating standards with respect to the matters to be resolved in the preceding paragraph.

CHAPTER VI

REPORTS, ETC. TO THE BOARD OF DIRECTORS

Article 11. (Business Execution Reports)

1. Executive officer(s) as defined in the Companies Act shall report to the Board of Directors at least once every three (3) months on the status of the execution of his or her duties.

- 2. Each person appointed by the Nominating Committee, the Compensation Committee, or the Audit Committee from among their members shall report without delay to the Board of Directors on the status of the execution of the duties of that committee.
- 3. The Supplementary Provisions of the Regulations of the Board of Directors shall apply as the operating standards with respect to the matters to be reported to the Board of Directors.

Article 12. (Other Reports, etc.)

- 1. The Board of Directors may, when necessary, have executive officers as defined in the Companies Act, executive officers as defined in our internal regulations, and employees of the Company, and directors, executive officers as defined in our internal regulations, and employees of subsidiaries, etc., of the Company, and outside experts, etc., attend meetings of the Board of Directors and seek their reports and opinions.
- 2. If an executive officer as defined in the Companies Act, executive officer as defined in our internal regulations or employee of the Company, or a director, executive officer as defined in our internal regulations or employee of subsidiaries, etc. of the Company receives a request from the Board of Directors, that person shall attend a meeting of the Board of Directors and explain matters requested by the Board of Directors.

CHAPTER VII

EXECUTIVE OFFICERS AS DEFINED IN THE COMPANIES ACT WITH SPECIAL TITLES AND EXECUTIVE OFFICERS AS DEFINED IN OUR INTERNAL REGULATIONS WITH SPECIAL TITLES

Article 13. (*Executive Officers as Defined in the Companies Act with Special Titles*)

- 1. The Board of Directors shall, by its resolution, appoint a President & CEO from among the executive officers as defined in the Companies Act.
- 2. The Board of Directors may, by its resolution, appoint one or more Deputy President & Executive Officer, Senior Managing Executive Officer, and Managing Executive Officer from among the executive officers as defined in the Companies Act.

Article 14. (Executive Officers as Defined in our Internal Regulations with Special Titles)

The Board of Directors may, by its resolution, appoint one or more Deputy Chairman & Executive Officer, Deputy President & Executive Officer, Senior Managing Executive Officer, and Managing Executive Officer from among the executive officers as defined in our internal regulations.

CHAPTER VIII

PRESIDENT & CEO

Article 15. (Duties of the President & CEO)

The President & CEO shall oversee the business of the Company as the chief executive officer of the Mizuho Group (Group CEO).

Article 16. (Delegation to the President & CEO)

The determination of businesses other than the matters provided for in Article 10 of these Regulations shall be delegated to the President & CEO.

CHAPTER IX

DIRECTORS WITH SPECIAL TITLES

Article 17. (Directors with Special Titles)

The Board of Directors may, by its resolution, appoint a Chairman, Deputy Chairman, and other directors with special titles from among the Non-Executive Directors.

CHAPTER X

MINUTES

Article 18. (Minutes)

The minutes of meetings of the Board of Directors shall be prepared in writing or by electromagnetic file as provided for in laws and regulations, and the Directors present thereat shall affix their names and seals thereon or electronic signatures thereto.

CHAPTER XI

OTHER MATTERS

Article 19. (Amendment and Abolition)

These Regulations and the Supplementary Provisions of the Regulations of the Board of Directors may be amended or abolished by a resolution of the Board of Directors.

Article 20. (Division in Charge)

The division in charge for administering these Regulations is the Corporate Secretariat.

[Translation]

[Supplementary Provisions of the Regulations of the Board of Directors]

MATTERS TO BE RESOLVED BY THE BOARD OF DIRECTORS

	Matters to be Resolved	Operating Standards
1.	Important matters concerning the management	policy of the Mizuho Group
	 Basic matters concerning the management of the Mizuho Group 	• Among the matters forming the "basic management policy," matters that constitute overriding concerns of matters displayed in the following paragraphs
		(a) Corporate Identity
		(b) Corporate Governance Guidelines
		(c) Other basic policies pertaining to matters such as business models and business portfolio strategies
	(2) Basic matters concerning annual business plans and mid- and long-term business plans of the Mizuho Group	• Fundamental perspectives regarding mid-term business plans and annual business plans (being matters that constitute the fundamental outline of basic policies and similar matters)
		 (a) Basic policies and priority strategies of the Mizuho Group
		(b) Basic policies of in-house companies, units and groups
		(c) Key financial targets of the Mizuho Group
		(d) Profit plans of the Mizuho Group (net business profits, consolidated net income)
		(e) Profit plans of in-house companies (net business profits, net income, expense ratio, ROE)
		 (f) Management resource plans of the Mizuho Group (expenses, investments, new risk based capital, risk capital, human resources)
		(g) Management resource plans of in-house companies (new risk based capital)
		For reference, "basic matters" do not include the following:
		 Specific priority strategies and measures of in-house companies, units and groups, ones planned under basic policies of the Mizuho Group
		 Management resource plans of in-house companies, units and groups, excluding new risk based capital
		 Operation policies, priority strategies, profit plans and management resource plans of the core group companies

	Matters to be Resolved			Operating Standards
(3)	Basic matters concerning the capital policy of the Mizuho Group	•		amental perspectives regarding overall al policy
		(a)	Basic	e policy on capital policy
		(b)	Polic	y on shareholder-return
(4)	"System to ensure the properness of operations" of the Mizuho Group (the "Internal Control System")	•	Item: Artic	ers prescribed in Article 416, Paragraph 1, s 1 (b) and (e) of the Companies Act, and le 112 of the Ordinance for the Enforcement e Companies Act
		(a)	neces by ex Com regul other of op	rmination of development of systems ssary to ensure that the execution of duties secutive officers as defined in the panies Act, complies with laws and ations and the Articles of Incorporation, and systems necessary to ensure the properness perations of the corporate group consisting of Company and subsidiaries
				Systems for the safekeeping and management of information on the execution of duties by executive officers as defined in the Companies Act of the Company
				Regulations and other systems for managing the risk of loss of the Company
				Systems to ensure the efficient execution of duties by executive officers as defined in the Companies Act of the Company
				Systems to ensure that the duties of employees of the Company are executed in compliance with laws, regulations and the Articles of Incorporation
				Systems listed below and other systems to ensure the propriety of business operations within the corporate group consisting of the Company and subsidiaries
				i. Systems concerning reports to the Company on matters regarding the execution of duties by directors and other persons equivalent thereto (in iii. and iv., "Directors, Etc.") of the Company's subsidiaries
				Regulations and other systems concerning management of the risk of loss of the Company's subsidiaries
				iii. Systems to ensure the efficient execution of duties by Directors, Etc. of the Company's subsidiaries

- iv. Systems to ensure that the duties of Directors, Etc. and employees of the Company's subsidiaries are executed in compliance with laws and regulations and the Articles of Incorporation
- (b) Determination of matters necessary to execute the duties of the Audit Committee
 - A. Matters concerning directors and employees posted as assistants to the Company's Audit Committee
 - B. Matters concerning measures for ensuring that directors and employees described in A. above remain independent from the Company's executive officers as defined in the Companies Act
 - C. Matters concerning measures for ensuring effective instructions to the directors and employees described in A. above by the Company's Audit Committee
 - D. Systems listed below and other systems concerning reports to the Company's Audit Committee
 - i. Systems for the Company's directors (excluding those that are members of the Audit Committee), executive officers as defined in the Companies Act and employees to report to the Company's Audit Committee
 - Systems for directors, corporate auditors, other persons equivalent to either, and employees of the Company's subsidiaries, or anyone that has received a report from such persons, to report to the Company's Audit Committee
 - E. Systems to ensure that persons in D. above that submitted a report do not receive disadvantageous treatment for submitting such report
 - F. Matters concerning policies relating to procedures for the advance payment or reimbursement of expenses arising from the execution of duties of the Company's Audit Committee members (limited to expenses relating to the execution of duties of the Audit Committee) and other handling of expenses or debt arising from the execution of such duties

		Matters to be Resolved		Operating Standards
				G. Other systems to ensure the effectiveness of audits by the Company's Audit Committee
	(5)	Matters concerning changes of particularly important companies in the Mizuho Group	•	Any purchase, sale, establishment, integration, dissolution, split, merger, change in strategic position, etc. that has a material influence on the "basic management policy"
	(6)	Basic matters concerning risk governance, risk management, compliance, and internal auditing of the Mizuho Group	(a)	Basic matters concerning risk appetite frameworks
			(b)	Risk appetite statement
			(c)	Basic matters concerning management of risk data
			(d)	Basic matters concerning recovery plans (RCP) and resolution plans (RSP in the U.S.) relating to U.S. operations
			(e)	Compliance Manual
			(f)	Compliance programs
			(g)	Implementation of specific plans concerning the management of customer protection, etc.
			(h)	Basic internal audit plans
			(i)	Other important matters pertaining to Internal Control System
2.	Imp	portant matters concerning the Company		
	(1)	Determination of convocation of general meetings of shareholders and agenda thereof	(a)	Determination of convocation of general meetings of shareholders
			(b)	Determination of agenda for general meetings of shareholders (excluding any proposal concerning the appointment and dismissal of directors or accounting auditors and any proposal concerning non-reappointment of accounting auditors)
	(2)	Determination of person authorized to convene general meetings of shareholders and the Chairman thereof (including the order in which substitutes are to be determined)		ppolitical of accounting additions)
	(3)	Appointment and removal of directors with special titles		
	(4)	Appointment and dismissal of executive		

- (4) Appointment and dismissal of executive officers as defined in the Companies Act
- (5) Appointment and removal of representative executive officers as defined in the Companies Act and executive officers as defined in the Companies Act with special titles

Matters to be Resolved		Operating Standards		
	fatters concerning the interrelationship	•	The following commissions are excluded	
C ex	between Executive officers as defined in the Companies Act, including the commission to executive officers as defined in the Companies Act, and hierarchy of commands of executive officers as defined in the Companies Act	_	Commissions for positions in Divisions, Offices, temporary organizations, and other positions equivalent thereto	
		_	Commissions due to reorganization or similar matters and not accompanied by substantial changes	
		_	Temporary commissions accompanying the resignation or similar matters of executive officers as defined in the Companies Act and delay in approval (however, this is limited to cases where the term of commission is three month or less)	
	Appointment of, removal of, and commission to executive officers as defined in our internal regulations with special titles	•	The following commissions are excluded	
•••		_	Commissions for positions in Divisions, Offices, temporary organizations, and other positions equivalent thereto	
		_	Commissions due to reorganization or similar matters and not accompanied by substantial changes	
		-	Temporary commissions accompanying the resignation or similar matters of executive officers as defined in our internal regulations with special titles and delay in approval (however, this is limited to cases where the term of commission is three month or less)	
СС	Approval of competitive transactions and onflicting interest transactions by directors			

- (8) Approval of competitive transactions and conflicting interest transactions by directors and executive officers as defined in the Companies Act
- (9) Determination of person authorized to convene meetings of the Board of Directors and the Chairman thereof (including the order in which substitutes are to be determined)
- (10) Determination of director to receive demands for convocation of meetings of the Board of Directors from executive officers as defined in the Companies Act
- (11) Appointment and removal of members who constitute the Nominating Committee, the Compensation Committee, and the Audit Committee
- (12) Appointment and removal of the Chairman of each of the Nominating Committee, the Compensation Committee, and the Audit Committee

- (13) Determination of a person to represent the Company in any action between the Company and a member of the Audit Committee
- (14) Matters concerning business transfers, etc. (including transfers of shares or equity of subsidiaries), mergers, absorption-type company splits, incorporation-type company splits, share exchanges, and share transfers of the Company which require the approval of a general meeting of shareholders
- (15) Establishment, modification, and abolition of important organizations
- (16) Approval of financial statements, business reports and supplementary schedules, temporary financial statements, and consolidated financial statements
- (17) Distribution of surplus and other matters the Board of Directors is authorized to determine pursuant to the provisions of the Articles of Incorporation
- (18) Determination of approval of transfers of stock acquisition rights with restriction on transfers
- (19) Determination of filing for bankruptcy in the RCP (under the Deposit Insurance Act)
- (20) Determination of the contents of "Indemnification agreement for directors and officers" or "Directors and Officers Liability Insurance"
- (21) Establishment of, revisions to, and abolition of particularly important internal regulations

- (a) Establishment, modification, and abolition of in-house companies, units, groups
- (b) Modification and abolition of Corporate Secretariat and Audit & Supervisory Committee Office

A Directors and Officers liability insurance contract shall cover the cases where a new contract is concluded or a contract is renewed as a policyholder.

- Mizuho Code of Conduct
- Human Rights Policy
- Environmental Policy
- Behavioral Guidelines for a Sound Risk Culture
- Code of Ethics for Financial Professionals
- Tax Policy
- Regulations of the Board of Directors
- Supplementary Provisions of the Regulations of the Board of Directors
- Regulations of the Nominating Committee

Matters to be Resolved		Operating Standards
	_	Regulations of the Compensation Committee
	_	Regulations of the Audit Committee
	_	Regulations of the Risk Committee
	-	Regulations of the Human Resources Review Meeting
	-	Regulations of the Executive Management Committee
	_	Regulations of the Business Policy Committees
	_	Regulations of the Company Strategy Conferences
	_	Regulations of the Internal Audit Committee
	-	Regulations of the Executive Officer Disciplinary Measures Committee
	-	Regulations of the Computer System Failure Response Verification Committee.
	_	Organization Regulations
	_	Authorization Regulations
	_	Group Management Administration Regulations
	-	Supplementary Provisions of the Group Management Administration Regulations
	_	Regulation for Operation of "In-House Company System"
	-	Basic Policy for Business Continuity Management
	-	Regulations for the Management of Recovery Plan
	-	Regulation for Management of Settlement of Account
	_	Regulations for Management of Tax Operations
	_	Accounting Policy
	_	Accounting Regulations
	-	Regulations Regarding the Scope Qualifications of Subsidiaries and Affiliates in Consolidated Financial Statements
	-	Basic Policy on Disclosure Controls and Procedures
	_	Disclosure Policy
	-	Basic Policy on Sustainability Initiatives

Operating Standards

Matters to be Resolved

 Basic Policy on Management of Finance Facilitation Basic Policy Concerning Operation of Risk Appetite Frameworks Stress Testing Management Regulations Basic Policy for Risk Data Management Basic Policy for Comprehensive Risk Management Basic Policy for Comprehensive Risk Management Regulations for Risk Capital Allocation & Management Basic Policy for Credit Risk Management Credit Codes Credit Limit Management Regulations Basic Policy for Market Risk Management Basic Policy for Information Risk Management Basic Policy for Operational Risk Management Basic Policy for Operational Risk Management Basic Policy for Operational Risk Management Basic Policy for Operations Risk Management Basic Policy for Operations Risk Management Basic Policy for Tagal Risk Management Basic Policy for Regulatory Change Risk Management Basic Policy Regarding Customer Information Privacy Policy Regarding Shareholder Information Privacy Policy Regarding Shareholder Information Privacy Policy Regarding Applicant Information Privacy Policy Regarding Applicant Information Privacy Policy Regarding Applicant Information 	Matters to be Resolved		Operating Standards
Appetite Frameworks Stress Testing Management Regulations Basic Policy for Risk Data Management Basic Policy for Comprehensive Risk Management Regulations for Risk Capital Allocation & Management Basic Policy for Credit Risk Management Credit Codes Credit Limit Management Regulations Basic Policy for Legal Risk Management Basic Policy for Operational Risk Management Basic Policy for Information Technology Risk Management Basic Policy for Legal Risk Management Basic Policy for Legal Risk Management Basic Policy for Tangible Asset Risk Management Basic Policy for Regulational Risk Management Basic Policy for Regulational Risk Management Basic Policy for Regulation Risk Management Basic Policy for Legal Risk Management Basic Policy for Regulatory Change Risk Management Basic Policy of Compliance Basic Policy of Compliance Basic Policy for Regulational Risk Management Basic Policy for Regulatory Change Risk Management Basic Policy for Regulational Risk Management Basic Policy Regarding Lindown Concerning Information Management Information Security Policy Privacy Policy Regarding Shareholder Information Privacy Policy Regarding Employee Information Privacy Policy Regarding Applicant Information Privacy Policy Regarding Applicant Information Privacy Policy Regarding Applicant Information Privacy Policy Regarding Portection of		_	
 Basic Policy for Risk Data Management Basic Policy for Comprehensive Risk Management Regulations for Risk Capital Allocation & Management Basic Policy for Credit Risk Management Credit Codes Credit Limit Management Regulations Basic Policy for Market Risk Management Basic Policy for Operational Risk Management Basic Policy for Operational Risk Management Basic Policy for Operational Risk Management Basic Policy for Iquidity Risk Management Basic Policy for Information Technology Risk Management Basic Policy for Legal Risk Management Basic Policy for Legal Risk Management Basic Policy for Tangible Asset Risk Management Basic Policy for Regulatory Change Risk Management Basic Policy for Regulatory Change Risk Management Basic Policy for Group Business Management Basic Policy of Compliance Basic Approach for Group Business Management Concerning Information Management Information Security Policy Privacy Policy Regarding Customer Information Privacy Policy Regarding Shareholder Information Privacy Policy Regarding Shareholder Information Privacy Policy Regarding Applicant Information Privacy Policy Regarding Applicant Information 		_	
 Basic Policy for Comprehensive Risk Management Regulations for Risk Capital Allocation & Management Basic Policy for Credit Risk Management Credit Codes Credit Limit Management Regulations Basic Policy for Liquidity Risk Management Basic Policy for Liquidity Risk Management Basic Policy for Operational Risk Management Basic Policy for Operations Risk Management Basic Policy for Operations Risk Management Basic Policy for Information Technology Risk Management Basic Policy for Operations Risk Management Basic Policy for Operations Risk Management Basic Policy for Jugal Risk Management Basic Policy for Tangible Asset Risk Management Basic Policy for Regulatory Change Risk Management Basic Policy for Regulatory Change Risk Management Basic Policy of Compliance Basic Policy of Compliance Basic Approach for Group Business Management Information Security Policy Privacy Policy Regarding Customer Information Privacy Policy Regarding Employee Information Privacy Policy Regarding Employee Information Privacy Policy Regarding Applicant Information Privacy Policy for Management of Protection of 		_	Stress Testing Management Regulations
Management-Regulations for Risk Capital Allocation & Management-Basic Policy for Credit Risk Management-Credit Codes-Credit Limit Management Regulations-Basic Policy for Market Risk Management-Basic Policy for Liquidity Risk Management-Basic Policy for Information Technology Risk Management-Basic Policy for Operational Risk Management-Basic Policy for Operations Risk Management-Basic Policy for Operations Risk Management-Basic Policy for Operations Risk Management-Basic Policy for Information Technology Risk Management-Basic Policy for Information Resources Risk Management-Basic Policy for Cagal Risk Management-Basic Policy for Tangible Asset Risk Management-Basic Policy for Regulatory Change Risk Management-Basic Policy for Regulatory Change Risk Management-Basic Policy for Reputational Risk Management-Basic Policy for Compliance-Basic Approach for Group Business Management Concerning Information Management-Information Security Policy-Privacy Policy Regarding Customer Information-Privacy Policy Regarding Shareholder Information-Privacy Policy Regarding Employee Information-Privacy Policy Regarding Applicant Information-Privacy Policy Regarding Applicant Information		-	Basic Policy for Risk Data Management
Management-Basic Policy for Credit Risk Management-Credit Codes-Credit Limit Management Regulations-Basic Policy for Market Risk Management-Basic Policy for Liquidity Risk Management-Basic Policy for Operational Risk Management-Basic Policy for Operational Risk Management-Basic Policy for Operational Risk Management-Basic Policy for Operations Risk Management-Basic Policy for Operations Risk Management-Basic Policy for Coperations Risk Management-Basic Policy for Legal Risk Management-Basic Policy for Tangible Asset Risk Management-Basic Policy for Regulatory Change Risk Management-Basic Policy for Roup Business Management Concerning Information Management-Information Security Policy-Privacy Policy Regarding Customer Information-Privacy Policy Regarding Shareholder Information-Privacy Policy Regarding Employee Information-Privacy Policy Regarding Applicant Information-Privacy Policy Regarding Applicant Information		-	
 Credit Codes Credit Limit Management Regulations Basic Policy for Market Risk Management Basic Policy for Liquidity Risk Management Basic Policy for Operational Risk Management Basic Policy for Information Technology Risk Management Basic Policy for Operations Risk Management Basic Policy for Operations Risk Management Basic Policy for Legal Risk Management Basic Policy for Furgan Risk Management Basic Policy for Regulatory Change Risk Management Basic Policy for Regulatory Change Risk Management Basic Policy for Reputational Risk Management Basic Policy of Compliance Basic Approach for Group Business Management Information Security Policy Privacy Policy Regarding Customer Information Privacy Policy Regarding Shareholder Information Privacy Policy Regarding Shareholder Privacy Policy Regarding Applicant Information Privacy Policy Regarding Applicant Information 		-	
 Credit Limit Management Regulations Basic Policy for Market Risk Management Basic Policy for Liquidity Risk Management Basic Policy for Operational Risk Management Basic Policy for Information Technology Risk Management Basic Policy for Operations Risk Management Basic Policy for Legal Risk Management Basic Policy for Legal Risk Management Basic Policy for Human Resources Risk Management Basic Policy for Furgulatory Change Risk Management Basic Policy for Regulatory Change Risk Management Basic Policy for Regulatory Change Risk Management Basic Policy for Regulatory Change Risk Management Basic Policy of Compliance Basic Approach for Group Business Management Concerning Information Management Information Security Policy Privacy Policy Regarding Customer Information Privacy Policy Regarding Shareholder Information Privacy Policy Regarding Shareholder Information Privacy Policy Regarding Employee Information Privacy Policy Regarding Applicant Information Privacy Policy Regarding Applicant Information Privacy Policy Regarding Applicant Information 		_	Basic Policy for Credit Risk Management
 Basic Policy for Market Risk Management Basic Policy for Liquidity Risk Management Basic Policy for Operational Risk Management Basic Policy for Information Technology Risk Management Basic Policy for Operations Risk Management Basic Policy for Operations Risk Management Basic Policy for Legal Risk Management Basic Policy for Human Resources Risk Management Basic Policy for Tangible Asset Risk Management Basic Policy for Regulatory Change Risk Management Basic Policy for Regulatory Change Risk Management Basic Policy for Reputational Risk Management Basic Policy for Reputational Risk Management Basic Policy of Compliance Basic Approach for Group Business Management Concerning Information Management Information Security Policy Privacy Policy Regarding Customer Information Privacy Policy Regarding Employee Information Privacy Policy Regarding Employee Information Privacy Policy Regarding Applicant Information Privacy Policy for Management of Protection of 		-	Credit Codes
 Basic Policy for Liquidity Risk Management Basic Policy for Operational Risk Management Basic Policy for Information Technology Risk Management Basic Policy for Operations Risk Management Basic Policy for Legal Risk Management Basic Policy for Legal Risk Management Basic Policy for Human Resources Risk Management Basic Policy for Tangible Asset Risk Management Basic Policy for Regulatory Change Risk Management Basic Policy for Regulatory Change Risk Management Basic Policy for Reputational Risk Management Basic Policy of Compliance Basic Approach for Group Business Management Concerning Information Management Information Security Policy Privacy Policy Regarding Customer Information Privacy Policy Regarding Employee Information Privacy Policy Regarding Employee Information Privacy Policy Regarding Applicant Information 		-	Credit Limit Management Regulations
 Basic Policy for Operational Risk Management Basic Policy for Information Technology Risk Management Basic Policy for Operations Risk Management Basic Policy for Operations Risk Management Basic Policy for Legal Risk Management Basic Policy for Human Resources Risk Management Basic Policy for Tangible Asset Risk Management Basic Policy for Regulatory Change Risk Management Basic Policy for Regulatory Change Risk Management Basic Policy for Reputational Risk Management Basic Policy of Compliance Basic Approach for Group Business Management Information Security Policy Privacy Policy Regarding Customer Information Privacy Policy Regarding Employee Information Privacy Policy Regarding Employee Information Privacy Policy Regarding Applicant Information Privacy Policy Regarding Applicant Information 		_	Basic Policy for Market Risk Management
 Basic Policy for Information Technology Risk Management Basic Policy for Operations Risk Management Basic Policy for Legal Risk Management Basic Policy for Legal Risk Management Basic Policy for Human Resources Risk Management Basic Policy for Tangible Asset Risk Management Basic Policy for Regulatory Change Risk Management Basic Policy for Regulatory Change Risk Management Basic Policy for Reputational Risk Management Basic Policy of Compliance Basic Approach for Group Business Management Concerning Information Management Information Security Policy Privacy Policy Regarding Customer Information Privacy Policy Regarding Shareholder Information Privacy Policy Regarding Employee Information Privacy Policy Regarding Applicant Information Privacy Policy Regarding Applicant Information 		-	Basic Policy for Liquidity Risk Management
Management-Basic Policy for Operations Risk Management-Basic Policy for Legal Risk Management-Basic Policy for Human Resources Risk Management-Basic Policy for Tangible Asset Risk Management-Basic Policy for Regulatory Change Risk Management-Basic Policy for Regulatory Change Risk Management-Basic Policy for Reputational Risk Management-Basic Policy of Compliance-Basic Approach for Group Business Management-Information Security Policy-Privacy Policy Regarding Customer Information-Privacy Policy Regarding Shareholder Information-Privacy Policy Regarding Employee Information-Privacy Policy Regarding Applicant Information-Privacy Policy Regarding Applicant Information-Privacy Policy for Management of Protection of		_	Basic Policy for Operational Risk Management
 Basic Policy for Legal Risk Management Basic Policy for Human Resources Risk Management Basic Policy for Tangible Asset Risk Management Basic Policy for Regulatory Change Risk Management Basic Policy for Regulatory Change Risk Management Basic Policy for Reputational Risk Management Basic Policy of Compliance Basic Approach for Group Business Management Concerning Information Management Information Security Policy Privacy Policy Regarding Customer Information Privacy Policy Regarding Shareholder Information Privacy Policy Regarding Employee Information Privacy Policy Regarding Applicant Information Privacy Policy Regarding Applicant Information Privacy Policy Regarding Applicant Information 		-	
 Basic Policy for Human Resources Risk Management Basic Policy for Tangible Asset Risk Management Basic Policy for Regulatory Change Risk Management Basic Policy for Reputational Risk Management Basic Policy of Compliance Basic Approach for Group Business Management Concerning Information Management Information Security Policy Privacy Policy Regarding Customer Information Privacy Policy Regarding Shareholder Information Privacy Policy Regarding Employee Information Privacy Policy Regarding Applicant Information Privacy Policy Regarding Applicant Information Privacy Policy Regarding Applicant Information 		_	Basic Policy for Operations Risk Management
Management-Basic Policy for Tangible Asset Risk Management-Basic Policy for Regulatory Change Risk Management-Basic Policy for Reputational Risk Management-Basic Policy of Compliance-Basic Approach for Group Business Management-Information Security Policy-Information Security Policy-Privacy Policy Regarding Customer Information-Privacy Policy Regarding Shareholder Information-Privacy Policy Regarding Employee Information-Privacy Policy Regarding Applicant Information-Privacy Policy Regarding Applicant Information-Basic Policy for Management of Protection of		-	Basic Policy for Legal Risk Management
Management-Basic Policy for Regulatory Change Risk Management-Basic Policy for Reputational Risk Management-Basic Policy of Compliance-Basic Approach for Group Business Management Concerning Information Management-Information Security Policy-Privacy Policy Regarding Customer Information-Privacy Policy Regarding Shareholder Information-Privacy Policy Regarding Employee Information-Privacy Policy Regarding Applicant Information-Privacy Policy Regarding Applicant Information-Basic Policy for Management of Protection of		-	•
Management - Basic Policy for Reputational Risk Management - Basic Policy of Compliance - Basic Approach for Group Business Management Concerning Information Management - Information Security Policy - Privacy Policy Regarding Customer Information - Privacy Policy Regarding Shareholder Information - Privacy Policy Regarding Employee Information - Privacy Policy Regarding Applicant Information - Basic Policy for Management of Protection of		-	
 Basic Policy of Compliance Basic Approach for Group Business Management Concerning Information Management Information Security Policy Privacy Policy Regarding Customer Information Privacy Policy Regarding Shareholder Information Privacy Policy Regarding Employee Information Privacy Policy Regarding Applicant Information Privacy Policy Regarding Applicant Information Basic Policy for Management of Protection of 		_	
 Basic Approach for Group Business Management Concerning Information Management Information Security Policy Privacy Policy Regarding Customer Information Privacy Policy Regarding Shareholder Information Privacy Policy Regarding Employee Information Privacy Policy Regarding Applicant Information Basic Policy for Management of Protection of 		_	Basic Policy for Reputational Risk Management
Concerning Information Management - Information Security Policy - Privacy Policy Regarding Customer Information - Privacy Policy Regarding Shareholder Information - Privacy Policy Regarding Employee Information - Privacy Policy Regarding Applicant Information - Basic Policy for Management of Protection of		_	Basic Policy of Compliance
 Privacy Policy Regarding Customer Information Privacy Policy Regarding Shareholder Information Privacy Policy Regarding Employee Information Privacy Policy Regarding Applicant Information Basic Policy for Management of Protection of 		-	
 Privacy Policy Regarding Shareholder Information Privacy Policy Regarding Employee Information Privacy Policy Regarding Applicant Information Basic Policy for Management of Protection of 		-	Information Security Policy
Information-Privacy Policy Regarding Employee Information-Privacy Policy Regarding Applicant Information-Basic Policy for Management of Protection of		-	Privacy Policy Regarding Customer Information
 Privacy Policy Regarding Applicant Information Basic Policy for Management of Protection of 		_	
 Basic Policy for Management of Protection of 		-	Privacy Policy Regarding Employee Information
		-	Privacy Policy Regarding Applicant Information
		_	

Matters to be Resolved	Operating Standards
	 Regulations for Handling Incidents
	– Basic Policy on Internal Audit
	– Internal Audit Regulations
	 Regulations for Executive Officers as Defined in the Companies Act
	 Regulations on Retirement Benefit for Directors, etc.
	- Regulations on Housing for Directors, etc.
	 Regulations on Company Funeral for Directors, etc
	 Regulations on Financial Transactions by Directors, etc.
	 Regulations Regarding Disciplinary Measures for Executive Officers
	These regulations may be amended by a resolution of the Board of Directors. However, amendments that do not substantially change the contents of these regulations, such as amendments due to organizational changes, etc., may be approved by the President & CEO.

3. Important matters concerning the Management of Subsidiaries, Etc.

- Matters concerning transfer of particularly important subsidiaries and other entities administered by the Company
- Basic matters concerning risk governance, risk management, compliance, and internal auditing of the core group companies
- (3) Appointment of, removal of, and commission to executive officers as defined in our internal regulations with special titles of management category A1 companies
- Any purchase, sale, establishment, integration, dissolution, split, merger, change in strategic position, etc. that has a material influence on the "basic management policy"
- Any matter that has a material influence on the "basic management policy" or any important matter pertaining to Mizuho Group's Internal Control System
- The following commissions are excluded
- Commissions for positions in Divisions, Offices, temporary organizations, and other positions equivalent thereto
- Commissions due to reorganization or similar matters and not accompanied by substantial changes
- Temporary commissions accompanying the resignation or similar matters of executive officers as defined in our internal regulations with special titles and delay in approval (however, this is limited to cases where the term of commission is three month or less)

Matters to be Resolved

Operating Standards

- 4. Other matters provided for in laws and regulations or the Articles of Incorporation, or resolved at a general meeting of shareholders
- 5. Any other matter that a Director believes should be proposed at a meeting of the Board of Directors
 - Any matter that has a material influence on the "basic management policy" or any important matter pertaining to Mizuho Group's Internal Control System
 - Any other matter considered necessary by the Chairman of the Board of Directors, an appointed member of the Nominating Committee, Compensation Committee, or Audit Committee, or President & CEO
- Matters to be Resolved 1.(1) to (3) form the "basic management policy" under Article 416, Paragraph 1, Item 1 (a) of the Companies Act.
- "Mizuho Group" means the Company and any subsidiary, etc. administered by the Company.
- "Core group companies" mean the "core group companies" provided for in the Group Management Administration Regulations.
- "Management category A1 companies" mean companies with respect to which "management category A1" has been established under the Group Management Administration Regulations.

[Translation]

[Supplementary Provisions of the Regulations of the Board of Directors]

MATTERS TO BE REPORTED TO THE BOARD OF DIRECTORS

	Matters to be Reported		Operating Standards		
1.	Matters to be Regularly Reported				
	 Status of the execution of duties by executive officers as defined in the Companies Act (compiled report at least once every three months) 	(a)	Matters delegated to executive officers as defined in the Companies Act, in connection with transformation of the Company into what is currently called a Company with Three Committees		
		А.	Particularly important matters concerning the Mizuho Group		
			 Important changes in shareholder composition 		
			 Disposal of and acceptance of assignment of important assets that are important to group strategies 		
			 Exemption from large debts and similar matters that are important to group strategies 		
			 Large and exceptional loans and similar matters that are important to group strategies 		
			 Management support for Mizuho Group companies that is important to group strategies 		
			 Establishment, change, and abolition of important organizations in management category A1 companies 		
			 Execution of important contracts 		
			 Important applications and reports and submission of important documents to the outside 		
			 Agenda items for the General Meeting of Shareholders of management category A1 companies 		
			 Important matters concerning important system project (including system integration) management of management category A1 companies 		

•		
	B.	Particularly important matters concerning the Company
	_	The disposal of and acceptance of assignment of important assets
		* Acquisition or loss and lease of movable property and real property exceeding 0.3% of the nonconsolidated total net assets of the Company per case
		* Amortization of claims exceeding 0.3% of the nonconsolidated total net assets of the Company per case
		* Donations exceeding JPY 300,000,000 per case
		* Loan(s) exceeding 0.3% of the nonconsolidated total net assets of the Company
	_	Borrowing in a significant amount
		* Borrowing exceeding 0.3% of the nonconsolidated total net assets of the Company
	_	Appointment and dismissal of executive officers as defined in our internal regulations, and important employees (including personnel with a rank of Division General Manager or Office General Manager (Office with the same rank as a Division) or higher)
	_	Establishment, modification, and abolition of important organizations (excluding the matters to be resolved)
	_	Determination of important matters concerning the offering of company bonds
	-	Determination of corporate restructuring acts that do not require the approval of a general meeting of shareholders such as short-form mergers or simplified mergers
	_	Determination of the features of class shares whose outline has been provided for in the Articles of Incorporation
	_	Determination of the acquisition price, etc. of own shares (excluding acquisition from the market) and acquisitions from subsidiaries
	_	Determination of the acquisition date of shares subject to call and stock acquisition rights subject to call, and the shares to be acquired
	_	Cancellation of own shares and own stock acquisition rights

Operating Standards

Matters to be Reported

Matters to be Reported	Operating Standards
	 Reduction of share units
	 Share splits and allotment of shares without contribution
	 Auctions, etc. of shares of shareholders whose whereabouts are unknown
	 Determination, etc. of the terms and conditions shares for subscription and stock acquisition rights for subscription
	 Acquisition of own shares equivalent to the tota sum of any fraction
	 Consent to handling of shares in the book- entry transfer settlement system
	 Reduction in the amount of stated capital or reserves concurrently with an issuance of shares
	(b) Particularly important matters
	A. Particularly important matters concerning the Mizuho Group
	 Decisions on and approval of changes to the appointment and dismissal of and commission t executive officers as defined in our internal regulations of management category A1 companies
	B. Particularly important matters concerning the Company
	 Ex-post-facto reporting of competitive transactions and conflicting interest transactions by directors and executive officers as defined in the Companies Act
	 Approval of competitive transactions and conflicting interest transactions by executive officers as defined in our internal regulations
	 Determination of and changes to commissions and areas of responsibilities of executive officer as defined in our internal regulations
	 Order in which substitutions of the person authorized to convene and the Chairman of meetings of the Executive Management Committee are to be made
	 Order in which substitutions of the authorization of President & CEO are to be made
	 Order in which substitutions of the Chairman of the Internal Audit Committee are to be made
	 Appointment of special committee members of the Internal Audit Committee

Matters to be Reported			Operating Standards		
		_	Appointment of the Chairmen of the Business Policy Committees		
		(c)	Status of the execution of other important operations		
(2)	Important matters concerning risk governance, risk management, compliance, and internal	(a)	Status of risk appetite level of the Mizuho Group as well as in-house companies and units		
	auditing of the Mizuho Group (in principle, quarterly reports)	(b)	Status of risk management		
	quarterly reports)	(c)	Status of compliance management		
		(d)	Status of implementation of internal audits		
		(e)	Matters to be resolved by and important matters to be reported to the Internal Audit Committee		
(3)	Matters such as status of the execution of duties by the Nominating Committee, the	(a)	Status of the execution of duties by the Nominating Committee		
	Compensation Committee, and the Audit Committee (to be reported without delay)	(b)	Appointment of members of the Nominating Committee who are to report to the Board of Directors on status of the execution of duties by the Nominating Committee		
		(c)	Order in which substitutions of the Chairman of the Nominating Committee are to be made		
		(b)	Status of the execution of duties by the Compensation Committee		
		(e)	Appointment of the members of the Compensation Committee who are to report to the Board of Directors on status of the execution of duties by the Compensation Committee		
		(f)	Order in which substitutions of the Chairman of the Compensation Committee are to be made		
		(g)	Status of the execution of duties by the Audit Committee		
		(h)	Appointment of members of the Audit Committee who are to report to the Board of Directors on status of the execution of duties by the Audit Committee		
		(i)	Order in which substitutions of the Chairman of the Audit Committee are to be made		
		(j)	If a member of the Audit Committee finds that a director or executive officer as defined in the Companies Act, engages in misconduct, or is likely to engage in misconduct, or that there is any fact in violation of laws and regulations or the Articles of Incorporation or any grossly improper fact, that matter		
(4)	Status of the execution of duties by other committees (to be reported without delay)	(a)	Status of the execution of duties by the Risk Committee		

Matters to be Reported

(5) Important matters concerning Mizuho's environment-related initiatives (in principle, annually reports)

Matters to be Reported on a Case-by-case basis 2.

- (1) Particularly important matters concerning the Mizuho Group

(2) Particularly important matters concerning the Company

- **Operating Standards**
- (a) Status of Mizuho's Environmental Initiatives
- (a) Results of important external audits and inspection by authorities, etc.
- (b) Process and resolution of "emergency situations" as provided for in the Basic Policy for Business **Continuity Management**
- (c) Matters concerning financial results (financial statements, consolidated financial statements, capital ratio, etc.)
- (d) Particularly important matters concerning risk management, compliance, and internal auditing
- Occurrence of misconduct, etc. that has a material effect on management
- Occurrence of incidents that have a material effect on management
- Results of important internal audits that has a material effect on management
- Matters concerning the Audit Committee (a)
- Audit policies, audit plans, and audit methods of the Audit Committee
- Important matters among matters resolved at a meeting of the Audit Committee
- (b) Among the matters to be reported to the Board of Directors on a case-by-case basis as necessary prescribed in the particularly important internal regulations of the Company, matters that directors able to convene meetings of the Board of Directors in accordance with Article 5, Paragraph 1 or Paragraph 2 of the Regulations of the Board of Directors, or directors or executive officers as defined in the Companies Act, able to request a convocation of meetings of the Board of Directors in accordance with Paragraph 4 of the same Article believe should be reported
- (3) Any other matter that a Director believes should be reported to a meeting of the Board of Directors
- Matters to be reported to the Board of Directors do not include matters that are to be resolved at a meeting of the Board of Directors.
- "Mizuho Group" means the Company and any subsidiary, etc. administered by the Company.
- "Management category A1 companies" mean companies with respect to which "management category A1" has been established under the Group Management Administration Regulations.

424B3 1 mizuho424b3.htm 424B3

Rule 424(b)(3) File No. 333-138082

Note: This revised form of American Depositary Receipt is being filed to reflect that the ratio of Shares per American Depositary Share has changed from two shares to one fifth of one share, effective October 1, 2020.

EXHIBIT A

UPON SURRENDER OF THIS RECEIPT, AS A RESULT OF, AND TO THE EXTENT REQUIRED BY, THE OPERATION OF THE JAPANESE COMPANIES ACT OR ANY OTHER JAPANESE LAW, THE DEPOSITARY WILL EFFECT THE DELIVERY TO THE OWNER HEREOF, OF SHARES OF MIZUHO FINANCIAL GROUP, INC. REPRESENTED BY THE AMERICAN DEPOSITARY SHARES EVIDENCED HEREBY ONLY IN 100 SHARE UNITS (OR SUCH OTHER NUMBER OF SHARES AS THE ARTICLES OF INCORPORATION OF MIZUHO FINANCIAL GROUP, INC. MAY PROVIDE AS A "UNIT OF SHARES" FOR THE PURPOSE OF THE JAPANESE COMPANIES ACT, AS SUCH ARTICLES OF INCORPORATION MAY BE AMENDED FROM TIME TO TIME) OR AN INTEGRAL MULTIPLE THEREOF.

> AMERICAN DEPOSITARY SHARES (Each American Depositary Share represents One-fifth (1/5) of one deposited Share)

THE BANK OF NEW YORK MELLON AMERICAN DEPOSITARY RECEIPT FOR COMMON SHARES OF MIZUHO FINANCIAL GROUP, INC. (INCORPORATED UNDER THE LAWS OF JAPAN)

The Bank of New York Mellon, as depositary (hereinafter called the "Depositary"), hereby certifies that , or registered assigns IS THE OWNER OF

AMERICAN DEPOSITARY SHARES

representing deposited common shares (herein called "Shares") of Mizuho Financial Group, Inc., incorporated under the laws of Japan (herein called the "<u>Company</u>"). At the date hereof, each American Depositary Share represents one fifth (1/5) of one Share deposited or subject to deposit under the Deposit Agreement (as such term is hereinafter defined) with a custodian for the Depositary (herein called the "<u>Custodian</u>") that, as of the date of the Deposit Agreement, was Mizuho Bank, Ltd. located in Tokyo. The Depositary's Office and its principal executive office are located at 240 Greenwich Street, New York, NY 10286.

THE DEPOSITARY'S OFFICE ADDRESS IS 240 GREENWICH STREET, NEW YORK, NY 10286

1. THE DEPOSIT AGREEMENT.

This American Depositary Receipt is one of an issue (herein called "<u>Receipts</u>"), all issued and to be issued upon the terms and conditions set forth in the amended and restated Deposit Agreement dated as of April 2, 2018 (herein called the "Deposit Agreement") among the Company, the Depositary, and all Owners and Holders from

time to time of American Depositary Shares issued thereunder, each of whom by accepting American Depositary Shares agrees to become a party thereto and become bound by all the terms and conditions thereof. The Deposit Agreement sets forth the rights of Owners and Holders and the rights and duties of the Depositary in respect of the Shares deposited thereunder and any and all other securities, property and cash from time to time received in respect of those Shares and held thereunder (those Shares, securities, property, and cash are herein called "Deposited Securities"). Copies of the Deposit Agreement are on file at the Depositary's Office in New York City and at the office of the Custodian.

The statements made on the face and reverse of this Receipt are summaries of certain provisions of the Deposit Agreement and are qualified by and subject to the detailed provisions of the Deposit Agreement, to which reference is hereby made. Capitalized terms defined in the Deposit Agreement and not defined herein shall have the meanings set forth in the Deposit Agreement.

2. SURRENDER OF AMERICAN DEPOSITARY SHARES AND WITHDRAWAL OF SHARES.

Upon surrender at the Depositary's Office of American Depositary Shares for the purpose of withdrawal of the Deposited Securities represented thereby and payment of the fee of the Depositary for the surrender of American Depositary Shares as provided in Section 5.9 of the Deposit Agreement and payment of all taxes and governmental charges payable in connection with that surrender and withdrawal of the Deposited Securities, and subject to the terms and conditions of the Deposit Agreement, the Owner of those American Depositary Shares shall be entitled to delivery (to the extent delivery can then be lawfully and practicably made), to or as instructed by that Owner, of the amount of Deposited Securities at the time represented by those American Depositary Shares, but not any money or other property as to which a record date for distribution to Owners has passed (since money or other property of that kind will be delivered or paid on the scheduled payment date to the Owner as of that record date). The Depositary shall direct the Custodian with respect to delivery of Deposited Securities and may charge the surrendering Owner a fee and its expenses for giving that direction by cable (including SWIFT) or facsimile transmission. That delivery will be made, at the office of the Custodian, except that, at the request, risk and expense of the surrendering Owner, and for the account of that Owner, the Depositary shall direct the Custodian to forward any cash or other property comprising, and forward a certificate or certificates, if applicable, and other proper documents of title, if any, for, the Deposited Securities represented by the surrendered American Depositary Shares to the Depositary for delivery at the Depositary's Office or to another address specified in the order received from the surrendering Owner.

3. REGISTRATION OF TRANSFER OF AMERICAN DEPOSITARY SHARES; COMBINATION AND SPLIT-UP OF RECEIPTS; INTERCHANGE OF CERTIFICATED AND UNCERTIFICATED AMERICAN DEPOSITARY SHARES.

The Depositary, subject to the terms and conditions of the Deposit Agreement, shall register a transfer of American Depositary Shares on its transfer books upon (i) in the case of certificated American Depositary Shares, surrender of the Receipt evidencing those American Depositary Shares, by the Owner or by a duly authorized attorney, properly endorsed or accompanied by proper instruments of transfer or (ii) in the case of uncertificated American Depositary Shares, receipt from the Owner of a proper instruction (including, for the avoidance of doubt, instructions through DRS and Profile as provided in Section 2.10 of that Agreement), and, in either case, duly stamped as may be required by the laws of the State of New York and of the United States of America. Upon registration of a transfer, the Depositary shall deliver the transferred American Depositary Shares to or upon the order of the person entitled thereto.

The Depositary, subject to the terms and conditions of the Deposit Agreement, shall upon surrender of a Receipt or Receipts for the purpose of effecting a split-up or combination of such Receipt or Receipts, execute and deliver a new Receipt or Receipts for any authorized number of American Depositary Shares requested, evidencing the same aggregate number of American Depositary Shares as the Receipt or Receipts surrendered.

The Depositary, upon surrender of certificated American Depositary Shares for the purpose of exchanging for uncertificated American Depositary Shares, shall cancel the Receipt evidencing those certificated American

Depositary Shares and send the Owner a statement confirming that the Owner is the owner of the same number of uncertificated American Depositary Shares. The Depositary, upon receipt of a proper instruction (including, for the avoidance of doubt, instructions through DRS and Profile as provided in Section 2.10 of the Deposit Agreement) from the Owner of uncertificated American Depositary Shares for the purpose of exchanging for certificated American Depositary Shares, shall cancel those uncertificated American Depositary Shares and register and deliver to the Owner a Receipt evidencing the same number of certificated American Depositary Shares.

As a condition precedent to the delivery, registration of transfer, or surrender of any American Depositary Shares or split-up or combination of any Receipt or withdrawal of any Deposited Securities, the Depositary, the Custodian, or Registrar may require payment from the depositor of the Shares or the presenter of the Receipt or instruction for registration of transfer or surrender of American Depositary Shares not evidenced by a Receipt of a sum sufficient to reimburse it for any tax or other governmental charge and any stock transfer or registration fee with respect thereto (including any such tax or charge and fee with respect to Shares being deposited or withdrawn) and payment of any applicable fees as provided in the Deposit Agreement, may require the production of proof satisfactory to it as to the identity and genuineness of any signature and may also require compliance with any regulations the Depositary may establish consistent with the provisions of the Deposit Agreement.

The delivery of American Depositary Shares against deposit of Shares generally or against deposit of particular Shares may be suspended, or the registration of transfer of American Depositary Shares in particular instances may be refused, or the registration of transfer of outstanding American Depositary Shares generally may be suspended, during any period when the transfer books of the Depositary are closed, or if any such action is deemed necessary or advisable by the Depositary or the Company at any time or from time to time because of any requirement of law or of any government or governmental body or commission, or under any provision of the Deposit Agreement, or for any other reason. Notwithstanding anything to the contrary in the Deposit Agreement or this Receipt, the surrender of outstanding American Depositary Shares and withdrawal of Deposited Securities may not be suspended subject only to (i) temporary delays caused by closing the transfer books of the Depositary or the Company or the Foreign Registrar, if applicable, or the deposit of Shares in connection with voting at a shareholders' meeting, or the payment of dividends, (ii) the payment of fees, taxes and similar charges, and (iii) compliance with any U.S. or foreign laws or governmental regulations relating to the American Depositary Shares or to the withdrawal of the Deposited Securities. The Depositary shall not knowingly accept for deposit under the Deposit Agreement any Shares that, at the time of deposit, are Restricted Securities. Upon surrender of American Depositary Shares for the purpose of withdrawal by an Owner to the Depositary, as a result of, and to the extent required by, the operation of applicable provisions of the Japanese Companies Act or any other Japanese law, the Depositary will effect the delivery to such Owner of only that portion of Shares (and any other Deposited Securities relating to such Shares) comprising a Unit or an integral multiple thereof (the "deliverable portion"). For the purpose of the foregoing sentence, the deliverable portion shall be determined on the basis of the aggregate number of Shares represented by the entire amount of the American Depositary Shares surrendered by the same Owner at the same time. The Depositary will promptly advise such Owner as to the amount of Shares and other Deposited Securities, if any, constituting a non-deliverable portion and shall deliver to such Owner American Depositary Shares representing such non-deliverable portion. In addition, the Depositary shall notify such Owner of the additional amount of American Depositary Shares which such Owner would be required to surrender in order for the Depositary to effect delivery of all the Shares and other Deposited Securities represented by the American Depositary Shares of such Owner.

4. LIABILITY OF OWNER FOR TAXES.

If any tax or other governmental charge shall become payable by the Custodian or the Depositary with respect to or in connection with any American Depositary Shares or any Deposited Securities represented by any American Depositary Shares or in connection with a transaction to which Section 4.8 of the Deposit Agreement applies, that tax or other governmental charge shall be payable by the Owner of those American Depositary Shares to the Depositary. The Depositary may refuse to register any transfer of those American Depositary

Shares or any withdrawal of Deposited Securities represented by those American Depositary Shares until that payment is made, and may withhold any dividends or other distributions or the proceeds thereof, or may sell for the account of the Owner any part or all of the Deposited Securities represented by those American Depositary Shares, and may apply those dividends or other distributions or the net proceeds of any sale of that kind in payment of that tax or other governmental charge but, even after a sale of that kind, the Owner shall remain liable for any deficiency. The Depositary shall distribute any net proceeds of a sale made under Section 3.2 of the Deposit Agreement that are not used to pay taxes or governmental charges to the Owners entitled to them in accordance with Section 4.1 of the Deposit Agreement. If the number of Shares represented by each American Depositary Share decreases as a result of a sale of Deposited Securities under Section 3.2 of the Deposit Agreement, the Depositary may call for surrender of the American Depositary Shares to be exchanged on a mandatory basis for a lesser number of American Depositary Shares and may sell American Depositary Shares to the extent necessary to avoid distributing fractions of American Depositary Shares in that exchange and distribute the net proceeds of that sale to the Owners entitled to them.

5. WARRANTIES ON DEPOSIT OF SHARES.

Every person depositing Shares under the Deposit Agreement shall be deemed thereby to represent and warrant that those Shares and each certificate therefor, if applicable, are validly issued, fully paid and nonassessable and were not issued in violation of any preemptive or similar rights of the holders of outstanding securities of the Company and that the person making that deposit is duly authorized so to do. Every depositing person shall also be deemed to represent that the Shares, at the time of deposit, are not Restricted Securities. All representations and warranties deemed made under Section 3.3 of the Deposit Agreement shall survive the deposit of Shares and delivery of American Depositary Shares.

6. FILING PROOFS, CERTIFICATES, AND OTHER INFORMATION.

Any person presenting Shares for deposit or any Owner or Holder may be required from time to time to file with the Depositary or the Custodian such proof of citizenship or residence, exchange control approval, or such information relating to the registration on the books of the Company or the Foreign Registrar, if applicable, to execute such certificates and to make such representations and warranties, as the Depositary may deem necessary or proper. The Depositary may withhold the delivery or registration of transfer of any American Depositary Shares, the distribution of any dividend or other distribution or of the proceeds thereof or the delivery of any Deposited Securities until that proof or other information is filed or those certificates are executed or those representations and warranties are made. As conditions of accepting Shares for deposit, the Depositary may require (i) any certification required by the Depositary or the Custodian in accordance with the provisions of the Deposit Agreement, (ii) a written order directing the Depositary to deliver to, or upon the written order of, the person or persons stated in that order, the number of American Depositary Shares representing those Deposited Shares, (iii) evidence satisfactory to the Depositary that those Shares have been re-registered in the books of the Company or the Foreign Registrar in the name of the Depositary, a Custodian or a nominee of the Depositary or a Custodian, (iv) evidence satisfactory to the Depositary that any necessary approval has been granted by any governmental body in each applicable jurisdiction and (v) an agreement or assignment, or other instrument satisfactory to the Depositary, that provides for the prompt transfer to the Custodian of any dividend, or right to subscribe for additional Shares or to receive other property, that any person in whose name those Shares are or have been recorded may thereafter receive upon or in respect of those Shares, or, in lieu thereof, such agreement of indemnity or other agreement as shall be satisfactory to the Depositary.

7. CHARGES OF DEPOSITARY.

The following charges shall be incurred by any party depositing or withdrawing Shares or by any party surrendering American Depositary Shares or to whom American Depositary Shares are issued (including, without limitation, issuance pursuant to a stock dividend or stock split declared by the Company or an exchange of stock regarding the American Depositary Shares or Deposited Securities or a delivery of American Depositary Shares pursuant to Section 4.3 of the Deposit Agreement), or by Owners, as applicable: (1) taxes and other governmental charges, (2) such registration fees as may from time to time be in effect for the registration of

transfers of Shares generally on the Share register of the Company or Foreign Registrar and applicable to transfers of Shares to or from the name of the Depositary or its nominee or the Custodian or its nominee on the making of deposits or withdrawals hereunder, (3) such cable (including SWIFT) and facsimile transmission fees and expenses as are expressly provided in the Deposit Agreement, (4) such expenses as are incurred by the Depositary in the conversion of foreign currency pursuant to Section 4.5 of the Deposit Agreement, (5) a fee of \$5.00 or less per 100 American Depositary Shares (or portion thereof) for the delivery of American Depositary Shares pursuant to Section 2.3, 4.3 or 4.4 of the Deposit Agreement and the surrender of American Depositary Shares pursuant to Section 2.5 or 6.2 of the Deposit Agreement, (6) a fee of \$.05 or less per American Depositary Share (or portion thereof) for any cash distribution made pursuant to the Deposit Agreement, including, but not limited to Sections 4.1 through 4.4 and 4.8 of the Deposit Agreement, (7) a fee for the distribution of securities pursuant to Section 4.2 of the Deposit Agreement or of rights pursuant to Section 4.4 of that Agreement (where the Depositary will not exercise or sell those rights on behalf of Owners), such fee being in an amount equal to the fee for the execution and delivery of American Depositary Shares referred to above which would have been charged as a result of the deposit of such securities under the Deposit Agreement (for purposes of this item 7 treating all such securities as if they were Shares) but which securities are instead distributed by the Depositary to Owners, (8) in addition to any fee charged under item 6, a fee of \$.05 or less per American Depositary Share (or portion thereof) per annum for depositary services, which will be payable as provided in item 9 below, and (9) any other charges payable by the Depositary or the Custodian, any of the Depositary's or Custodian's agents or the agents of the Depositary's or Custodian's agents, in connection with the servicing of Shares or other Deposited Securities (which charges shall be assessed against Owners as of the date or dates set by the Depositary in accordance with Section 4.6 of the Deposit Agreement and shall be payable at the sole discretion of the Depositary by billing those Owners for those charges or by deducting those charges from one or more cash dividends or other cash distributions).

The Depositary may collect any of its fees by deduction from any cash distribution payable, or by selling a portion of any securities to be distributed, to Owners that are obligated to pay those fees.

The Depositary, subject to Article 8 hereof, may own and deal in any class of securities of the Company and its affiliates and in American Depositary Shares.

From time to time, the Depositary may make payments to the Company to reimburse the Company for costs and expenses generally arising out of establishment and maintenance of the American Depositary Shares program, waive fees and expenses for services provided by the Depositary or share revenue from the fees collected from Owners or Holders. In performing its duties under the Deposit Agreement, the Depositary may use brokers, dealers, foreign currency dealers or other service providers that are owned by or affiliated with the Depositary and that may earn or share fees, spreads or commissions.

8. PRE-RELEASE OF AMERICAN DEPOSITARY SHARES.

Notwithstanding Section 2.3 of the Deposit Agreement, the Depositary may deliver American Depositary Shares prior to the receipt of Shares pursuant to Section 2.2 of the Deposit Agreement (a "Pre-Release"). The Depositary may, pursuant to Section 2.5 of the Deposit Agreement, deliver Shares upon the surrender of American Depositary Shares that have been Pre-Released, whether or not that surrender is prior to the termination of that Pre-Release or the Depositary knows that those American Depositary Shares have been Pre-Released. The Depositary may receive American Depositary Shares in lieu of Shares in satisfaction of a Pre-Release. Each Pre-Release must be (a) preceded or accompanied by a written representation from the person to whom American Depositary Shares or Shares are to be delivered, that such person, or its customer, owns the Shares or American Depositary Shares to be remitted, as the case may be, (b) at all times fully collateralized with cash or such other collateral as the Depositary deems appropriate, (c) terminable by the Depositary on not more than five (5) business days' notice, and (d) subject to all indemnities and credit regulations that the Depositary deems appropriate. The number of American Depositary Shares outstanding at any time as a result of Pre-Release will not normally exceed thirty percent (30%) of all American Depositary Shares outstanding; provided, however, that the Depositary reserves the right to change or disregard that limit from time to time as it reasonably deems appropriate. The Depositary may retain for its own account any compensation received by it in connection with Pre-Release.

9. TITLE TO AMERICAN DEPOSITARY SHARES.

It is a condition of the American Depositary Shares, and every successive Owner and Holder of American Depositary Shares, by accepting or holding the same, consents and agrees that American Depositary Shares evidenced by a Receipt, when the Receipt is properly endorsed or accompanied by proper instruments of transfer, shall be transferable as certificated registered securities under the laws of the State of New York, and that American Depositary Shares not evidenced by Receipts shall be transferable as uncertificated registered securities under the laws of the State of New York, and that American Depositary Shares not evidenced by Receipts shall be transferable as uncertificated registered securities under the laws of the State of New York. The Depositary, notwithstanding any notice to the contrary, may treat the Owner of American Depositary Shares as the absolute owner thereof for the purpose of determining the person entitled to distribution of dividends or other distributions or to any notice provided for in the Deposit Agreement and for all other purposes, and neither the Depositary nor the Company shall have any obligation or be subject to any liability under the Deposit Agreement to any Holder of American Depositary Shares, but only to the Owner.

10. VALIDITY OF RECEIPT.

This Receipt shall not be entitled to any benefits under the Deposit Agreement or be valid or obligatory for any purpose, unless this Receipt shall have been (i) executed by the Depositary by the manual signature of a duly authorized officer of the Depositary or (ii) executed by the facsimile signature of a duly authorized officer of the Depositary and countersigned by the manual signature of a duly authorized signatory of the Depositary or the Registrar or a co-registrar.

11. REPORTS; INSPECTION OF TRANSFER BOOKS.

The Company is subject to the periodic reporting requirements of the Securities Exchange Act of 1934 and, accordingly, files certain reports with the Securities and Exchange Commission. Those reports will be available for inspection and copying through the Commission's EDGAR system or at public reference facilities maintained by the Commission in Washington, D.C.

The Depositary will make available for inspection by Owners at its Office any reports, notices and other communications, including any proxy soliciting material, received from the Company which are both (a) received by the Depositary as the holder of the Deposited Securities and (b) made generally available to the holders of those Deposited Securities by the Company. The Company shall furnish reports and communications, including any proxy soliciting material to which Section 4.9 of the Deposit Agreement applies, to the Depositary in English, to the extent such materials are required to be translated into English pursuant to any regulations of the Commission.

The Depositary will keep books for the registration of American Depositary Shares and transfers of American Depositary Shares, which shall be open for inspection by the Owners at the Depositary's Office during regular business hours, <u>provided</u> that such inspection shall not be for the purpose of communicating with Owners in the interest of a business or object other than the business of the Company or a matter related to the Deposit Agreement or the American Depositary Shares.

12. DIVIDENDS AND DISTRIBUTIONS.

Whenever the Depositary receives any cash dividend or other cash distribution on Deposited Securities, the Depositary will, if at the time of receipt thereof any amounts received in a foreign currency can in the judgment of the Depositary be converted on a reasonable basis into Dollars transferable to the United States, and subject to the Deposit Agreement, convert that dividend or other cash distribution into Dollars, as promptly as practicable, and distribute the amount thus received (net of the fees and expenses of the Depositary as provided in Article 7 hereof and Section 5.9 of the Deposit Agreement) to the Owners entitled thereto; provided, however,

that if the Custodian or the Depositary is required to withhold and does withhold from that cash dividend or other cash distribution an amount on account of taxes or other governmental charges, the amount distributed to the Owners of the American Depositary Shares representing those Deposited Securities shall be reduced accordingly. If a cash distribution would represent a return of all or substantially all the value of the Deposited Securities underlying American Depositary Shares, the Depositary may require surrender of those American Depositary Shares (whether or not it is also requiring surrender of American Depositary Shares) as a condition of making that cash distribution. A distribution of that kind shall be a Termination Option Event.

Subject to the provisions of Section 4.11 and 5.9 of the Deposit Agreement, whenever the Depositary receives any distribution other than a distribution described in Section 4.1, 4.3 or 4.4 of the Deposit Agreement on Deposited Securities (but not in exchange for or in conversion or in lieu of Deposited Securities), the Depositary will, as promptly as practicable, cause the securities or property received by it to be distributed to the Owners entitled thereto, after deduction or upon payment of any fees and expenses of the Depositary and any taxes or other governmental charges, in any manner that the Depositary deems equitable and practicable for accomplishing that distribution (which may be a distribution of depositary shares representing the securities received); provided, however, that if in the reasonable opinion of the Depositary such distribution cannot be made proportionately among the Owners of Receipts entitled thereto, or if for any other reason the Depositary deems such distribution not to be lawful and feasible, the Depositary may adopt such other method as it may deem equitable and practicable for the purpose of effecting such distribution, including, but not limited to, the public or private sale of the securities or property thus received, or any part thereof, and distribution of the net proceeds of any such sale (net of the fees and expenses of the Depositary as provided in Article 7 hereof and Section 5.9 of the Deposit Agreement) to the Owners entitled thereto all in the manner and subject to the conditions set forth in Section 4.1 of the Deposit Agreement. The Depositary may withhold any distribution of securities under Section 4.2 of the Deposit Agreement if it has not received satisfactory assurances from the Company that the distribution does not require registration under the Securities Act of 1933. The Depositary may sell, by public or private sale, an amount of securities or other property it would otherwise distribute under this Article that is sufficient to pay its fees and expenses in respect of that distribution. If a distribution under Section 4.2 of the Deposit Agreement would represent a return of all of substantially all the value of the Deposited Securities underlying American Depositary Shares, the Depositary may require surrender of those American Depositary Shares and may require payment of or deduct the fee for surrender of American Depositary Shares (whether or not it is also requiring surrender of American Depositary Shares) as a condition of making that distribution. A distribution of that kind shall be a Termination Option Event.

Whenever the Depositary receives any distribution consisting of a dividend in, or free distribution of, Shares, the Depositary may deliver to the Owners entitled thereto, an aggregate number of American Depositary Shares representing the amount of Shares received as that dividend or free distribution, subject to the terms and conditions of the Deposit Agreement with respect to the deposit of Shares and issuance of American Depositary Shares, including the withholding of any tax or other governmental charge as provided in Section 4.11 of the Deposit Agreement and the payment of the fees and expenses of the Depositary as provided in Article 7 hereof and Section 5.9 of the Deposit Agreement (and the Depositary may sell, by public or private sale, an amount of Shares received (or American Depositary Shares representing those Shares) sufficient to pay its fees and expenses in respect of that distribution). In lieu of delivering fractional American Depositary Shares, the Depositary may sell the amount of Shares represented by the aggregate of those fractions (or American Depositary Shares representing those Shares or, if such sale is not possible with respect to any portion of such Shares which is less than a full Share, or a full Unit, by sale of such portion to the Company in accordance with the applicable provisions of Japanese law and the articles of association, or similar documents of the Company) and distribute the net proceeds, all in the manner and subject to the conditions described in Section 4.10f the Deposit Agreement. No delivery to Owners pursuant to Section 4.3 of the Deposit Agreement shall be unreasonably delayed by any action of the Depositary or the Custodian. If and to the extent that additional American Depositary Shares are not delivered and Shares or American Depositary Shares are not sold, each American Depositary Share shall thenceforth also represent the additional Shares distributed on the Deposited Securities represented thereby.

If the Company declares a distribution in which holders of Deposited Securities have a right to elect whether to receive cash, Shares or other securities or a combination of those things, or a right to elect to have a distribution sold on their behalf, the Depositary may, after consultation with the Company, make that right of election available for exercise by Owners any manner the Depositary considers to be lawful and practical. As a condition of making a distribution election right available to Owners, the Depositary may require satisfactory assurances from the Company that doing so does not require registration of any securities under the Securities Act of 1933.

If the Depositary determines that any distribution received or to be made by the Depositary (including Shares and rights to subscribe therefor) is subject to any tax or other governmental charge that the Depositary is obligated to withhold, the Depositary may sell, by public or private sale, all or a portion of the distributed property (including Shares and rights to subscribe therefor) in the amounts and manner the Depositary deems necessary and practicable to pay any those taxes or charges, and the Depositary shall distribute the net proceeds of that sale, after deduction of those taxes or charges, to the Owners entitled thereto in proportion to the number of American Depositary Shares held by them respectively.

Each Owner and Holder agrees to indemnify the Company, the Depositary, the Custodian and their respective directors, employees, agents and affiliates for, and hold each of them harmless against, any claim by any governmental authority with respect to taxes, additions to tax, penalties or interest arising out of any refund of taxes, reduced withholding at source or other tax benefit received by it. Services for Owners and Holders that may permit them to obtain reduced rates of tax withholding at source or reclaim excess tax withheld, and the fees and costs associated with using services of that kind, are not provided under, and are outside the scope of, the Deposit Agreement.

13. RIGHTS.

(a) If rights are granted to the Depositary in respect of deposited Shares to purchase additional Shares or other securities, the Company and the Depositary shall endeavor to consult as to the actions, if any, the Depositary should take in connection with that grant of rights. The Depositary may, to the extent deemed by it to be lawful and practical (i) if requested in writing by the Company, grant to all or certain Owners rights to instruct the Depositary to purchase the securities to which the rights relate and deliver those securities or American Depositary Shares representing those securities to Owners, (ii) if requested in writing by the Company, deliver the rights to or to the order of certain Owners, or (iii) sell the rights to the extent practicable and distribute the net proceeds of that sale to Owners entitled to those proceeds. To the extent rights are not exercised, delivered or disposed of under (i), (ii) or (iii) above, the Depositary shall permit the rights to lapse unexercised.

(b) If the Depositary will act under (a)(i) above, the Company and the Depositary will enter into a separate agreement setting forth the conditions and procedures applicable to the particular offering. Upon instruction from an applicable Owner in the form the Depositary specified and upon payment by that Owner to the Depositary of an amount equal to the purchase price of the securities to be received upon the exercise of the rights, the Depositary shall, on behalf of that Owner, exercise the rights and purchase the securities. The purchased securities shall be delivered to, or as instructed by, the Depositary Shares representing those Shares to that Owner or (ii) deliver or cause the purchased Shares or other securities to be delivered to or to the order of that Owner. The Depositary will not act under (a)(i) above unless the offer and sale of the securities to which the rights relate are registered under the Securities Act of 1933 or the Depositary has received an opinion of United States counsel that is satisfactory to it to the effect that those securities may be sold and delivered to the applicable Owners without registration under the Securities Act of 1933.

(c) If the Depositary will act under (a)(ii) above, the Company and the Depositary will enter into a separate agreement setting forth the conditions and procedures applicable to the particular offering. Upon (i) the request of an applicable Owner to deliver the rights allocable to the American Depositary Shares of that Owner to an account specified by that Owner to which the rights can be delivered and (ii) receipt of such documents as the Company and the Depositary agreed to require to comply with applicable law, the Depositary will deliver those rights as requested by that Owner.

(d) If the Depositary will act under (a)(iii) above, the Depositary will use reasonable efforts to sell the rights in proportion to the number of American Depositary Shares held by the applicable Owners and pay the net proceeds to the Owners otherwise entitled to the rights that were sold, upon an averaged or other practical basis without regard to any distinctions among such Owners because of exchange restrictions or the date of delivery of any American Depositary Shares or otherwise.

(e) Payment or deduction of the fees of the Depositary as provided in Section 5.9 of the Deposit Agreement and payment or deduction of the expenses of the Depositary and any applicable taxes or other governmental charges shall be conditions of any delivery of securities or payment of cash proceeds under Section 4.4 of that Agreement.

(f) The Depositary shall not be responsible for any failure to determine that it may be lawful or feasible to make rights available to or exercise rights on behalf of Owners in general or any Owner in particular, or to sell rights.

14. CONVERSION OF FOREIGN CURRENCY.

Whenever the Depositary or the Custodian receives foreign currency, by way of dividends or other distributions or the net proceeds from the sale of securities, property or rights, and if at the time of the receipt thereof the foreign currency so received can in the judgment of the Depositary be converted on a reasonable basis into Dollars and the resulting Dollars transferred to the United States, the Depositary shall, as promptly as practicable, convert or cause to be converted by sale or in any other manner that it may determine that foreign currency into Dollars, and those Dollars shall be distributed to the Owners entitled thereto. A cash distribution may be made upon an averaged or other practicable basis without regard to any distinctions among Owners based on exchange restrictions, the date of delivery of any American Depositary Shares or otherwise and shall be net of any expenses of conversion into Dollars incurred by the Depositary as provided in Section 5.9 of the Deposit Agreement.

If a conversion of foreign currency or the repatriation or distribution of Dollars can be effected only with the approval or license of any government or agency thereof, the Depositary may, but will not be required to, file an application for that approval or license.

If the Depositary determines that in its judgment any foreign currency received by the Depositary or the Custodian is not convertible on a reasonable basis into Dollars transferable to the United States, or if any approval or license of any government or agency thereof that is required for such conversion is not filed or sought by the Depositary or is not obtained within a reasonable period as determined by the Depositary, the Depositary may distribute the foreign currency received by the Depositary to, or in its discretion may hold such foreign currency uninvested and without liability for interest thereon for the respective accounts of, the Owners entitled to receive the same.

If any conversion of foreign currency, in whole or in part, cannot be effected for distribution to some of the Owners entitled thereto, the Depositary may in its discretion make that conversion and distribution in Dollars to the extent practicable and permissible to the Owners entitled thereto and may distribute the balance of the foreign currency received by the Depositary to, or hold that balance uninvested and without liability for interest thereon for the account of, the Owners entitled thereto.

The Depositary may convert currency itself or through any of its affiliates and, in those cases, acts as principal for its own account and not as agent, advisor, broker or fiduciary on behalf of any other person and earns revenue, including, without limitation, transaction spreads, that it will retain for its own account. The revenue is based on, among other things, the difference between the exchange rate assigned to the currency conversion made under the Deposit Agreement and the rate that the Depositary or its affiliate receives when buying or selling foreign currency for its own account. The Depositary makes no representation that the exchange rate used or obtained in any currency conversion under the Deposit Agreement will be the most favorable rate that could be obtained at the time or that the method by which that rate will be determined will be the most

favorable to Owners, subject to the Depositary's obligations under Section 5.3 of that Agreement. The methodology used to determine exchange rates used in currency conversions is available upon request.

15. RECORD DATES.

Whenever a cash dividend, cash distribution or any other distribution is made on Deposited Securities or rights to purchase Shares or other securities are issued with respect to Deposited Securities (which rights will be delivered to or exercised or sold on behalf of Owners in accordance with Section 4.4 of the Deposit Agreement) or the Depositary receives notice that a distribution or issuance of that kind will be made, or whenever the Depositary receives notice that a meeting of holders of Shares will be held in respect of which the Company has requested the Depositary to send a notice under Section 4.7 of the Deposit Agreement, or whenever the Depositary will assess a fee or charge against the Owners, or whenever the Depositary causes a change in the number of Shares that are represented by each American Depositary Share, or whenever the Depositary otherwise finds it necessary or convenient, the Depositary shall fix a record date, which shall be the same as, or as near as practicable to, any corresponding record date set by the Company with respect to Shares, (a) for the determination of the Owners (i) who shall be entitled to receive the benefit of that dividend or other distribution or those rights, (ii) who shall be entitled to give instructions for the exercise of voting rights at that meeting, (iii) who shall be responsible for that fee or charge or (iv) for any other purpose for which the record date was set, or (b) on or after which each American Depositary Share will represent the changed number of Shares. Subject to the provisions of Sections 4.1 through 4.5 of the Deposit Agreement and to the other terms and conditions of the Deposit Agreement, the Owners on a record date fixed by the Depositary shall be entitled to receive the amount distributable by the Depositary with respect to that dividend or other distribution or those rights or the net proceeds of sale thereof in proportion to the number of American Depositary Shares held by them respectively, to give voting instructions or to act in respect of the other matter for which that record date was fixed, or be responsible for that fee or charge, as the case may be.

16. VOTING OF DEPOSITED SHARES.

(a) Upon receipt of notice of any meeting of holders of Shares at which holders of Shares will be entitled to vote, if requested in writing by the Company, the Depositary shall, as soon as practicable thereafter, Disseminate to the Owners a notice, the form of which shall be in the sole discretion of the Depositary, that shall contain (i) the information contained in the notice of meeting received by the Depositary, (ii) a statement that the Owners as of the close of business on a specified record date will be entitled, subject to any applicable provision of Japanese law and of the articles of association or similar documents of the Company, to instruct the Depositary as to the exercise of the voting rights pertaining to the amount of Shares represented by their respective American Depositary Shares, (iii) a statement as to the manner in which those instructions may be given or deemed given in accordance with the last sentence of paragraph (b) below if no instruction is received, to the Depositary to give a discretionary proxy to a person designated by the Company, and (iv) the last date on which the Depositary will accept instructions (the "Instruction Cutoff Date").

(b) Upon the written request of an Owner of American Depositary Shares, as of the date of the request or, if a record date was specified by the Depositary, as of that record date, received on or before any Instruction Cutoff Date established by the Depositary, the Depositary may, and if the Depositary sent a notice under the preceding paragraph shall, endeavor, in so far as practicable, to vote or cause to be voted the amount of deposited Shares represented by those American Depositary Shares in accordance with the instructions set forth in that request. So long as under the articles of association or other similar documents of the Company and Japanese law votes may only be cast in respect of one or more whole Units of Shares, (i) the same instructions received from Owners shall be aggregated and the Depositary shall, subject to applicable law and market practice, endeavor to vote or cause to be voted the number of whole Units in respect of which such instructions as so aggregated have been received, in accordance with such instructions, and (ii) such Owners acknowledge and agree that, if the Depositary has received the same instructions any portion of which, after aggregation of all such instructions, constitutes instructions with respect to less than a whole Unit of Shares, the Depositary will be unable to vote or cause to be voted the Shares to which such portion of the instructions applies. The Depositary shall not vote or attempt to exercise the right to vote that attaches to the deposited Shares other than in accordance with

instructions given by Owners and received by the Depositary or as provided in the following sentence. If (i) the Company instructed the Depositary to Disseminate a notice under paragraph (a) above and complied with paragraph (d) below and (ii) no instructions are received by the Depositary from an Owner with respect to a matter and an amount of American Depositary Shares of that Owner on or before the Instruction Cutoff Date, the Depositary shall deem that Owner to have instructed the Depositary to give a discretionary proxy to a person designated by the Company with respect to that matter and the amount of deposited Shares represented by that amount of American Depositary Shares and the Depositary shall give a discretionary proxy to a person designated by the Company to vote that amount of deposited Shares as to that matter, except that no instruction of that kind shall be deemed given and no discretionary proxy shall be given with respect to any matter as to which the Company informs the Depositary (and the Company agrees to provide such information as promptly as practicable in writing, if applicable) that (x) the Company does not wish a proxy given, (y) substantial opposition exists or (z) the matter materially and adversely affects the rights of holders of Shares.

(c) There can be no assurance that Owners generally or any Owner in particular will receive the notice described in paragraph (a) above in time to enable Owners to give instructions to the Depositary prior to the Instruction Cutoff Date.

(d) If the Company will request the Depositary to Disseminate a notice under paragraph (a) above, the Company shall give the Depositary notice of the meeting, details concerning the matters to be voted upon and copies of materials to be made available to holders of Shares in connection with the meeting as far in advance of the meeting date as practicable.

17. TENDER AND EXCHANGE OFFERS; REDEMPTION, REPLACEMENT OR CANCELLATION OF DEPOSITED SECURITIES.

(a) The Depositary shall not tender any Deposited Securities in response to any voluntary cash tender offer, exchange offer or similar offer made to holders of Deposited Securities (a "<u>Voluntary Offer</u>"), except when instructed in writing to do so by an Owner surrendering American Depositary Shares and subject to any conditions or procedures the Depositary may require.

(b) If the Depositary receives a written notice that Deposited Securities have been redeemed for cash or otherwise purchased for cash in a transaction that is mandatory and binding on the Depositary as a holder of those Deposited Securities (a "Redemption" (including all forms and tenses of that term)), the Depositary, at the expense of the Company, shall (i) if required, surrender Deposited Securities that have been redeemed to the issuer of those securities or its agent on the redemption date, (ii) Disseminate a notice to Owners (A) notifying them of that Redemption, (B) calling for surrender of a corresponding number of American Depositary Shares and (C) notifying them that the called American Depositary Shares have been converted into a right only to receive the money received by the Depositary upon that Redemption and those net proceeds shall be the Deposited Securities to which Owners of those converted American Depositary Shares shall be entitled upon surrenders of those American Depositary Shares in accordance with Section 2.5 or 6.2 of the Deposit Agreement and (iii) distribute the money received upon that Redemption to the Owners entitled to it upon surrender by them of called American Depositary Shares in accordance with Section 2.5 of that Agreement (and, for the avoidance of doubt, Owners shall not be entitled to receive that money under Section 4.1 of that Agreement). If the Redemption affects less than all the Deposited Securities, the Depositary shall call for surrender a corresponding portion of the outstanding American Depositary Shares and only those American Depositary Shares will automatically be converted into a right to receive the net proceeds of the Redemption. The Depositary shall allocate the American Depositary Shares converted under the preceding sentence among the Owners pro-rata to their respective holdings of American Depositary Shares immediately prior to the Redemption, except that the allocations may be adjusted so that no fraction of a converted American Depositary Share is allocated to any Owner. A Redemption of all or substantially all of the Deposited Securities shall be a Termination Option Event.

(c) If the Depositary is notified of or there occurs any change in nominal value or any subdivision, combination or any other reclassification of the Deposited Securities or any recapitalization, reorganization, sale of assets substantially as an entirety, merger or consolidation affecting the issuer of the Deposited Securities or to

which it is a party that is mandatory and binding on the Depositary as a holder of Deposited Securities and, as a result, securities or other property have been or will be delivered in exchange, conversion, replacement or in lieu of, Deposited Securities (a "<u>Replacement</u>"), the Depositary shall, if required, surrender the old Deposited Securities affected by that Replacement of Shares and hold, as new Deposited Securities under the Depositary may elect to sell those new Deposited Securities if in the reasonable opinion of the Depositary it is not lawful or not practical for it to hold those new Deposited Securities under the Deposited Securities may not be distributed to Owners without registration under the Securities Act of 1933 or for any other reason, at public or private sale, at such places and on such terms as it deems proper and proceed as if those new Deposited Securities had been Redeemed under paragraph (b) above, <u>provided</u> that the Depositary shall provide the Company with prior notice as promptly as practicable if the Depositary becomes aware that a Termination Option Event may take place. A Replacement shall be a <u>Termination Option Event</u>, provided that the Depositary becomes aware that a Termination Option Event may take place.

(d) In the case of a Replacement where the new Deposited Securities will continue to be held under the Deposit Agreement, the Depositary may call for the surrender of outstanding Receipts to be exchanged for new Receipts specifically describing the new Deposited Securities and the number of those new Deposited Securities represented by each American Depositary Share. If the number of Shares represented by each American Depositary Share decreases as a result of a Replacement, the Depositary may call for surrender of the American Depositary Shares to be exchanged on a mandatory basis for a lesser number of American Depositary Shares and may sell American Depositary Shares to the extent necessary to avoid distributing fractions of American Depositary Shares in that exchange and distribute the net proceeds of that sale to the Owners entitled to them.

(e) If there are no Deposited Securities with respect to American Depositary Shares, including if the Deposited Securities are cancelled, or the Deposited Securities with respect to American Depositary Shares become apparently worthless, the Depositary may call for surrender of those American Depositary Shares or may cancel those American Depositary Shares, upon notice to Owners, and a Termination Option Event occurs.

18. LIABILITY OF THE COMPANY AND DEPOSITARY.

Neither the Depositary nor the Company nor any of their respective directors, employees, agents or affiliates shall incur any liability to any Owner or Holder:

(i) if by reason of (A) any provision of any present or future law or regulation or other act of the government of the United States, any State of the United States or any other state or jurisdiction, or of any governmental or regulatory authority or stock exchange; (B) (in the case of the Depositary only) any provision, present or future, of the articles of association or similar document of the Company, or by reason of any provision of any securities issued or distributed by the Company, or any offering or distribution thereof; or (C) any event or circumstance, whether natural or caused by a person or persons, that is beyond the ability of the Depositary or the Company, as the case may be, to prevent or counteract by reasonable care or effort (including, but not limited to earthquakes, floods, severe storms, fires, explosions, war, terrorism, civil unrest, labor disputes or criminal acts; interruptions or malfunctions of utility services, Internet or other communications lines or systems; unauthorized access to or attacks on computer systems or websites; or other failures or malfunctions of computer hardware or software or other systems or equipment), the Depositary or the Company is, directly or indirectly, prevented from, forbidden to or delayed in, or could be subject to any civil or criminal penalty on account of doing or performing and therefore does not do or perform, any act or thing that, by the terms of the Deposit Agreement or the Deposited Securities, it is provided shall be done or performed;

(ii) for any exercise of, or failure to exercise, any discretion provided for in the Deposit Agreement (including any determination by the Depositary to take, or not take, any action that the Deposit Agreement provides the Depositary may take);

(iii) for the inability of any Owner or Holder to benefit from any distribution, offering, right or other benefit that is made available to holders of Deposited Securities but is not, under the terms of the Deposit Agreement, made available to Owners or Holders; or

(iv) for any special, consequential or punitive damages for any breach of the terms of the Deposit Agreement.

Where, by the terms of a distribution to which Section 4.1, 4.2 or 4.3 of the Deposit Agreement applies, or an offering to which Section 4.4 of that Agreement applies, or for any other reason, that distribution or offering may not be made available to Owners, and the Depositary may not dispose of that distribution or offering on behalf of Owners and make the net proceeds available to Owners, then the Depositary shall not make that distribution or offering available to Owners, and shall allow any rights, if applicable, to lapse.

Neither the Company nor the Depositary assumes any obligation or shall be subject to any liability under the Deposit Agreement to Owners or Holders, except that they agree to perform their obligations specifically set forth in the Deposit Agreement without negligence or bad faith. The Depositary shall not be subject to any liability with respect to the validity or worth of the Deposited Securities. Neither the Depositary nor the Company shall be under any obligation to appear in, prosecute or defend any action, suit, or other proceeding in respect of any Deposited Securities or in respect of the American Depositary Shares, on behalf of any Owner or Holder or other person. Neither the Depositary nor the Company shall be liable for any action or non-action by it in reliance upon the advice of or information from legal counsel, accountants, any person presenting Shares for deposit, any Owner or Holder, or any other person believed by it in good faith to be competent to give such advice or information. Each of the Depositary and the Company may rely, and shall be protected in relying upon, any written notice, request, direction or other document believed by it to be genuine and to have been signed or presented by the proper party or parties. The Depositary shall not be liable for any acts or omissions made by a successor depositary whether in connection with a previous act or omission of the Depositary or in connection with a matter arising wholly after the removal or resignation of the Depositary, provided that in connection with the issue out of which such potential liability arises, the Depositary performed its obligations without negligence or bad faith while it acted as Depositary. The Depositary shall not be liable for the acts or omissions of any securities depository, clearing agency or settlement system in connection with or arising out of book-entry settlement of American Depositary Shares or Deposited Securities or otherwise. In the absence of bad faith on its part, the Depositary shall not be responsible for any failure to carry out any instructions to vote any of the Deposited Securities or for the manner in which any such vote is cast or the effect of any such vote. The Depositary shall have no duty to make any determination or provide any information as to the tax status of the Company or any liability for any tax consequences that may be incurred by Owners or Holders as a result of owning or holding American Depositary Shares. No disclaimer of liability under the Securities Act of 1933 is intended by any provision of the Deposit Agreement.

19. RESIGNATION AND REMOVAL OF THE DEPOSITARY; APPOINTMENT OF SUCCESSOR CUSTODIAN.

The Depositary may at any time resign as Depositary under the Deposit Agreement by written notice of its election so to do delivered to the Company, to become effective upon the appointment of a successor depositary and its acceptance of such appointment as provided in the Deposit Agreement. The Depositary may at any time be removed by the Company by 90 days' prior written notice of that removal, to become effective upon the later of (i) the 90th day after delivery of the notice to the Depositary and (ii) the appointment of a successor depositary and its acceptance of its appointment as provided in the Deposit Agreement. The Depositary in its discretion may at any time appoint a substitute or additional custodian or custodians.

20. AMENDMENT.

The form of the Receipts and any provisions of the Deposit Agreement may at any time and from time to time be amended by agreement between the Company and the Depositary without the consent of Owners or Holders in any respect which they may deem necessary or desirable. Any amendment that would impose or

increase any fees or charges (other than taxes and other governmental charges, registration fees, cable, telex or facsimile transmission costs, delivery costs or other such expenses), or that would otherwise prejudice any substantial existing right of Owners, shall, however, not become effective as to outstanding American Depositary Shares until the expiration of 30 days after notice of that amendment has been Disseminated to the Owners of outstanding American Depositary Shares. Every Owner and Holder, at the time any amendment so becomes effective, shall be deemed, by continuing to hold American Depositary Shares or any interest therein, to consent and agree to that amendment and to be bound by the Deposit Agreement as amended thereby. Upon the effectiveness of an amendment to the form of Receipt, including a change in the number of Shares represented by each American Depositary Share, the Depositary may call for surrender of Receipts to be replaced with new Receipts in the amended form or call for surrender of American Depositary Shares to effect that change of ratio. In no event shall any amendment impair the right of the Owner to surrender to comply with mandatory provisions of applicable law.

21. TERMINATION OF DEPOSIT AGREEMENT.

(a) The Company may initiate termination of the Deposit Agreement by notice to the Depositary. The Depositary may initiate termination of the Deposit Agreement if (i) at any time 60 days shall have expired after the Depositary delivered to the Company a written resignation notice and a successor depositary has not been appointed and accepted its appointment as provided in Section 5.4 of that Agreement, (ii) an Insolvency Event or Delisting Event occurs with respect to the Company or (iii) a Termination Option Event has occurred. If termination of the Depositary Shares then outstanding setting a date for termination (the "Termination Date"), which shall be at least 90 days after the date of that notice, and the Deposit Agreement shall terminate on that Termination Date.

(b) After the Termination Date, the Company shall be discharged from all obligations under the Deposit Agreement except for its obligations to the Depositary under Sections 5.8 and 5.9 of that Agreement.

(c) At any time after the Termination Date, the Depositary may sell the Deposited Securities then held under the Deposit Agreement (or, if such sale is not possible with respect to any portion of such Shares which is less than a full Share, or a full Unit, by sale of such portion to the Company in accordance with the applicable provisions of Japanese law and the articles of association, or similar documents of the Company) and may thereafter hold uninvested the net proceeds of any such sale, together with any other cash then held by it hereunder, unsegregated and without liability for interest, for the pro rata benefit of the Owners of American Depositary Shares that remain outstanding, and those Owners will be general creditors of the Depositary with respect to those net proceeds and that other cash. After making that sale, the Depositary shall be discharged from all obligations under the Deposit Agreement, except (i) to account for the net proceeds and other cash (after deducting, in each case, the fee of the Depositary for the surrender of American Depositary Shares, any expenses for the account of the Owner of such American Depositary Shares in accordance with the terms and conditions of the Deposit Agreement and any applicable taxes or governmental charges) and (ii) for its obligations under Section 5.8 of that Agreement and (iii) to act as provided in paragraph (d) below.

(d) After the Termination Date, the Depositary shall continue to receive dividends and other distributions pertaining to Deposited Securities (that have not been sold), may sell rights and other property as provided in the Deposit Agreement and shall deliver Deposited Securities (or sale proceeds) upon surrender of American Depositary Shares (after payment or upon deduction, in each case, of the fee of the Depositary for the surrender of American Depositary Shares, any expenses for the account of the Owner of those American Depositary Shares in accordance with the terms and conditions of the Deposit Agreement and any applicable taxes or governmental charges). After the Termination Date, the Depositary shall not accept deposits of Shares or deliver American Depositary Shares. After the Termination Date, (i) the Deposited Securities (that have not been sold) if in its judgment the requested withdrawal would interfere with its efforts to sell the Deposited Securities, (ii) the Depositary will not be required to deliver cash proceeds of the sale of Deposited Securities until all Deposited

Securities have been sold and (iii) the Depositary may discontinue the registration of transfers of American Depositary Shares and suspend the distribution of dividends and other distributions on Deposited Securities to the Owners and need not give any further notices or perform any further acts under the Deposit Agreement except as provided in Section 6.2 of that Agreement.

22. DTC DIRECT REGISTRATION SYSTEM AND PROFILE MODIFICATION SYSTEM.

(a) Notwithstanding the provisions of Section 2.4 of the Deposit Agreement, the parties acknowledge that DTC's Direct Registration System ("<u>DRS</u>") and Profile Modification System ("<u>Profile</u>") apply to the American Depositary Shares upon acceptance thereof to DRS by DTC. DRS is the system administered by DTC that facilitates interchange between registered holding of uncertificated securities and holding of security entitlements in those securities through DTC and a DTC participant. Profile is a required feature of DRS that allows a DTC participant, claiming to act on behalf of an Owner of American Depositary Shares, to direct the Depositary to register a transfer of those American Depositary Shares to DTC or its nominee and to deliver those American Depositary Shares to the DTC account of that DTC participant without receipt by the Depositary of prior authorization from the Owner to register that transfer.

(b) In connection with DRS/Profile, the parties acknowledge that the Depositary will not determine whether the DTC participant that is claiming to be acting on behalf of an Owner in requesting registration of transfer and delivery described in paragraph (a) above has the actual authority to act on behalf of that Owner (notwithstanding any requirements under the Uniform Commercial Code). For the avoidance of doubt, the provisions of Sections 5.3 and 5.8 of the Deposit Agreement apply to the matters arising from the use of the DRS/Profile. The parties agree that the Depositary's reliance on and compliance with instructions received by the Depositary through the DRS/Profile system and otherwise in accordance with the Deposit Agreement, shall not constitute negligence or bad faith on the part of the Depositary.

23. APPOINTMENT OF AGENT FOR SERVICE OF PROCESS; SUBMISSION TO JURISDICTION; JURY TRIAL WAIVER; WAIVER OF IMMUNITIES.

The Company has (i) appointed Mizuho Bank, Ltd., New York Branch, located in the State of New York with offices at 1251 Avenue of the Americas, New York, NY 10020, as the Company's authorized agent upon which process may be served in any suit or proceeding arising out of or relating to the Shares or Deposited Securities, the American Depositary Shares, the Receipts or this Agreement, (ii) consented and submitted to the jurisdiction of any state or federal court in the State of New York in which any such suit or proceeding may be instituted, and (iii) agreed that service of process upon said authorized agent shall be deemed in every respect effective service of process upon the Company in any such suit or proceeding.

EACH PARTY TO THE DEPOSIT AGREEMENT (INCLUDING, FOR AVOIDANCE OF DOUBT, EACH OWNER AND HOLDER) THEREBY IRREVOCABLY WAIVES, TO THE FULLEST EXTENT PERMITTED BY APPLICABLE LAW, ANY RIGHT IT MAY HAVE TO A TRIAL BY JURY IN ANY SUIT, ACTION OR PROCEEDING AGAINST THE COMPANY AND/OR THE DEPOSITARY DIRECTLY OR INDIRECTLY ARISING OUT OF OR RELATING TO THE SHARES OR OTHER DEPOSITED SECURITIES, THE AMERICAN DEPOSITARY SHARES OR THE RECEIPTS, THE DEPOSIT AGREEMENT OR ANY TRANSACTION CONTEMPLATED HEREIN OR THEREIN, OR THE BREACH HEREOF OR THEREOF, INCLUDING WITHOUT LIMITATION ANY QUESTION REGARDING EXISTENCE, VALIDITY OR TERMINATION (WHETHER BASED ON CONTRACT, TORT OR ANY OTHER THEORY).

To the extent that the Company or any of its properties, assets or revenues may have or hereafter become entitled to, or have attributed to it, any right of immunity, on the grounds of sovereignty or otherwise, from any legal action, suit or proceeding, from the giving of any relief in any respect thereof, from setoff or counterclaim, from the jurisdiction of any court, from service of process, from attachment upon or prior to judgment, from attachment in aid of execution or judgment, or other legal process or proceeding for the giving of any relief or for the enforcement of any judgment, in any jurisdiction in which proceedings may at any time be commenced, with respect to its obligations, liabilities or any other matter under or arising out of or in connection with the Shares or Deposited Securities, the American Depositary Shares, the Receipts or the Deposit Agreement, the Company, to the fullest extent permitted by law, hereby irrevocably and unconditionally waives, and agrees not to plead or claim, any such immunity and consents to such relief and enforcement.

24. DISCLOSURE OF INTERESTS.

When required in order to comply with applicable laws and regulations or the articles of association or similar document of the Company, the Company may from time to time request each Owner and Holder to provide to the Depositary information relating to: (a) the capacity in which it holds American Depositary Shares, (b) the identity of any Holders or other persons or entities then or previously interested in those American Depositary Shares and the nature of those interests and (c) any other matter where disclosure of such matter is required for that compliance. Each Owner and Holder agrees to provide all information known to it in response to a request made pursuant to Section 3.4 of the Deposit Agreement. Each Holder consents to the disclosure by the Owner or other Holder through which it holds American Depositary Shares, directly or indirectly, of all information responsive to a request made pursuant to that Section relating to that Holder that is known to that Owner or other Holder.

DESCRIPTION OF OUR AMERICAN DEPOSITARY SHARES

The Bank of New York Mellon, as depositary, will execute and deliver the American Depositary Receipts, or ADRs. Each ADR is a certificate evidencing a specific number of American Depositary Shares, or ADSs. Each ADS will represent one-fifth (1/5) of a share of our common stock (or a right to receive one-fifth (1/5) of a share) deposited with Mizuho Bank, Ltd. located in Tokyo as custodian for the depositary. Each ADS will also represent any other securities, cash or other property which may be held by the depositary. The depositary's office (the "Office") at which the ADRs will be administered is located at 101 Barclay Street, New York, New York 10286. The Bank of New York Mellon's principal executive office is located at 225 Liberty Street, New York, New York, New York 10286.

You may hold ADSs either directly (by having an ADR registered in your name) or indirectly through your broker or other financial institution. If you hold ADSs directly, you are an ADS holder. This description assumes you hold your ADSs directly. If you hold the ADSs indirectly, you must rely on the procedures of your broker or other financial institution to assert the rights of ADS holders described in this section. You should consult with your broker or financial institution to find out what those procedures are.

As an ADS holder, we will not treat you as one of our shareholders and you will not have shareholder rights. Japanese law governs shareholder rights. The depositary will be the holder of the shares underlying your ADSs. As a holder of ADSs, you will have ADS holder rights. A deposit agreement among us, the depositary and you, as an ADS holder, and the beneficial owners of ADSs sets out ADS holder rights as well as the rights and obligations of the depositary. New York law governs the deposit agreement and the ADSs.

The following is a summary of the material provisions of the deposit agreement as of the date of this annual report. For more complete information, you should read the entire deposit agreement and the form of ADR. The forms of the deposit agreement and the ADR are attached to this annual report as Exhibits 2.2 and 2.1, respectively. Copies of the deposit agreement are also available for inspection by ADS holders at the Office of the depositary. Capitalized terms shall have the meaning stated herein or the meaning stated in the deposit agreement.

Dividends and Other Distributions

How will you receive dividends and other distributions on the shares?

The depositary has agreed to pay to you the cash dividends or other distributions it or the custodian receives on shares or other deposited securities, after deducting its fees and expenses. You will receive these distributions in proportion to the number of shares your ADSs represent.

• *Cash.* The depositary will convert any cash dividend or other cash distribution we pay on the shares into U.S. dollars, if it can do so on a reasonable basis and can transfer the U.S. dollars to the United States. If that is not possible or if any government approval is needed and cannot be obtained, the deposit agreement allows the depositary to distribute the foreign currency only to those ADS holders to whom it is possible to do so. It will hold the foreign currency it cannot convert for the account of the ADS holders who have not been paid. It will not invest the foreign currency and it will not be liable for any interest.

Before making a distribution, any withholding taxes that must be paid will be deducted. See "Item 10.E. Taxation—Japanese Taxation" in this annual report. It will distribute only whole U.S. dollars and cents and will round fractional cents to the nearest whole cent. If the exchange rates fluctuate during a time when the depositary cannot convert the foreign currency, you may lose some or all of the value of the distribution.

• *Shares.* The depositary may distribute additional ADSs representing any shares we distribute as a dividend or free distribution. The depositary will only distribute whole ADSs. In lieu of distributing

fractional ADSs, it may sell shares representing the aggregate of such fractional ADSs by public or private sale (or, if such sale is not possible with respect to any portion of shares that is less than one unit, by sale to us) and distribute the net proceeds in the same way as it does with cash. If the depositary does not distribute additional ADSs, the outstanding ADSs will also represent the new shares. The depositary may sell, by public or private sale, an amount of the shares received (or American Depositary Shares representing those shares) and withhold any tax or governmental charge or the fees and expenses of the depositary in respect of that distribution.

- *Rights to purchase additional shares.* If we offer holders of our securities any rights to subscribe for additional shares or any other rights, the depositary may (i) exercise those rights at the instruction of ADS holders on their behalf, (ii) distribute those rights to ADS holders or (iii) sell those rights and distribute the net proceeds to ADS holders, in each case after deduction or upon payment of its fees and expenses. To the extent the depositary does not do any of those things, it will allow the rights to lapse. In that case, you will receive no value for them. The depositary will exercise or distribute rights only if we ask it to and provide satisfactory assurances to the depositary that it is legal to do so. If the depositary will exercise rights, it will purchase the securities to which the rights relate and distribute those securities or, in the case of shares, new ADSs representing the new shares, to subscribing ADS holders, but only if ADS holders have paid the exercise price to the depositary. U.S. securities laws may restrict the ability of the depositary to distribute rights or ADSs or other securities issued on exercise of rights to all or certain ADS holders, and the securities distributed may be subject to restrictions on transfer.
- *Other Distributions.* The depositary will send to you anything else we distribute on deposited securities by any means it thinks is legal, fair and practical. If it cannot make the distribution in that way, the depositary has a choice. It may decide to sell what we distributed and distribute the net proceeds, in the same way as it does with cash. However, the depositary is not required to distribute any securities (other than ADSs) to you unless it receives satisfactory evidence from us that it is legal to make that distribution.

The depositary is not responsible if it decides that it is unlawful or impractical to make a distribution available to any ADS holders. We have no obligation to register ADSs, shares, rights or other securities under the Securities Act. We also have no obligation to take any other action to permit the distribution of ADSs, shares, rights or anything else to ADS holders. This means that you may not receive the distributions we make on our shares or any value for them if it is illegal or impractical for us to make them available to you.

Deposit, Withdrawal and Cancellation

How are ADSs issued?

The depositary will deliver ADSs if you or your broker deposit shares or evidence of rights to receive shares with the custodian. Upon payment of its fees and expenses and of any taxes or charges, such as stamp taxes or stock transfer taxes or fees, the depositary will register the appropriate number of ADSs in the names you request and will deliver the ADSs to or upon the order of the person or persons that made the deposit.

How do ADS holders cancel an ADS and obtain shares?

You may turn in your ADSs for the purpose of withdrawal at the depositary's Office. Upon payment of its fees and expenses and of any taxes or charges, such as stamp taxes or stock transfer taxes or fees, the depositary will deliver the shares represented by the ADSs and any other deposited securities underlying the ADSs to you or a person you designate at the office of the custodian. Or, at your request, risk and expense, the depositary will deliver the deposited securities at its Office, or other requested locations. The depositary may charge you a fee and its expenses for instructing the custodian regarding delivery of deposited securities.

Upon surrender of ADSs for the purpose of withdrawal by an ADS holder to the depositary, as a result of, and to the extent required by, the operation of applicable provisions of the Companies Act of Japan or any other

Japanese law, the depositary will effect the delivery to such ADS holder of only that portion of shares (and any other deposited securities relating to such shares) comprising a unit or an integral multiple thereof (the "deliverable portion"). For the purpose of the foregoing sentence, the deliverable portion shall be determined on the basis of the aggregate number of shares represented by the entire amount of the ADSs surrendered by the same ADS holder at the same time. The depositary will promptly advise such ADS holder as to the amount of shares and other deposited securities, if any, constituting a non-deliverable portion and shall deliver to such ADS holder of the additional amount of ADSs which such ADS holder would be required to surrender in order for the depositary to effect delivery of all the shares and other deposited securities represented by the ADSs of such ADR holder.

Voting Rights

How do you vote?

You may instruct the depositary to vote the shares underlying your ADSs, but only if we ask the depositary to ask for your instructions. Otherwise, you won't be able to exercise your right to vote unless you withdraw the shares. However, you may not know about the meeting enough in advance to withdraw the shares in time to exercise your right to vote.

If we ask for your instructions, the depositary will notify you of the upcoming vote and arrange to deliver our voting materials to you. The materials will (1) describe the matters to be voted on and (2) explain how you may instruct the depositary to vote the shares represented by your ADSs as you direct. For instructions to be valid, the depositary must receive them on or before the date specified in the voting materials. The depositary will try, as far as practical, subject to the laws of Japan and our articles of incorporation, to vote or to have its agents vote the deposited shares as you instruct. The depositary will only vote or attempt to vote as you instruct.

If no voting instructions are received by the depositary from you on or before the date established by the depositary for submission of such instructions, the depositary shall deem you to have instructed the depositary to give a discretionary proxy to a person designated by us to vote the number of deposited securities represented by your ADSs. However, no such instruction shall be deemed given and no such discretionary proxy shall be given with respect to any matter as to which we inform the depositary that (x) we do not wish such proxy given, (y) substantial opposition exists or (z) such matter materially and adversely affects the rights of holders of our shares of common stock.

So long as under our articles of incorporation and Japanese law votes may only be cast in respect of one or more whole units of shares, (i) the same instructions received from ADS holders shall be aggregated and the depositary shall endeavor subject to applicable law and market practice to vote or cause to be voted the number of whole units in respect of which such instructions as so aggregated have been received, in accordance with such instruction, and (ii) such ADS holders acknowledge and agree in the deposit agreement that, if the depositary has received the same instructions any portion of which, after aggregation of all such instructions, constitutes instructions with respect to less than a whole unit of shares, the depositary will be unable to vote or cause to be voted the shares to which such portion of the instructions applies.

We cannot assure you that you will receive the voting materials in time to ensure that you can instruct the depositary to vote your shares. In addition, the depositary and its agents are not responsible for failing to carry out voting instructions or for the manner of carrying out voting instructions, provided that such nonaction or action is in good faith. This means that you may not be able to exercise your right to vote and there may be nothing you can do if your shares are not voted as you requested.

If we request the depositary to act, we agree to give the depositary notice of any such meeting and details concerning the matters to be voted upon as far in advance of the meeting date as practicable.

Record Dates

Whenever (i) a cash dividend, cash distribution or any other distribution is made on deposited securities or rights to purchase shares or other securities are issued with respect to deposited securities or the depositary receives notice that a distribution or issuance of that kind will be made, (ii) the depositary receives notice that a meeting of holders of our shares will be held in respect of which we have requested the depositary to send a notice, (iii) the depositary will assess a fee or charge against ADS holders, (iv) the depositary causes a change in the number of shares that are represented by each ADS, or (v) the depositary otherwise finds it necessary or convenient, in each case, the depositary will fix a corresponding record date for ADS holders, which shall be the same as, or as near as practicable to, any corresponding record date set by us with respect to our shares.

Payment of Taxes

You will be responsible for any taxes or other governmental charges payable on your ADSs or on the deposited securities represented by any of your ADSs. The depositary may refuse to register any transfer of your ADSs or allow you to withdraw the deposited securities represented by your ADSs until such taxes or other charges are paid. It may apply payments owed to you or sell deposited securities represented by your ADSs to pay any taxes owed and you will remain liable for any deficiency. If the depositary sells deposited securities, it will, if appropriate, reduce the number of ADSs to reflect the sale and pay to you any proceeds, or send to you any property, remaining after it has paid the taxes.

Tender and Exchange Offers; Redemption, Replacement or Cancellation of Deposited Securities

The depositary will not tender deposited securities in any voluntary tender or exchange offer unless instructed to do so by an ADS holder surrendering ADSs and subject to any conditions or procedures the depositary may establish.

If deposited securities are redeemed for cash in a transaction that is mandatory and binding on the depositary as a holder of deposited securities, the depositary will call for surrender of a corresponding number of ADSs on a pro rata basis and distribute the net redemption money to the holders of called ADSs upon surrender of those ADSs.

If there is any change in the deposited securities such as a sub-division, combination or other reclassification, or any merger, consolidation, recapitalization or reorganization affecting the issuer of deposited securities in which the depositary receives new securities in exchange for or in lieu of the old deposited securities, the depositary will hold those replacement securities as deposited securities under the deposit agreement. However, if the depositary decides it would not be lawful and to hold the replacement securities because those securities could not be distributed to ADS holders or for any other reason, the depositary may instead sell the replacement securities and distribute the net proceeds upon surrender of the ADSs.

If there is a replacement of the deposited securities and the depositary will continue to hold the replacement securities, the depositary may distribute new ADSs representing the new deposited securities or ask you to surrender your outstanding ADRs in exchange for new ADRs identifying the new deposited securities.

If there are no deposited securities underlying ADSs, including if the deposited securities are cancelled, or if the deposited securities underlying ADSs have become apparently worthless, the depositary may call for surrender or of those ADSs or cancel those ADSs upon notice to the ADS holders.

Amendment and Termination

How may the deposit agreement be amended?

We may agree with the depositary to amend the deposit agreement and the form of the ADRs without your consent if we and the depositary deem it necessary and desirable. If an amendment adds or increases fees or charges, except for taxes and other governmental charges or expenses of the depositary for registration fees,

cable, telex or facsimile costs, delivery charges or similar items, or prejudices a substantial right of ADS holders, it will not become effective for outstanding ADSs until 30 days after the depositary notifies ADS holders of the amendment. Upon an amendment which changes the number of shares represented by each ADS, the depositary may call for the surrender and/or exchange of ADRs to effect the change. At the time an amendment becomes effective, you are considered, by continuing to hold your ADSs, to agree to the amendment and to be bound by the ADRs and the deposit agreement as amended.

How may the deposit agreement be terminated?

The depositary will initiate termination of the deposit agreement if we instruct it to do so. The depositary may initiate termination of the deposit agreement if:

- 60 days have passed since the depositary told us it wants to resign but a successor depositary has not been appointed and accepted its appointment;
- we delist our shares from an exchange on which they were listed and does not list the shares on another exchange;
- we enter insolvency proceedings or admit in writing our inability to pay our debts generally as they become due in the ordinary course of business;
- all or substantially all the value of the deposited securities has been distributed either in cash or in the form of securities;
- there are no deposited securities underlying the ADSs or the underlying deposited securities have become apparently worthless; or
- there has been a replacement of deposited securities.

If the deposit agreement will terminate, the depositary will notify ADS holders at least 90 days before the termination date. At any time after the termination date, the depositary may sell the deposited securities. After that, the depositary will hold the money it received on the sale, as well as any other cash it is holding under the deposit agreement, unsegregated and without liability for interest, for the pro rata benefit of the ADS holders that have not surrendered their ADSs. Normally, the depositary will sell as soon as practicable after the termination date.

After the termination date and before the depositary sells, ADS holders can still surrender their ADSs and receive delivery of deposited securities, except that the depositary may refuse to accept a surrender for the purpose of withdrawing deposited securities if it would interfere with the selling process. The depositary may refuse to accept a surrender for the purpose of withdrawing sale proceeds until all the deposited securities have been sold. The depositary will continue to collect distributions on deposited securities, but, after the termination date, the depositary is not required to register any transfer of ADSs or distribute any dividends or other distributions on deposited securities to the ADSs holder (until they surrender their ADSs) or give any notices or perform any other duties under the deposit agreement except as described in this paragraph.

Limitations on Obligations and Liability

Limits on our Obligations and the Obligations of the Depositary; Limits on Liability to Holders of ADSs

The deposit agreement expressly limits our obligations and the obligations of the depositary. It also limits our liability and the liability of the depositary. We and the depositary:

- are only obligated to take the actions specifically set forth in the deposit agreement without negligence or bad faith;
- are not liable if either of us is prevented or delayed by law or circumstances beyond our control from performing our obligations under the deposit agreement;
- are not liable if either of us exercises discretion permitted under the deposit agreement;

- are not liable for the inability of any holder of ADSs to benefit from any distribution on deposited securities that is not made available to holders of ADSs under the terms of the deposit agreement, or for any special, consequential or punitive damages for any breach of the terms of the deposit agreement;
- are not liable for any action or non-action by either of us in reliance upon the advice of or information from legal counsel, accountants, any person presenting shares for deposit, any ADS owner or any other person believed to be competent to give such advice or information;
- have no obligation to become involved in a lawsuit or other proceeding related to the ADSs or the deposit agreement on your behalf or on behalf of any other party; and
- may rely upon any documents we believe or it believes in good faith to be genuine and to have been signed or presented by the proper person.

In the deposit agreement, we and the depositary agree to indemnify each other under certain circumstances.

Requirements for Depositary Actions

Before the depositary will deliver or register a transfer of ADSs, make a distribution on ADSs, or permit withdrawal of shares, the depositary may require:

- payment of stock transfer or other taxes or other governmental charges and transfer or registration fees charged by third parties for the transfer of any shares or other deposited securities;
- satisfactory proof of the identity and genuineness of any signature or other information it deems necessary; and
- compliance with regulations it may establish, from time to time, consistent with the deposit agreement, including presentation of transfer documents.

The depositary may refuse to deliver ADSs or register transfers of ADSs generally when the transfer books of the depositary or our transfer books are closed or at any time if the depositary or we think it advisable to do so.

Your Right to Receive the Shares Underlying your ADSs

You have the right to cancel your ADSs and withdraw the underlying shares at any time except:

- When temporary delays arise because: (i) the depositary has closed its transfer books or we have closed our transfer books; (ii) the transfer of shares is blocked to permit voting at a shareholders' meeting; or (iii) we are paying a dividend on our shares.
- When you or other ADS holders seeking to withdraw shares owe money to pay fees, taxes and similar charges.
- When it is necessary to prohibit withdrawals in order to comply with any laws or governmental regulations that apply to ADSs or to the withdrawal of shares or other deposited securities.

This right of withdrawal may not be limited by any other provision of the deposit agreement.

Pre-release of ADSs

The deposit agreement permits the depositary to deliver ADSs before the receipt of the underlying shares. This is called a pre-release of the ADSs. The depositary may also deliver shares upon the surrender of pre-released ADSs (even if the ADSs are surrendered before the pre-release transaction has been closed out). A pre-release is closed out as soon as the underlying shares are delivered to the depositary. The depositary may receive ADSs instead of shares to close out a pre-release. Each pre-release will be:

- preceded or accompanied by a written representation from the person to whom ADSs are to be delivered that such person, or its customer, owns the shares or ADSs to be remitted, as the case may be,
- at all times fully collateralized with cash or such other collateral that the depositary considers appropriate,
- · terminable by the depositary on not more than five business days' notice, and
- subject to all indemnities and credit regulations that the depositary deems appropriate. In addition, the depositary will limit the number of ADSs that may be outstanding at any time as a result of pre-release, although the depositary may disregard the limit from time to time, if it reasonably thinks it is appropriate to do so.

Direct Registration System

In the deposit agreement, all parties to the deposit agreement acknowledge that the Direct Registration System, also referred to as DRS, and Profile Modification System, also referred to as Profile, will apply to the ADSs. DRS is a system administered by DTC that facilitates interchange between registered holding of uncertificated ADSs and holding of security entitlements in ADSs through DTC and a DTC participant. Profile is feature of DRS that allows a DTC participant, claiming to act on behalf of a registered holder of uncertificated ADSs, to direct the depositary to register a transfer of those ADSs to DTC or its nominee and to deliver those ADSs to the DTC account of that DTC participant without receipt by the depositary of prior authorization from the ADS holder to register that transfer.

In connection with and in accordance with the arrangements and procedures relating to DRS/Profile, the parties to the deposit agreement understand that the depositary will not determine whether the DTC participant that is claiming to be acting on behalf of an ADS holder in requesting registration of transfer and delivery as described in the paragraph above has the actual authority to act on behalf of the ADS holder (notwithstanding any requirements under the Uniform Commercial Code). In the deposit agreement, the parties agree that the depositary's reliance on and compliance with instructions received by the depositary through the DRS/Profile system and in accordance with the deposit agreement will not constitute negligence or bad faith on the part of the Depositary.

Notices and Reports

The depositary will make available for ADS holders inspection at its Office any notices, reports and communications, including any proxy solicitation material, that it receives from us, if those notices, reports and communications are both (a) received by the depositary as the holder of the deposited securities and (b) made generally available by us to the holders of the deposited securities. If we ask it to, the depositary will also send you copies of those reports it receives from us.

In addition, we are subject to the periodic reporting requirements of the Securities Exchange Act of 1934 and, accordingly, file certain reports with the Securities and Exchange Commission. Such reports will be available for inspection and copying at the public reference facilities maintained by the Commission located at 100 F Street, N.E. Washington, D.C. 20549.

Inspection of Transfer Books

The depositary will keep books for the registration of ADSs, which will be open for your inspection at the Depositary's Office during regular business hours. However, such inspection shall not be for the purpose of

communicating with other owners of ADSs in the interest of a business or object other than our business or other than a matter related to the deposit agreement or the ADSs.

Disclosure of Interests

When required in order to comply with applicable laws and regulations or our articles of incorporation, we may from time to time request each ADS holder to provide to the depositary, and each ADS holder agrees to provide and consents to the disclosure of, information relating to:

- the capacity in which it holds ADSs;
- the identity of any holders or other persons or entities then or previously interested in those ADSs and the nature of those interests; and
- any other matter where disclosure of such matter is required for that compliance.

Exhibit 11

Code of Ethics for Financial Professionals

Effective: January 20, 2006 Revised: April 1, 2021

(Objective)

Article 1 This *Code of Ethics for Financial Professionals* (hereinafter referred to as the "Code") sets forth the code with which the financial professionals of the Mizuho Financial Group, Inc. (hereinafter referred to as "the Company") must comply.

(Definition)

Article 2 For the purposes of this Code, "financial professionals" refers to the Company's Director(s), executive officer(s) as defined in the Companies Act, executive officer(s) as defined in our internal regulations, and employees involved in finance, accounting, and disclosure.

(Conflicts of Interest)

Article 3 The financial professionals must always act honestly and ethically, including in cases in which their personal interests and professional interests conflict with each other either substantially or formally.

(Disclosure)

Article 4 The financial professionals must submit, report, disclose and carry out all other external announcements of the financial reports, etc. of the Company in a complete, fair, accurate, and timely manner, as well as in a manner easy to understand.

(Compliance with Laws and Regulations, etc.)

Article 5 The financial professionals must comply with all laws, regulations, rules and accounting principles that apply to the execution of their duties.

(Prohibited Acts)

Article 6 The financial professionals must not take actions to deceive, extort, conciliate, or mislead auditing corporations involved in audits of the financial statements of the Company with the objective of causing misunderstanding regarding said financial statements.

(Reporting)

Article 7 In the case that a violation of this Code has occurred or is suspected to have occurred, the financial professionals must make a report immediately, in accordance with the Compliance Manual and other relevant regulations of the Company.

(Liability)

Article 8 The financial professionals must always act in accordance with this Code.

⁽²⁾ In the case that a financial professional has violated this Code, they will not only be subject to disciplinary action under the regulations of the Company but may also bear civil or criminal liability under the related laws and regulations.

(Amendment and Cancellation)

Article 9 Amendment or cancellation of this Code shall be carried out with the approval of the Board of Directors.

CERTIFICATIONS PURSUANT TO SECTION 302 OF THE SARBANES-OXLEY ACT OF 2002

I, Tatsufumi Sakai, certify that:

- 1. I have reviewed this annual report on Form 20-F of Mizuho Financial Group, Inc. (the "company");
- 2. Based on my knowledge, this report does not contain any untrue statement of a material fact or omit to state a material fact necessary to make the statements made, in light of the circumstances under which such statements were made, not misleading with respect to the period covered by this report;
- 3. Based on my knowledge, the financial statements, and other financial information included in this report, fairly present in all material respects the financial condition, results of operations and cash flows of the company as of, and for, the periods presented in this report;
- 4. The company's other certifying officer and I are responsible for establishing and maintaining disclosure controls and procedures (as defined in Exchange Act Rules 13a-15(e) and 15d-15(e)) and internal control over financial reporting (as defined in Exchange Act Rules 13a-15(f) and 15d-15(f)) for the company and have:
 - (a) Designed such disclosure controls and procedures, or caused such disclosure controls and procedures to be designed under our supervision, to ensure that material information relating to the company, including its consolidated subsidiaries, is made known to us by others within those entities, particularly during the period in which this report is being prepared;
 - (b) Designed such internal control over financial reporting, or caused such internal control over financial reporting to be designed under our supervision, to provide reasonable assurance regarding the reliability of financial reporting and the preparation of financial statements for external purposes in accordance with generally accepted accounting principles;
 - (c) Evaluated the effectiveness of the company's disclosure controls and procedures and presented in this report our conclusions about the effectiveness of the disclosure controls and procedures, as of the end of the period covered by this report based on such evaluation; and
 - (d) Disclosed in this report any change in the company's internal control over financial reporting that occurred during the period covered by the annual report that has materially affected, or is reasonably likely to materially affect, the company's internal control over financial reporting; and
- 5. The company's other certifying officer and I have disclosed, based on our most recent evaluation of internal control over financial reporting, to the company's auditors and the audit committee of the company's board of directors (or persons performing the equivalent functions):
 - (a) All significant deficiencies and material weaknesses in the design or operation of internal control over financial reporting which are reasonably likely to adversely affect the company's ability to record, process, summarize and report financial information; and
 - (b) Any fraud, whether or not material, that involves management or other employees who have a significant role in the company's internal control over financial reporting.

Date: July 2, 2021

By: /s/ Tatsufumi Sakai

Name: Tatsufumi Sakai Title: Chief Executive Officer

CERTIFICATIONS PURSUANT TO SECTION 302 OF THE SARBANES-OXLEY ACT OF 2002

I, Makoto Umemiya, certify that:

- 1. I have reviewed this annual report on Form 20-F of Mizuho Financial Group, Inc. (the "company");
- 2. Based on my knowledge, this report does not contain any untrue statement of a material fact or omit to state a material fact necessary to make the statements made, in light of the circumstances under which such statements were made, not misleading with respect to the period covered by this report;
- 3. Based on my knowledge, the financial statements, and other financial information included in this report, fairly present in all material respects the financial condition, results of operations and cash flows of the company as of, and for, the periods presented in this report;
- 4. The company's other certifying officer and I are responsible for establishing and maintaining disclosure controls and procedures (as defined in Exchange Act Rules 13a-15(e) and 15d-15(e)) and internal control over financial reporting (as defined in Exchange Act Rules 13a-15(f) and 15d-15(f)) for the company and have:
 - (a) Designed such disclosure controls and procedures, or caused such disclosure controls and procedures to be designed under our supervision, to ensure that material information relating to the company, including its consolidated subsidiaries, is made known to us by others within those entities, particularly during the period in which this report is being prepared;
 - (b) Designed such internal control over financial reporting, or caused such internal control over financial reporting to be designed under our supervision, to provide reasonable assurance regarding the reliability of financial reporting and the preparation of financial statements for external purposes in accordance with generally accepted accounting principles;
 - (c) Evaluated the effectiveness of the company's disclosure controls and procedures and presented in this report our conclusions about the effectiveness of the disclosure controls and procedures, as of the end of the period covered by this report based on such evaluation; and
 - (d) Disclosed in this report any change in the company's internal control over financial reporting that occurred during the period covered by the annual report that has materially affected, or is reasonably likely to materially affect, the company's internal control over financial reporting; and
- 5. The company's other certifying officer and I have disclosed, based on our most recent evaluation of internal control over financial reporting, to the company's auditors and the audit committee of the company's board of directors (or persons performing the equivalent functions):
 - (a) All significant deficiencies and material weaknesses in the design or operation of internal control over financial reporting which are reasonably likely to adversely affect the company's ability to record, process, summarize and report financial information; and
 - (b) Any fraud, whether or not material, that involves management or other employees who have a significant role in the company's internal control over financial reporting.

Date: July 2, 2021

By: /s/ Makoto Umemiya

Name: Makoto Umemiya Title: Chief Financial Officer

CERTIFICATION PURSUANT TO SECTION 906 OF THE SARBANES-OXLEY ACT OF 2002

The certification set forth below is being submitted in connection with the annual report of Mizuho Financial Group, Inc. on Form 20-F for the year ended March 31, 2021 as filed with the U.S. Securities and Exchange Commission on the date hereof (the "Report") for the purpose of complying with Rule 13a-14(b) or Rule 15d-14(b) of the United States Securities Exchange Act of 1934 (the "Exchange Act") and Section 1350 of Chapter 63 of Title 18 of the United States Code.

Tatsufumi Sakai, Chief Executive Officer, and Makoto Umemiya, Chief Financial Officer of Mizuho Financial Group, Inc., each certifies that, to the best of his knowledge:

- 1. The Report fully complies with the requirements of Section 13(a) or 15(d) of the Exchange Act; and
- 2. The information contained in the Report fairly presents, in all material respects, the financial condition and results of operations of Mizuho Financial Group, Inc.

Date: July 2, 2021

By: /s/ Tatsufumi Sakai

Name: Tatsufumi Sakai Title: Chief Executive Officer

By: /s/ Makoto Umemiya

Name: Makoto Umemiya Title: Chief Financial Officer

Consent of Independent Registered Public Accounting Firm

We consent to the incorporation by reference in the Registration Statement (Form F-3 No. 333-233354) of Mizuho Financial Group, Inc. and in the related Prospectus of our reports dated July 2, 2021, with respect to the consolidated financial statements of Mizuho Financial Group, Inc., and the effectiveness of internal control over financial reporting of Mizuho Financial Group, Inc., included in this Annual Report (Form 20-F) for the year ended March 31, 2021.

/s/ Ernst & Young ShinNihon LLC

Tokyo, Japan July 2, 2021